COVID-19: vaccine summary

Vaccination data through Feb 6, 2021 as of Feb 7, 2021 at 12:05 AM

Data in this report are provisional and subject to change.

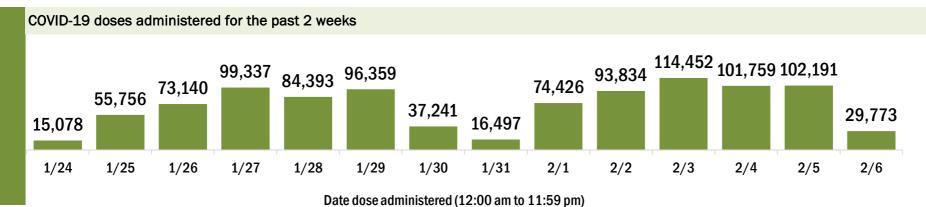
Data in this summary pertain to COVID-19 vaccines approved by the U.S. Food and Drug Administration and have been issued an Emergency Use Authorization. These data summarize the number of people who have received either their first dose or have completed the series for a COVID-19 vaccine. A person can only be counted in one category, first dose or series complete. After individuals receive their second dose, they are moved from the first dose column to the series completed column.

COVID-19 doses administered in Florida					
Doses administered	2,661,796				
Total number of doses of the COVID-19 vaccine that have been administered in					
Florida.					

Persons vaccinated for COVID-19 in Florida					
Total people vaccinated	1,993,966				
First dose	1,326,136				
Series completed	667,830				
First dose: received their first dose of the COVID-19 vaccine. Series complete: received all recommended doses of the COVID-19 vaccine to					

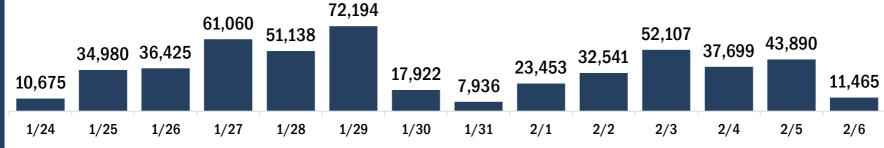
be considered fully immunized.

Demographic summary	First dose	Series	Total people	
	First dose	complete	vaccinated	
Age group	1,326,136	667,830	1,993,966	
16-24 years	13,451	12,836	26,287	
25-34 years	34,833	53,925	88,758	
35-44 years	43,686	65,792	109,478	
45-54 years	56,248	75,176	131,424	
55-64 years	90,576	85,462	176,038	
65-74 years	604,965	205,784	810,749	
75-84 years	351,382	117,533	468,915	
85+ years	130,995	51,322	182,317	
Race	1,326,136	667,830	1,993,966	
American Indian/Alaskan	4,517	2,014	6,531	
Black	65,684	33,891	99,575	
Other	150,334	128,634	278,968	
Unknown	262,293	73,655	335,948	
White	843,308	429,636	1,272,944	
Other race includes Asian, native H	lawaiian/Pacific Isla	nder, or other.		
Ethnicity	1,326,136	667,830	1,993,966	
Hispanic	93,291	68,907	162,198	
Non-Hispanic	599,160	346,628	945,788	
Unknown	633,685	252,295	885,980	
Gender	1,326,136	667,830	1,993,966	
Female	755,742	398,159	1,153,901	
Male	563,596	268,468	832,064	
Unknown	6,798	1,203	8,001	



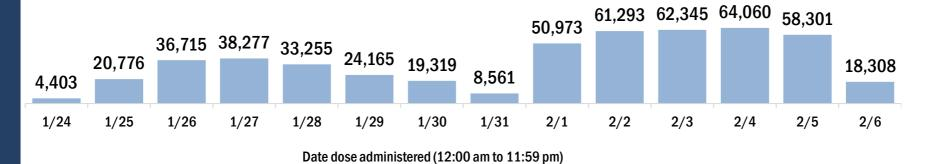
Persons vaccinated for COVID-19 for the past 2 weeks

Number of persons who received their first dose of the COVID-19 vaccine



Date dose administered (12:00 am to 11:59 pm)

Number of persons who received their second dose and completed the COVID-19 vaccine series



COVID-19: vaccine summary

Vaccination data through Feb 6, 2021 as of Feb 7, 2021 at 12:05 AM

Data in this report are provisional and subject to change.

Data in this summary pertain to COVID-19 vaccines approved by the U.S. Food and Drug Administration and have been issued an Emergency Use Authorization. These data summarize the number of people who have received either their first dose or have completed the series for a COVID-19 vaccine. A person can only be counted in one category, first dose or series complete. After individuals receive their second dose, they are moved from the first dose column to the series completed column.

outogory, mot dood or defice	Yesterday (Feb 6)			Cumulative		
		Series	Total people		Series	Total people
County of residence	First dose	complete	vaccinated	First dose	complete	vaccinated
Alachua	268	264	532	22,433	16,522	38,955
Baker	3	16	19	1,386	555	1,941
Bay	6	10	16	13,124	2,896	16,020
Bradford	12	181	193	1,364	706	2,070
Brevard	63	668	731	38,955	16,252	55,207
Broward	402	966	1,368	104,779	55,853	160,632
Calhoun	1	0	1	970	601	1,571
Charlotte	6	78	84	13,891	5,275	19,166
Citrus	2 738	15 141	17 879	11,742 10,562	4,941 6,118	16,683 16,680
Clay Collier	52	86	138	39,126	9,530	48,656
Columbia	19	8	27	3,526	1,795	5,321
Dade	1,193	2,255	3,448	103,067	92,417	195,484
Desoto	0	0	0	1,961	731	2,692
Dixie	4	0	4	812	195	1,007
Duval	716	2,355	3,071	52,046	35,420	87,466
Escambia	784	68	852	22,160	9,407	31,567
Flagler	29	7	36	10,051	3,154	13,205
Franklin	1	2	3	1,351	442	1,793
Gadsden	16	120	136	3,910	1,590	5,500
Gilchrist	6	0	6	1,038	532	1,570
Glades	0	6	6	383	390	773
Gulf	1	0	1	1,653	421	2,074
Hamilton	4	1	5	796	451	1,247
Hardee Hendry	2	1 31	33	1,046 1,289	421 988	1,467 2,277
Hernando	5	18	23	10,969	5,520	16,489
Highlands	2	1	3	5,891	1,341	7,232
Hillsborough	300	1,163	1,463	50,403	42,126	92,529
Holmes	0	0	0	1,124	681	1,805
Indian River	31	72	103	18,669	3,834	22,503
Jackson	0	3	3	3,764	1,772	5,536
Jefferson	2	13	15	1,417	583	2,000
Lafayette	1	0	1	662	163	825
Lake	68	18	86	26,204	15,908	42,112
Lee	158	1,382	1,540	53,182	22,521	75,703
Leon	715	1,023	1,738	20,850	12,475	33,325
Levy	14	5	19	2,628	810	3,438
Liberty	1 2	5 5	6	500 1 510	299	799
Madison Manatee	27	40	67	1,519 21,211	728 11,631	2,247 32,842
Marion	33	1,026	1,059	24,091	11,522	35,613
Martin	790	418	1,208	17,369	5,978	23,347
Monroe	18	152	170	4,452	3,288	7,740
Nassau	459	249	708	8,131	2,847	10,978
Okaloosa	12	10	22	12,950	4,493	17,443
Okeechobee	3	5	8	2,391	930	3,321
Orange	748	34	782	60,392	36,285	96,677
Osceola	102	630	732	14,312	7,165	21,477
Out-Of-State	121	296	417	49,338	11,369	60,707
Palm Beach	1,647	1,567	3,214	134,970	55,800	190,770
Pasco	47	215	262	26,042	13,089	39,131
Pinellas	96	1,154	1,250	61,576	30,520	92,096
Polk Putnam	611 18	303 34	914 52	32,364 3,640	9,726 1,320	42,090 4,960
Santa Rosa	214	82	296	13,334	5,943	19,277
Sarasota	19	19	38	35,508	14,850	50,358
Seminole	357	111	468	25,194	16,324	41,518
St. Johns	27	279	306	26,321	11,444	37,765
St. Lucie	324	251	575	19,073	10,095	29,168
Sumter	6	51	57	19,096	3,609	22,705
Suwannee	22	187	209	3,253	897	4,150
Taylor	0	8	8	1,801	503	2,304
Union	12	100	112	667	375	1,042
Unknown	14	4	18	1,176	495	1,671
Volusia	101	31	132	35,598	18,392	53,990
Wakulla	8	60	68	2,706	984	3,690
Washington	0	5	5	6,635	822	7,457
Washington	11.465	19 209	0	1,342	770	2,112
Total	11,465	18,308	29,773	1,326,136	667,830	1,993,966