COVID-19: summary of persons being monitored, persons tested, and

cases

Data through Aug 2, 2020 verified as of Aug 3, 2020 at 09:25 AM

Data in this report are provisional and subject to change.

Monitored persons: people the Florida Department of Health was notified of for possible monitoring because they are a contact of a case, traveled from China, or were identified by the Centers for Disease Control and Prevention (CDC) as a part of a airline/ship contact investigation

Total reports	148,453
Total persons of high, medium, or unknown risk	144,778
High/medium/unknown risk still being monitored	14,657

Persons tested: includes PCR and antigen test results received by the Department of Health from the state public health laboratory (BPHL), as well as commercial and hospital laboratories

Total tested	3,758,496
Positive	491,884
Negative	3,260,914
Inconclusive	5,698
Awaiting testing	3,228

Cases: people with positive PCR or antigen test result

Total cases	491,884
Florida residents	486,384
Non-Florida residents	5,500
Type of testing	
Florida residents	486,384
Positive by BPHL/CDC	16,195
Positive by commercial/hospital lab	470,189
Non-Florida residents	5,500
Positive by BPHL/CDC	205
Positive by commercial/hospital lab	5,295
Characteristics	
Florida residents hospitalized	27,366
Florida resident deaths	7,157
Change in deaths since previous report	+73
Non-Florida resident deaths	122

Hospitalized counts include anyone who was hospitalized at some point during their illness. It does not reflect the number of people currently hospitalized.

More information on deaths identified through death certificate data is available on the National Center for Health Statistics website at www.cdc.gov/nchs/nvss/vsrr/COVID19/index.htm.

Risk factors for Florida residents

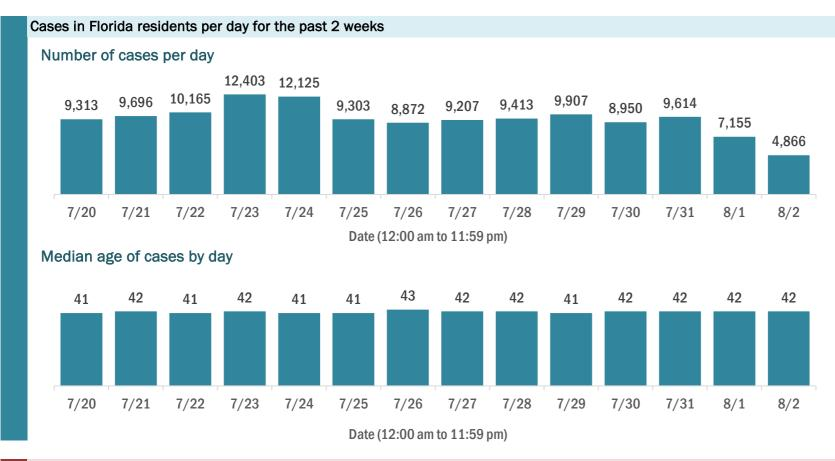
Traveled	3,737
Contact with a known case	133,732
Traveled and contact with a known case	3,756
Neither	345,159
No travel and no contact	48,896
Travel is unknown	241,830
Contact is unknown	87,082
Contact is pending	199,760

Travel can be unknown and contact can be unknown or pending for the same case, these numbers will sum to more than the "neither" total.

COVID-19: cases and laboratory testing over time

Data through Aug 2, 2020 verified as of Aug 3, 2020 at 09:25 AM

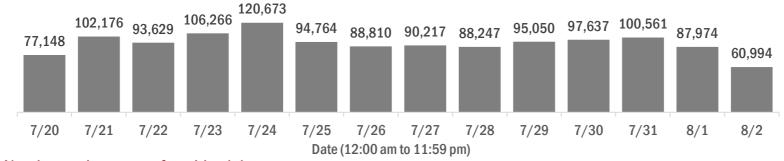
Data in this report are provisional and subject to change.



Laboratory testing for Florida residents and non-Florida residents over the past 2 weeks

Number of people tested per day

These counts include the number of people for whom the department received PCR or antigen laboratory results by day. People tested on multiple days will be included for each day a new result was received. A person is only counted once for each day they are tested, regardless of whether multiple specimens are tested or multiple results are received.



Number and percent of positive labs

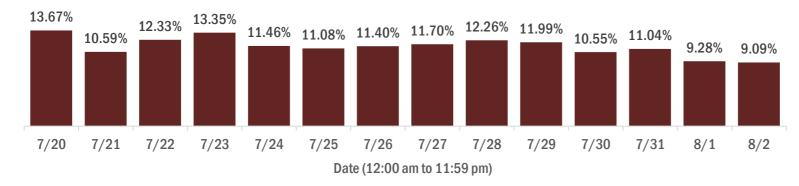
The percent of positive results ranged from 12.70% to 17.34% over the past 2 weeks and was 12.70% yesterday. These counts include the number of people for whom the department received PCR or antigen laboratory results by day. People tested on multiple days will be included for each day a new result was received. A person is only counted once for each day they are tested, regardless of whether multiple specimens are tested or multiple results are received. If a person has a positive specimen and a negative specimen in the same day, only the positive result is counted.

100% 80%	63,774	88,379	78,550	88,588	102,258	81,483	75,401	76,231	73,910	79,862	83,988	85,387	76,148	53,247	Number of negatives
60%	17.34%	13.50%	16.11%	16.64%	15.26%	14.01%	15.10%	15.50%	16.25%	15.98%	13.98%	15.09%	13.44%	12.70%	Percent positive
40% 20%	13,374	13,797	15,079	17,678	18,415	13,281	13,409	13,986	14,337	15,188	13,649	15,174	11,826	7,747	Number of
0%															positives

7/20 7/21 7/22 7/23 7/24 7/25 7/26 7/27 7/28 7/29 7/30 7/31 8/1 8/2 Date (12:00 am to 11:59 pm)

Percent positivity for new cases

The percent of positive results ranged from 9.09% to 13.67% over the past 2 weeks and was 9.09% yesterday. This percent is the number of people who test PCR- or antigen-positive for the first time divided by all the people tested that day, excluding people who have previously tested positive.



Data through Aug 2, 2020 verified as of Aug 3, 2020 at 09:25 AM

Data in this report are provisional and subject to change.

Age group	Cases		Hospitaliz	ations	Dea	aths
0-4 years	8,197	2%	165	1%	0	0%
5-14 years	18,933	4%	122	0%	3	0%
15-24 years	74,388	15%	685	3%	19	0%
25-34 years	94,660	19%	1,661	6%	52	1%
35-44 years	80,145	16%	2,467	9%	155	2%
45-54 years	77,766	16%	3,607	13%	313	4%
55-64 years	62,660	13%	4,840	18%	728	10%
65-74 years	36,132	7%	5,315	19%	1,464	20%
75-84 years	20,731	4%	4,866	18%	2,046	29%
85+ years	11,973	2%	3,638	13%	2,377	33%
Unknown	799	0%	0	0%	0	0%
Total	486,384		27,366		7,157	

Gender	Cases	
Female	249,516	51%
Male	233,237	48%
Unknown	3,631	1%
Total	486,384	

Ethnicity	Cases		Hospitaliza	ations	Death	Deaths	
Hispanic	126,448	26%	8,574	31%	1,819	25%	
Non-Hispanic	162,413	33%	16,910	62%	4,595	64%	
Unknown	197,523	41%	1,882	7%	743	10%	
Total	486,384		27,366		7,157		

Race and ethnicity	Cases		Hospitaliz	ations	Dea	aths
White	186,622	38%	16,303	60%	4,746	66%
Hispanic	82,591	17%	6,118	22%	1,419	20%
Non-Hispanic	85,580	18%	9,480	35%	3,021	42%
Unknown	18,451	4%	705	3%	306	4%
Black	72,237	15%	6,793	25%	1,451	20%
Hispanic	3,303	1%	303	1%	50	1%
Non-Hispanic	59,283	12%	6,268	23%	1,329	19%
Unknown	9,651	2%	222	1%	72	1%
Other race	52,838	11%	3,213	12%	569	8%
Hispanic	25,927	5%	1,935	7%	282	4%
Non-Hispanic	14,251	3%	1,074	4%	212	3%
Unknown	12,660	3%	204	1%	75	1%
Unknown race	174,687	36%	1,057	4%	391	5%
Hispanic	14,627	3%	218	1%	68	1%
Non-Hispanic	3,299	1%	88	0%	33	0%
Unknown	156,761	32%	751	3%	290	4%
Total	486,384		27,366		7,157	

Hospitalization counts include anyone who was hospitalized at some point during their illness. It does not reflect the number of people currently hospitalized. **Other race** includes any person with a race of American Indian/Alaskan native, Asian, native Hawaiian/Pacific Islander, or other.

COVID-19: deaths in Florida residents and staff of long-term care facilities

Data through Aug 2, 2020 verified as of Aug 3, 2020 at 09:25 AM

Data in this report are provisional and subject to change.

County	Deaths		County	Deaths		County	Deaths	
Dade	612	20%	Suwannee	26	1%	Highlands	3	0%
Palm Beach	347	11%	Indian River	21	1%	Okeechobee	3	0%
Pinellas	302	10%	Osceola	20	1%	Santa Rosa	3	0%
Broward	218	7%	Hendry	19	1%	Bradford	2	0%
Hillsborough	177	6%	Marion	19	1%	Gilchrist	2	0%
Lee	168	5%	Hernando	15	0%	Hardee	2	0%
Polk	143	5%	Okaloosa	13	0%	Nassau	2	0%
Manatee	103	3%	Lake	12	0%	Bay	1	0%
Sarasota	73	2%	Washington	12	0%	Desoto	1	0%
Duval	68	2%	Alachua	11	0%	Flagler	1	0%
Volusia	67	2%	Walton	11	0%	Holmes	1	0%
St. Lucie	62	2%	Gadsden	8	0%	Levy	1	0%
Brevard	59	2%	Putnam	8	0%	Monroe	1	0%
Escambia	59	2%	Sumter	8	0%	Taylor	1	0%
Seminole	56	2%	Citrus	7	0%	Total	3,066	
Charlotte	53	2%	Calhoun	6	0%			
Collier	52	2%	St. Johns	6	0%			
Martin	45	1%	Columbia	5	0%			
Pasco	45	1%	Leon	5	0%			
Orange	33	1%	Jefferson	4	0%			
Clay	29	1%	Madison	4	0%			
Jackson	28	1%	Baker	3	0%			

Note: cases are summarized by the county of usual residence. Residents and staff may be cases associated with facilities that are not in their county of usual residence, resulting in cases being included below for counties that do not have facilities with known cases.

COVID-19: characteristics of 491,884 cases

Data through Aug 2, 2020 verified as of Aug 3, 2020 at 09:25 AM

Data in this report are provisional and subject to change.

Tables below include cases in Florida residents and non-Florida residents.

All 67 Florida counties have cases:

County	FL resident (cases	Non-FL resident cases	Total cases	FL resident deaths	FL death rate	County	FL resident	cases	Non-FL resident cases	Total cases	FL resident deaths	FL death rate
Dade	122,732	25%	912	123,644	1,694	1.4%	Gadsden	1,569	0%	7	1,576	20	1.3%
Broward	58,019	12%	512	58,531	748	1.3%	Monroe	1,353	0%	26	1,379	11	0.8%
Palm Beach	34,247	7%	303	34,550	845	2.5%	Putnam	1,379	0%	0	1,379	19	1.4%
Hillsborough	30,322	6%	128	30,450	348	1.1%	Citrus	1,297	0%	2	1,299	30	2.3%
Orange	29,544	6%	383	29,927	239	0.8%	Desoto	1,294	0%	3	1,297	15	1.2%
Duval	21,601	4%	229	21,830	160	0.7%	Highlands	1,274	0%	3	1,277	29	2.3%
Pinellas	16,770	3%	116	16,886	442	2.6%	Walton	1,145	0%	111	1,256	13	1.1%
Lee	15,518	3%	281	15,799	300	1.9%	Suwannee	1,173	0%	17	1,190	36	3.1%
Polk	13,094	3%	43	13,137	271	2.1%	Sumter	1,134	0%	8	1,142	35	3.1%
Collier	9,646	2%	165	9,811	124	1.3%	Nassau	1,060	0%	61	1,121	11	1.0%
Osceola	8,811	2%	83	8,894	81	0.9%	Okeechobee	954	0%	4	958	6	0.6%
Manatee	8,733	2%	92	8,825	187	2.1%	Flagler	935	0%	10	945	11	1.2%
Escambia	7,265	1%	860	8,125	97	1.3%	Hardee	850	0%	7	857	7	0.8%
Volusia	7,139	1%	55	7,194	116	1.6%	Madison	644	0%	11	655	8	1.2%
Seminole	6,660	1%	27	6,687	88	1.3%	Unknown	185	0%	446	631	0	0.0%
Pasco	6,513	1%	35	6,548	99	1.5%	Levy	615	0%	3	618	3	0.5%
Sarasota	5,763	1%	51	5,814	121	2.1%	Wakulla	606	0%	6	612	4	0.7%
Brevard	5,598	1%	21	5,619	117	2.1%	Washington	590	0%	7	597	14	2.4%
Marion	5,273	1%	13	5,286	64	1.2%	Hamilton	581	0%	5	586	3	0.5%
St. Lucie	5,236	1%	20	5,256	125	2.4%	Holmes	446	0%	9	455	2	0.4%
Lake	4,676	1%	32	4,708	51	1.1%	Liberty	412	0%	0	412	2	0.5%
Leon	4,367	1%	81	4,448	15	0.3%	Baker	403	0%	0	403	4	1.0%
Alachua	3,697	1%	52	3,749	23	0.6%	Taylor	393	0%	3	396	3	0.8%
Вау	3,639	1%	62	3,701	22	0.6%	Glades	392	0%	0	392	3	0.8%
Martin	3,620	1%	24	3,644	77	2.1%	Gulf	381	0%	9	390	2	0.5%
Santa Rosa	3,460	1%	24	3,484	24	0.7%	Jefferson	358	0%	5	363	5	1.4%
St. Johns	3,326	1%	36	3,362	29	0.9%	Bradford	340	0%	0	340	4	1.2%
Okaloosa	3,002	1%	29	3,031	30	1.0%	Gilchrist	331	0%	0	331	3	0.9%
Clay	2,926	1%	9	2,935	48	1.6%	Calhoun	328	0%	0	328	7	2.1%
Columbia	2,588	1%	10	2,598	11	0.4%	Dixie	277	0%	0	277	4	1.4%
Indian River	2,327	0%	13	2,340	48	2.1%	Union	225	0%	0	225	4	1.8%
Charlotte	2,056	0%	6	2,062	89	4.3%	Franklin	156	0%	2	158	2	1.3%
Hernando	1,752	0%	14	1,766	33	1.9%	Lafayette	113	0%	0	113	1	0.9%
Hendry	1,667	0%	0	1,667	37	2.2%	Total	486,384		5,500	491,884	7,157	1.5%
Jackson	1,604	0%	14	1,618	33	2.1%							

Data through Aug 2, 2020 verified as of Aug 3, 2020 at 09:25 AM

Data in this report are provisional and subject to change.

City and county	Cases
Miami, Dade	76,404
Orlando, Orange	22,603
Jacksonville, Duval	20,124
Tampa, Hillsborough	18,420
Hialeah, Dade	18,322
Fort Lauderdale, Broward	13,129
Hollywood, Broward	11,317
West Palm Beach, Palm Beach	8,614
Homestead, Dade	8,207
Kissimmee, Osceola	7,165
Saint Petersburg, Pinellas	7,013
Naples, Collier Pompano Beach, Broward	6,938 6,870
Fort Myers, Lee	6,406
Pensacola, Escambia	6,365
Bradenton, Manatee	6,006
Lake Worth, Palm Beach	4,764
Boca Raton, Palm Beach	4,676
Sarasota, Sarasota	4,320
Tallahassee, Leon	4,261
Ocala, Marion	4,195
Lakeland, Polk	4,002
Miramar, Broward	3,635
Cape Coral, Lee	3,580
Miami Beach, Dade	3,312
Clearwater, Pinellas	3,294
Miami Gardens, Dade	3,213
Lehigh Acres, Lee Port Saint Lucie, St. Lucie	3,128 3,117
Boynton Beach, Palm Beach	3,045
Gainesville, Alachua	3,013
Winter Haven, Polk	2,648
Panama City, Bay	2,531
Coral Springs, Broward	2,528
Lake City, Columbia	2,494
Opa Locka, Dade	2,391
Delray Beach, Palm Beach	2,347
Immokalee, Collier	2,085
Doral, Dade	2,065
Davie, Broward	2,043
Brandon, Hillsborough	2,029
Sunrise, Broward	2,002
Milton, Santa Rosa Riverview, Hillsborough	1,955 1,901
Fort Pierce, St. Lucie	1,901
Apopka, Orange	1,841
Plant City, Hillsborough	1,828
North Miami Beach, Dade	1,824
Stuart, Martin	1,780
Missing, Broward	1,764
Saint Augustine, St. Johns	1,730
Largo, Pinellas	1,710
Melbourne, Brevard	1,683
Deerfield Beach, Broward	1,633
Tamarac, Broward	1,620
Vero Beach, Indian River	1,608
Sanford, Seminole	1,589
Jupiter, Palm Beach Plantation, Broward	1,582 1,576
	1,576

Data through Aug 2, 2020 verified as of Aug 3, 2020 at 09:25 AM

Data in this report are provisional and subject to change.

City and county	Cases
Daytona Beach, Volusia	1,534
New Port Richey, Pasco	1,534
Saint Cloud, Osceola	1,401
Lake Worth Beach, Palm Beach	1,395
Orange Park, Clay	1,395
	1,365
Deltona, Volusia	
Palmetto, Manatee	1,313
Margate, Broward	1,268
Weston, Broward	1,196
Palm Bay, Brevard	1,171
North Lauderdale, Broward	1,171
Clermont, Lake	1,171
Deland, Volusia	1,153
Palm Beach Gardens, Palm Beach	1,143
Arcadia, Desoto	1,138
Altamonte Springs, Seminole	1,123
Winter Park, Orange	1,117
Hallandale, Broward	1,109
Winter Garden, Orange	1,104
Coconut Creek, Broward	1,100
Haines City, Polk	1,082
Fort Walton Beach, Okaloosa	1,072
Davenport, Polk	1,055
Bonita Springs, Lee	1,044
North Miami, Dade	1,032
Oviedo, Seminole	1,027
Port Charlotte, Charlotte	1,021
Royal Palm Beach, Palm Beach	1,008
Ocoee, Orange	1,001
Spring Hill, Hernando	968
Coral Gables, Dade	959
Live Oak, Suwannee	956
Palm Harbor, Pinellas	947
Oakland Park, Broward	939
Land O Lakes, Pasco	928
Okeechobee, Okeechobee	913
Quincy, Gadsden	906
Wellington, Palm Beach	900
Indiantown, Martin	894
Wesley Chapel, Pasco	880
Pinellas Park, Pinellas	879
Clewiston, Hendry	871
Ruskin, Hillsborough	862
Florida City, Dade	853
Valrico, Hillsborough	808
Punta Gorda, Charlotte	808
Lutz, Hillsborough	807
Seminole, Pinellas	807
Longwood, Seminole	797
Pembroke Pines, Broward	794
Belle Glade, Palm Beach	792
Wimauma, Hillsborough	723
Leesburg, Lake	720
Missing, Palm Beach	719
Windermere, Orange	697
Casselberry, Seminole	688
Palatka, Putnam	687
Palm Coast, Flagler	684
Miami Lakes, Dade	677

Data through Aug 2, 2020 verified as of Aug 3, 2020 at 09:25 AM

Data in this report are provisional and subject to change.

City and county	Cases
Bartow, Polk	673
Jacksonville Beach, Duval	671
Aventura, Dade	651
Ormond Beach, Volusia	634
Key West, Monroe	633
Crestview, Okaloosa	627
Middleburg, Clay	620
North Port, Sarasota	612
Missing, Dade	601
Kissimmee, Polk	599
Cantonment, Escambia	594
Lake Mary, Seminole	593
Brooksville, Hernando	589
Cocoa, Brevard	585
Tavares, Lake	584
Auburndale, Polk	573
Graceville, Jackson	570
North Fort Myers, Lee	569
Zephyrhills, Pasco	558
Labelle, Hendry	556
Port Richey, Pasco	551
Hudson, Pasco	550
Sebring, Highlands	546
Dade City, Pasco	530
Loxahatchee, Palm Beach	526
Winter Springs, Seminole	520
Crawfordville, Wakulla	518
Gulf Breeze, Santa Rosa	518
Tarpon Springs, Pinellas	505
Maitland, Orange	492
Riviera Beach, Palm Beach	489
Seffner, Hillsborough	482
Lake Wales, Polk	477
Port Orange, Volusia	477
Mulberry, Polk	476
Marianna, Jackson	466
Panama City Beach, Bay	464
Venice, Sarasota	457
Cooper City, Broward	453
Sarasota, Manatee	452
Holiday, Pasco	450
Ponte Vedra Beach, St. Johns	446
Chipley, Washington	445
Saint Johns, St. Johns	444
Orange City, Volusia	441
Fernandina Beach, Nassau	431
Destin, Okaloosa	429
Dunedin, Pinellas	423
South Bay, Palm Beach	423
Missing, Collier	420
Avon Park, Highlands	418
Wauchula, Hardee	412
Navarre, Santa Rosa	412
Lynn Haven, Bay	412
Dania, Broward	408
Defuniak Springs, Walton	407
Merritt Island, Brevard	408
Pinecrest, Dade	403
Pahokee, Palm Beach	402
	-10T

Data through Aug 2, 2020 verified as of Aug 3, 2020 at 09:25 AM

Data in this report are provisional and subject to change.

City and county	Cases
Eustis, Lake	399
The Villages, Sumter	393
Jasper, Hamilton	391
South Miami, Dade	390
Santa Rosa Beach, Walton	388
Parrish, Manatee	388
Fleming Island, Clay	386
Green Cove Springs, Clay	386
Madison, Madison	385
Titusville, Brevard	378
Palm City, Martin	378
Dover, Hillsborough	374
Lantana, Palm Beach	366
Moore Haven, Glades	364
Rockledge, Brevard	363
Fellsmere, Indian River	361
Gibsonton, Hillsborough	359
Bristol, Liberty	358
Odessa, Hillsborough	355
Missing, Hillsborough	354
New Smyrna Beach, Volusia	345
Bonifay, Holmes	344
Groveland, Lake	341
Estero, Lee	337
Perry, Taylor	337
Inverness, Citrus	334
Parkland, Broward	333
Missing, Duval	322
Monticello, Jefferson	319
Lauderdale Lakes, Broward	318
Key Biscayne, Dade	315
Mount Dora, Lake	313
Atlantic Beach, Duval	310
Niceville, Okaloosa	310
Crescent City, Putnam	305
Polk City, Polk	302
Debary, Volusia	300
Lauderhill, Broward	293
Oldsmar, Pinellas	292
Missing, Orange	268
North Palm Beach, Palm Beach	266
Lithia, Hillsborough	262
Apollo Beach, Hillsborough	261
Palm Springs, Palm Beach	258
Starke, Bradford	255
Hobe Sound, Martin	254
Pace, Santa Rosa	254
Frostproof, Polk	252
Sun City Center, Hillsborough	252
Missing, Pasco	249
Wilton Manors, Broward	248
Sebastian, Indian River	233
Missing, Santa Rosa	200
Fort Meade, Polk	226
Ellenton, Manatee	225
Alachua, Alachua	225
Yulee, Nassau	225
Summerfield, Marion	223
Macclenny, Baker	222
Machelliny, Danel	

Data through Aug 2, 2020 verified as of Aug 3, 2020 at 09:25 AM

Data in this report are provisional and subject to change.

City and county	Cases
Missing, St. Johns	218
Ponte Vedra, St. Johns	218
Missing, St. Lucie	216
Palmetto Bay, Dade	216
Safety Harbor, Pinellas	215
Bushnell, Sumter	212
Sneads, Jackson	211
Chattahoochee, Gadsden	209
Missing, Hendry	203
Missing, Polk	202
Trenton, Gilchrist	201
Williston, Levy	198
Blountstown, Calhoun	196
Belleview, Marion	190
Key Largo, Monroe	189
Crystal River, Citrus	187
Chiefland, Levy	185
Jensen Beach, Martin	184
Port Saint Joe, Gulf	181
Wildwood, Sumter	180
Havana, Gadsden	180
Homosassa, Citrus	177
Lake Placid, Highlands	174
Lady Lake, Lake	173
Missing, Hardee	172
Callahan, Nassau	171
Mary Esther, Okaloosa	169
Shalimar, Okaloosa	163
Missing, Marion	162
Newberry, Alachua	160
Old Town, Dixie	159
Dunnellon, Marion	159
Mascotte, Lake	159
Missing, Lee	158
Edgewater, Volusia	158
Missing, Volusia	157
Bowling Green, Hardee	157
Missing, Citrus	157 157
Jacksonville, St. Johns	
Missing, Madison	154
Marathon, Monroe	151 151
Thonotosassa, Hillsborough Southwest Ranches, Broward	147
Wewahitchka, Gulf	147
Missing, Osceola	144
Lake Alfred, Polk	142
Freeport, Walton	142
Lake Butler, Union	142
Missing, Brevard	139
Cocoa Beach, Brevard	133
Myakka City, Manatee	133
Missing, Desoto	132
Satellite Beach, Brevard	132
Neptune Beach, Duval	131
Minneola, Lake	129
Pierson, Volusia	129
Medley, Dade	128
Jennings, Hamilton	127
Clearwater Beach, Pinellas	125
סוכנו שמנטי שבמטון, דוווכוומס	120

Data through Aug 2, 2020 verified as of Aug 3, 2020 at 09:25 AM

Data in this report are provisional and subject to change.

City and county	Cases
Sorrento, Lake	125
Missing, Hernando	123
Nokomis, Sarasota	123
Missing, Highlands	122
Bronson, Levy	121
Spring Hill, Pasco	121
Carol City, Dade	118
Missing, Martin	117
West Melbourne, Brevard	117
Lake Park, Palm Beach	116
Gulfport, Pinellas	116
Midway, Gadsden	115
Missing, Indian River	114
Hilliard, Nassau	113
Holly Hill, Volusia	113
Tavernier, Monroe	112
Marco Island, Collier	111
Missing, Seminole	108
Lecanto, Citrus	108
Englewood, Charlotte	108
De Leon Springs, Volusia	105
Mayo, Lafayette	102
Bunnell, Flagler	101
Beverly Hills, Citrus	99
Missing, Pinellas	99
Bell, Gilchrist	96
Miramar Beach, Walton	96
Zolfo Springs, Hardee	96
Missing, Monroe	95
Alva, Lee	95
Umatilla, Lake	95
Cross City, Dixie	94
Jay, Santa Rosa	93
Molino, Escambia	92
Missing, Nassau	90
Indialantic, Brevard	89
Palm Beach, Palm Beach	88
Englewood, Sarasota	87
Missing, Unknown	87
High Springs, Alachua	85
Fort White, Columbia	85
Fruitland Park, Lake	84
Tequesta, Palm Beach	84
Flagler Beach, Flagler	83
Missing, Sarasota	82
Montverde, Lake	80
Hernando, Citrus	79
Gretna, Gadsden	79
Trinity, Pasco	78
East Palatka, Putnam	77
Chuluota, Seminole	77
Kenneth City, Pinellas	77
Century, Escambia	76
South Daytona, Volusia	76
Oxford, Sumter	76
Gotha, Orange	75
Greenwood, Jackson	75
Dunnellon, Citrus	73
Cape Canaveral, Brevard	73

Data through Aug 2, 2020 verified as of Aug 3, 2020 at 09:25 AM

Data in this report are provisional and subject to change.

City and county	Cases
Missing, Clay	73
Rotunda West, Charlotte	72
Citra, Marion	72
Missing, Jackson	71
Carrabelle, Franklin	71
Cottondale, Jackson	71
Eagle Lake, Polk	70
Glen Saint Mary, Baker	70
Geneva, Seminole	69
Archer, Alachua	69
Missing, Okaloosa	68
West Miami, Dade	68
Osprey, Sarasota	68
Youngstown, Bay	67
Keystone Heights, Clay	67
Missing, Leon	66
Avon Park, Polk	66
Missing, Lake	66
Sanderson, Baker	66
Silver Springs, Marion	66
Altha, Calhoun	65
Vernon, Washington	65
Reddick, Marion	64
Mims, Brevard	64
Missing, Flagler	64
Fort Myers Beach, Lee	63
Weeki Wachee, Hernando	62
Hastings, St. Johns	61
Hawthorne, Alachua	61
White Springs, Hamilton	61
Baker, Okaloosa	61
Branford, Suwannee	60
Melbourne Beach, Brevard	59
Missing, Escambia	59
Lake Panasoffkee, Sumter	59
Ave Maria, Collier	58
Zellwood, Orange	58
Missing, Manatee	58
Interlachen, Putnam	58
Southport, Bay	57
Dundee, Polk	57
Pomona Park, Putnam	57
Missing, Gulf	56
Webster, Sumter	56
0 Brien, Suwannee	54
Oakland, Orange	54
Indian Rocks Beach, Pinellas	53
Belle Isle, Orange	53
Greenville, Madison	52
Satsuma, Putnam	52
Apalachicola, Franklin	51
Coconut Grove, Dade	51
Missing, Wakulla	51
Islamorada, Monroe	51
Bal Harbour, Dade	51
Missing, Gadsden	51
Missing, Levy	51
Surfside, Dade	50
Biscayne Park, Dade	50

Data through Aug 2, 2020 verified as of Aug 3, 2020 at 09:25 AM

Data in this report are provisional and subject to change.

City and county	Cases
South Pasadena, Pinellas	49
Missing, Washington	49
Grand Island, Lake	48
Raiford, Union	47
Ocklawaha, Marion	47
Viera, Brevard	46
Seville, Volusia	44
Missing, Baker	44
Grand Ridge, Jackson	42
Lakewood Ranch, Manatee	41
Coleman, Sumter	41
Greenacres, Palm Beach	41
Lee, Madison	41
Lawtey, Bradford	41
Missing, Calhoun	41
San Antonio, Pasco	41
Mcdavid, Escambia	39
Mcalpin, Suwannee	39
Missing, Okeechobee	39
Indian Harbour Beach, Brevard	39
Poinciana, Polk	39
Missing, Walton	39
Fountain, Bay	39
El Portal, Dade	38
Lake Hamilton, Polk	37
	37
Citrus Springs, Citrus	37
Missing, Holmes	
Sanibel, Lee	37
Missing, Sumter	36 36
Stock Island, Monroe Center Hill, Sumter	36
	36
Floral City, Citrus Celebration, Osceola	36
Elkton, St. Johns	
-	35 34
Christmas, Orange	34
Princeton, Dade	34
Cutler Bay, Dade	
Melrose, Putnam	33 33
Howey-In-The-Hills, Lake	
Welaka, Putnam	33
Lauderdale By The Sea, Broward	32
Astatula, Lake	32
Alford, Jackson	32
Malone, Jackson	32
Westville, Holmes	32
Malabar, Brevard	31
Summerland Key, Monroe	31
Morriston, Levy	31
Inlet Beach, Walton	30
Lake Helen, Volusia	30
Valparaiso, Okaloosa	30
Missing, Gilchrist	30
Juno Beach, Palm Beach	30
Micanopy, Alachua	30
Wellborn, Suwannee	30
Bokeelia, Lee	29
Ponce De Leon, Holmes	29
Madeira Beach, Pinellas	29
Anthony, Marion	29

Data through Aug 2, 2020 verified as of Aug 3, 2020 at 09:25 AM

Data in this report are provisional and subject to change.

City and county	Cases
Atlantis, Palm Beach	29
Babson Park, Polk	29
Steinhatchee, Taylor	29
Florida State University, Leon	29
Osteen, Volusia	28
Greensboro, Gadsden	28
Hallandale Beach, Broward	28
Missing, Liberty	27
Laurel Hill, Okaloosa	27
Bryceville, Nassau	27
Big Pine Key, Monroe	27
Hypoluxo, Palm Beach	27
Belleair, Pinellas	27
Naranja, Dade	26
Missing, Bay	26
Lady Lake, Sumter	26
San Mateo, Putnam	26
Canal Point, Palm Beach	26
Felda, Hendry	25
Hosford, Liberty	25
Weirsdale, Marion	25
Sunny Isles Beach, Dade	25
Destin, Walton	25
The Villages, Lake	25
Fern Park, Seminole	24
Missing, Suwannee	24
Patrick Air Force Base, Brevard	24
Astor, Lake	23
Yalaha, Lake	23
Bradenton Beach, Manatee	22
Eglin Air Force Base, Okaloosa	22
Florida Dept Of Corrections, Union	22
Ochopee, Collier	22
Missing, Jefferson	22
Belleair Beach, Pinellas	21
Longboat Key, Manatee	21
Haverhill, Palm Beach	21
Saint James City, Lee	21
Odessa, Pasco	21
Holt, Okaloosa	20
Grant-Valkaria, Brevard	20
Campbellton, Jackson	20
Sweetwater, Dade	20
Missing, Charlotte	20
Unknown, Orange	20
Miami Springs, Dade	19
Eastpoint, Franklin	19
Caryville, Washington	19
Missing, Bradford	19
Sumterville, Sumter	19
Temple Terrace, Hillsborough	19
Altoona, Lake	18
Callaway, Bay	18
Kissimmee, Orange	18
Kendall, Dade	18
Oak Hill, Volusia	18
Missing, Taylor	18
Lamont, Jefferson	17
Hialeah Gardens, Dade	17

Data through Aug 2, 2020 verified as of Aug 3, 2020 at 09:25 AM

Data in this report are provisional and subject to change.

City and county	Cases
Sopchoppy, Wakulla	17
Missing, Dixie	17
Crystal Beach, Pinellas	17
Village Of Palmetto Bay, Dade	16
Baldwin, Duval	16
North Bay Village, Dade	16
Clarksville, Calhoun	16
Edgewood, Orange	16
Tice, Lee	15
Waverly, Polk	15
Golden Beach, Dade	15
Georgetown, Putnam	15
Paisley, Lake	15
Placida, Charlotte	15
Kindred, Osceola	14
Missing, Franklin	14
Brooker, Bradford	14
Missing, Union	14
Ponce Inlet, Volusia	14
Fruit Cove, St. Johns	14
Panacea, Wakulla	14
Miami Shores, Dade	13
Carrollwood, Hillsborough	13
Singer Island, Palm Beach	13
Alafaya, Orange	13
Fort Mccoy, Marion	13
Goulds, Dade	13
Ona, Hardee	13
Waldo, Alachua	13
Hollister, Putnam	13
Fort Denaud, Hendry	13
Holmes Beach, Manatee	12
Nocatee, Desoto	12
Bascom, Jackson	12
Terra Ceia, Manatee	12
Winter Park, Seminole	12
	12
Matlacha, Lee	12
Pinetta, Madison	12
Okahumpka, Lake	12
Sebastian, Brevard	11
Bay Pines, Pinellas	
Florahome, Putnam	11
Barefoot Bay, Brevard	11 11
Palm Shores, Brevard	
Lighthouse Point, Broward	11
Tierra Verde, Pinellas	11
Santa Fe, Alachua	11
Eaton Park, Polk	11
Harmony, Osceola	11
West Park, Broward	11
Inglis, Levy	11
Bayonet Point, Pasco	10
Dania Beach, Broward	10
Heathrow, Seminole	10
Balm, Hillsborough	10
Missing, Glades	10
Unknown, Dade	10
Palmdale, Glades	10
Bellview, Escambia	10

Data through Aug 2, 2020 verified as of Aug 3, 2020 at 09:25 AM

Data in this report are provisional and subject to change.

City and county	Cases
Mexico Beach, Bay	10
North Redington Beach, Pinellas	9
Miami, Unknown	9
Intercession City, Osceola	9
Highland City, Polk	9
Lake Suzy, Desoto	9
Mangonia Park, Palm Beach	9
Sun City, Hillsborough	9
Ocean Ridge, Palm Beach	9
Bay Harbor Islands, Dade	9
Walnut Hill, Escambia	9
Treasure Island, Pinellas	9
Orange Lake, Marion	8
Key Colony Beach, Monroe	8
Missing, Lafayette	8
Kinard, Calhoun	8
La Crosse, Alachua	8
Lutz, Pasco	8
Saint Pete Beach, Pinellas	8
	8
Tyndall Air Force Base, Bay	
Labelle, Glades	8
Hampton, Bradford	8
Reunion, Osceola	7
Sydney, Hillsborough	7
Kathleen, Polk	7
Bagdad, Santa Rosa	7
Dowling Park, Suwannee	7
Missing, Alachua	7
Tioga, Alachua	7
Lorida, Highlands	7
Eloise, Polk	7
Homosassa Springs, Citrus	7
Gonzalez, Escambia	7
Aloma, Orange	6
Enterprise, Volusia	6
Wabasso, Indian River	6
Wahneta, Polk	6
Venus, Highlands	6
Buena Ventura Lakes, Osceola	6
Cedar Key, Levy	6
Kenansville, Osceola	6
Jacksonville, Unknown	6
Maitland, Seminole	6
Paxton, Walton	6
Palma Sola, Manatee	6
Penney Farms, Clay	5
Pensacola Beach, Santa Rosa	5
Plymouth, Orange	5
Murdock, Charlotte	5
Woodville, Leon	5
Long Boat Key, Manatee	5
Cloud Lake, Palm Beach	5
Ponce De Leon, Walton	5
Crystal Springs, Pasco	5
Mango, Hillsborough	5
North Venice, Sarasota	5
Shady Grove, Taylor	5
Tangerine, Orange	5
Bradley, Polk	5

Data through Aug 2, 2020 verified as of Aug 3, 2020 at 09:25 AM

Data in this report are provisional and subject to change.

Ferndale, Lake5Perdido Key, Escambia5West Delray Beach, Palm Beach5Perrine, Dade5Goodland, Collier5Altamonte Springs, Orange5Poinciana, Osceola5Hernando Beach, Hernando5Hiawassee, Orange5Indian Lake Estates, Polk5Pubonia, Manatee4Steinhatchee, Dixie4Tallevast, Manatee4Eatonville, Orange4Lehigh, Lee4Maxville, Duval4Gulf Hammock, Levy4Pine Castle, Orange4Vbor City, Hillsborough4Celebration, Orange4Leisure City, Dade4Northdale, Hillsborough4Orlando, Osceola4Nichols, Polk4South Palm Beach, Palm Beach4Hollywood, Unknown4Misani, Broward4Gity Of Sunise, Broward4Lowell, Marion4Quail Heights, Dade4Aldige Manor, Pasco4Siesta Key, Sarasota4Hollywood, Dade4Sewalls Point, Martin4Quiand, Seninglon4Derker, Bay4Suchngham, Lee4Hollywood, Dade4Sewalls Point, Martin4Alding, Washington4Alding, Washington4Dorifay, Washington4Dorifay, Washington4Diregolen, Devoto3<	City and county	Cases
West Delray Beach, Palm Beach5Perrine, Dade5Goodland, Collier5Altamonte Springs, Orange5Poinciana, Osceola5Hernando Beach, Hernando5Indian Lake Estates, Polk5Rubonia, Manatee5Psl, Unknown4Steinhatchee, Dixie4Tallevast, Manatee4Eatonville, Orange4Lehigh, Lee4Maxville, Duval4Gulf Hammock, Levy4Ft Pierce, St. Lucie4Centerville, Leon4Pine Castle, Orange4Vbor City, Hillsborough4Vordty, Hillsborough4Northale, Hillsborough4Nothdale, Hillsborough4Orlando, Osceola4Nichols, Polk4Missing, Putnam4Missing, Putnam4Missing, Putnam4Missing, Putnam4Missing, Putnam4Missing, Putnam4Hollywood, Unknown4Missing, Putnam4Midin, Broward4Lowell, Marion4Quali Heights, Dade4Hollywood, Dade4Sewalls Point, Martin4A4Hollywood, Dade4Sewalls Point, Martin4A4Hollywood, Dade4Parker, Bay4Pembroke Park, Broward4A4Anyort, Duval4 <td>Ferndale, Lake</td> <td>5</td>	Ferndale, Lake	5
Perrine, Dade5Goodland, Collier5Altamonte Springs, Orange5Poinciana, Osceola5Hernando Beach, Hernando5Hiawassee, Orange5Indian Lake Estates, Polk5Rubonia, Manatee5Psi, Unknown4Steinhatchee, Dixie4Tallevast, Manatee4Eatonville, Orange4Lehigh, Lee4Maxville, Duval4Gulf Hammock, Levy4Ft Pierce, St. Lucie4Centerville, Leon4Pine Castle, Orange4Vbor City, Hillsborough4Celebration, Orange4Norhdale, Hillsborough4Norhdale, Hillsborough4Norhdale, Hillsborough4Orlando, Osceola4Nichols, Polk4Nichols, Polk4Missing, Putnam4Missing, Putnam4Missing, Putnam4Missing, Putnam4Missing, Putnam4Missing, Putnam4Midin, Broward4Lowell, Marion4Quail Heights, Dade4Hollywood, Dade4Sewalts Point, Martin4Orlando, Seminole4Parker, Bay4Pembroke Park, Broward4Hollywood, Dade4Sewalts Point, Martin4Orlando, Seminole4Parker, Bay4 <trr>Pembroke Park, Broward4<</trr>	Perdido Key, Escambia	5
Goodland, Collier5Altamonte Springs, Orange5Poinciana, Osceola5Hernando Beach, Hernando5Hiawassee, Orange5Indian Lake Estates, Polk5Rubonia, Manatee4Steinhatchee, Dixie4Tallevast, Manatee4Eatonville, Orange4Lehigh, Lee4Maxville, Duval4Gulf Hammock, Levy4Ft Pierce, St. Lucie4Centerville, Leon4Pine Castle, Orange4Leisure City, Dade4Pasadena, Pinellas4Nobleton, Hernando4Nothdale, Hillsborough4Orlando, Osceola4Nothdale, Hillsborough4Chang, Dunkang, Putham4Misning, Putham4Missing, Putham4Missing, Putham4Missing, Putham4Missing, Putham4Missing, Putham4Missing, Putham4Altige Manor, Pasco4Suista Key, Sarasota4Unknown, Broward4Altige Manor, Pasco4Seista Key, Sarasota4Hollywood, Dade4Parker, Bay4Pembroke Park, Broward4Altige Kay, Monroe4Hollywood, Dade4Parker, Bay4Pembroke Park, Broward4Altige Kay, Monroe4Antuno, Seminole4Parker, Bay <t< td=""><td>West Delray Beach, Palm Beach</td><td>5</td></t<>	West Delray Beach, Palm Beach	5
Altamonte Springs, Orange5Poinciana, Osceola5Hernando Beach, Hernando5Hiawassee, Orange5Indian Lake Estates, Polk5Rubonia, Manatee5Psl, Uhknown4Steinhatchee, Dixie4Tallevast, Manatee4Eatonville, Orange4Lehigh, Lee4Maxville, Duval4Gulf Hammock, Levy4Ft Pierce, St. Lucie4Centerville, Leon4Pine Castle, Orange4Vbor City, Hillsborough4Celebration, Orange4Nobleton, Hernando4Nobleton, Hernando4Nothdale, Hillsborough4City, Dade4Nobleton, Hernando4Nothdale, Hillsborough4City O'Sunrise, Broward4Libywood, Unknown4Miasing, Putnam4Miasing, Putnam4Miani, Broward4City O'Sunrise, Broward4Lowell, Marion4Quail Heights, Dade4Ridge Manor, Pasco4Saint Lucie West, St. Lucie4Siesta Key, Sarasota4Hollywood, Dade4Parker, Bay4Pembroke Park, Broward4Hollywood, Dade4Parker, Bay4Pembroke Park, Broward4Hollywood, Dade4Parker, Bay4Parker, Bay4Pomoke Park, Browa	Perrine, Dade	5
Poinciana, Osceola5Hernando Beach, Hernando5Hiawassee, Orange5Indian Lake Estates, Polk5Rubonia, Manatee5Psl, Unknown4Steinhatchee, Dixie4Tallevast, Manatee4Eatonville, Orange4Lehigh, Lee4Maxville, Duval4Gulf Hammock, Levy4Ft Pierce, St. Lucie4Centerville, Leon4Pine Castle, Orange4Vbor City, Hillsborough4Celebration, Orange4Leisure City, Dade4Nobleton, Hernando4Nobleton, Hernando4Nobleton, Hernando4Nobleton, Hernando4Michols, Polk4South Palm Beach, Palm Beach4Hollywood, Unknown4Missing, Putnam4Miami, Broward4City Of Sunrise, Broward4Lowell, Marion4Quail Heights, Dade4Ridge Manor, Pasco4Siesta Key, Sarasota4Unknown, Broward4A4Parker, Bay4Pembroke Park, Broward4Parker, Bay4Pembroke Park, Broward4A4Ponifay, Washington4Dinsmore, Duval3Fort Ogden, Desoto3Missing, Columbia3Green Acres, Palm Beach3Lake City, Suwannee3<	Goodland, Collier	5
Hernando Beach, Hernando5Hiawassee, Orange5Indian Lake Estates, Polk5Rubonia, Manatee5Psl, Unknown4Steinhatchee, Dixie4Tallevast, Manatee4Eatonville, Orange4Lehigh, Lee4Maxville, Duval4Gulf Hammock, Levy4Ft Pierce, St. Lucie4Centerville, Leon4Pine Castle, Orange4Vbor City, Hillsborough4Celebration, Orange4Nobleton, Hernando4Nothdale, Hillsborough4Orando, Osceola4Nichols, Polk4South Palm Beach, Palm Beach4Hollywood, Unknown4Missing, Putnam4Miami, Broward4City Of Sunrise, Broward4Lowell, Marion4Quail Heights, Dade4Ridge Manor, Pasco4Siesta Key, Sarasota4Unknown, Broward4Parker, Bay4Pembroke Park, Broward4Parker, Bay4Pembroke Park, Broward4Aparn, Marion4Dinfay, Washington4Doirfay, Washington4Dinsmore, Duval7Ponifay, Washington4Dinsmore, Duval3Green Acres, Palm Beach3Lake City, Suwannee3Lake City, Suwannee3	Altamonte Springs, Orange	5
Hiawassee, Orange5Indian Lake Estates, Polk5Rubonia, Manatee5Psl, Unknown4Steinhatchee, Dixie4Tallevast, Manatee4Eatonville, Orange4Lehigh, Lee4Gulf Hammock, Levy4Ft Pierce, St. Lucie4Centerville, Leon4Pine Castle, Orange4Vbor City, Hillsborough4Celebration, Orange4Leisure City, Dade4Pasadena, Pinellas4Northdale, Hillsborough4Orlando, Osceola4Northdale, Hillsborough4City Osceola4Northdale, Hillsborough4Qualt Heights, Dade4Missing, Putnam4Miami, Broward4Lowell, Marion4Qualt Heights, Dade4Ridge Manor, Pasco4Saint Lucie West, St. Lucie4Sewalls Point, Martin4Orlando, Seminole4Parker, Bay4Pembroke Park, Broward4Mayport, Duval4Cudjoe Key, Monroe4Homeland, Polk4Sparr, Marion4Dorland, Seninole4Parker, Bay4Pembroke Park, Broward4Aparen, Marion4Dorlando, Seeninele4Dinsmore, Duval4Dorlando, Seeninele4Dinsmore, Duval5Fort Ogden, Desoto <t< td=""><td>Poinciana, Osceola</td><td>5</td></t<>	Poinciana, Osceola	5
Indian Lake Estates, Polk5Rubonia, Manatee5Psl, Unknown4Steinhatchee, Dixie4Tallevast, Manatee4Eatonville, Orange4Lehigh, Lee4Maxville, Duval4Gulf Hammock, Levy4Ft Pierce, St. Lucie4Centerville, Leon4Pine Castle, Orange4Vbor City, Hillsborough4Celebration, Orange4Leisure City, Dade4Pasadena, Pinellas4Nobleton, Hernando4Northdale, Hillsborough4City OS ceola4Missing, Putnam4Missing, Putnam4Quall Heights, Dade4City Of Sunrise, Broward4Lowell, Marion4Quall Heights, Dade4Siesta Key, Sarasota4Unknown, Broward4Buckingham, Lee4Hollywood, Dade4Sewalls Point, Martin4Quilando, Secola4Horlando, Seminole4Ausingham, Lee4Hollywood, Dade4Parker, Bay4Pembroke Park, Broward4Ausingham, Lee4Homeland, Polk4Ausington4Davington4Davenport, Osceola4Ausington4Dinsmore, Duval3Green Acres, Palm Beach3Ausport, Osceola4Ausington	Hernando Beach, Hernando	5
Rubonia, Manatee5Psl, Unknown4Steinhatchee, Dixie4Tallevast, Manatee4Eatonville, Orange4Lehigh, Lee4Maxville, Duval4Gulf Hammock, Levy4Ft Pierce, St. Lucie4Centerville, Leon4Pine Castle, Orange4Ybor City, Hillsborough4Celebration, Orange4Leisure City, Dade4Pasadena, Pinellas4Nobleton, Hernando4Nothdale, Hillsborough4Orlando, Osceola4Noichols, Polk4South Palm Beach, Palm Beach4Hollywood, Unknown4Miami, Broward4Quail Heights, Dade4Ridge Manor, Pasco4Sewalts Point, Martin4Hollywood, Dade4Sewalts Point, Martin4Quiando, Seeniole4Hollywood, Dade4Sewalts Point, Martin4Quide Key, Monroe4Homeland, Polk4Parker, Bay4Pembroke Park, Broward4Mayport, Duval4Cudjoe Key, Monroe4Homeland, Polk4Ebro, Washington4Davenport, Osceola4Ebro, Washington4Dinsmore, Duval3Fort Ogden, Desoto3Missing, Columbia3Green Acres, Palm Beach3Lake City, Suwannee <td< td=""><td>Hiawassee, Orange</td><td>5</td></td<>	Hiawassee, Orange	5
Psl, Unknown4Steinhatchee, Dixie4Tallevast, Manatee4Eatonville, Orange4Lehigh, Lee4Maxville, Duval4Gulf Hammock, Levy4Ft Pierce, St. Lucie4Centerville, Leon4Pine Castle, Orange4Vbor City, Hillsborough4Celebration, Orange4Leisure City, Dade4Pasadena, Pinellas4Nobleton, Hernando4Northdale, Hillsborough4Orlando, Osceola4Nichols, Polk4South Palm Beach, Palm Beach4Hollywood, Unknown4Missing, Putnam4Miami, Broward4City Of Sunrise, Broward4Lowell, Marion4Siesta Key, Sarasota4Unknown, Broward4Buckingham, Lee4Hollywood, Dade4Sewalls Point, Martin4Orlando, Seminole4Parker, Bay4Pembroke Park, Broward4Mayport, Duval4Audio Key, Monroe4Homeland, Polk4Bonifay, Washington4Davenport, Osceola3Fort Ogden, Desoto3Missing, Columbia3Green Acres, Palm Beach3Lake City, Suwannee3	Indian Lake Estates, Polk	5
Steinhatchee, Dixie4Tallevast, Manatee4Eatonville, Orange4Lehigh, Lee4Maxville, Duval4Gulf Hammock, Levy4Ft Pierce, St. Lucie4Centerville, Leon4Pine Castle, Orange4Vbor City, Hillsborough4Celebration, Orange4Leisure City, Dade4Pasadena, Pinellas4Nobleton, Hernando4Nothdale, Hillsborough4Orlando, Osceola4Nichols, Polk4South Palm Beach, Palm Beach4Hollywood, Unknown4Missing, Putnam4Miami, Broward4Lowell, Marion4Quail Heights, Dade4Ridge Manor, Pasco4Seista Key, Sarasota4Unknown, Broward4Buckingham, Lee4Hollywood, Dade4Sewalls Point, Martin4Quiloe Key, Monroe4Homeland, Polk4Aparr, Marion4Augort, Duval4Augort, Joural4Augort, Martin4Davenport, Osceola4Bonifay, Washington4Davenport, Osceola3Aissing, Columbia3Green Acres, Palm Beach3Lake City, Suwannee3	Rubonia, Manatee	5
Tallevast, Manatee4Eatonville, Orange4Lehigh, Lee4Maxville, Duval4Gulf Hammock, Levy4Ft Pierce, St. Lucie4Centerville, Leon4Pine Castle, Orange4Ybor City, Hillsborough4Celebration, Orange4Leisure City, Dade4Pasadena, Pinellas4Nobleton, Hernando4Norldale, Hillsborough4Orlando, Osceola4Nichols, Polk4South Palm Beach, Palm Beach4Hollywood, Unknown4Missing, Putnam4Missing, Putnam4Quail Heights, Dade4Ridge Manor, Pasco4Saint Lucie West, St. Lucie4Siesta Key, Sarasota4Unknown, Broward4Hollywood, Dade4Sewalls Point, Martin4Parker, Bay4Pembroke Park, Broward4Amato, Seminole4Parker, Bay4Pembroke Park, Broward4Amaton, Polk4Sparr, Marion4Aparinon4Bonifay, Washington4Dinsmore, Duval3Fort Ogden, Desoto3Missing, Columbia3Green Acres, Palm Beach3Lake City, Suwannee3	Psl, Unknown	4
Eatonville, Orange4Lehigh, Lee4Maxville, Duval4Gulf Hammock, Levy4Ft Pierce, St. Lucie4Centerville, Leon4Pine Castle, Orange4Ybor City, Hillsborough4Celebration, Orange4Leisure City, Dade4Pasadena, Pinellas4Nobleton, Hernando4Northdale, Hillsborough4Orlando, Osceola4Noichols, Polk4South Palm Beach, Palm Beach4Hollywood, Unknown4Misnig, Putnam4Miami, Broward4Lowell, Marion4Quail Heights, Dade4Siesta Key, Sarasota4Unknown, Broward4Buckingham, Lee4Hollywood, Dade4Parker, Bay4Pembroke Park, Broward4Augior Kays, Monroe4Augior Kays, Monroe4Augior Kays, Monroe4Augior Key, Monroe4Augior Key, Monroe4Augior Key, Monroe4Augior Key, Monroe4Augior, Davalington4Augior Key, Monroe4Augior Key, Mon	Steinhatchee, Dixie	4
Lehigh, Lee4Maxville, Duval4Gulf Hammock, Levy4Ft Pierce, St. Lucie4Centerville, Leon4Pine Castle, Orange4Ybor City, Hillsborough4Celebration, Orange4Leisure City, Dade4Pasadena, Pinellas4Nobleton, Hernando4Northdale, Hillsborough4Orlando, Osceola4Nichols, Polk4South Palm Beach, Palm Beach4Hollywood, Unknown4Missing, Putnam4Miami, Broward4Cuy of Sunrise, Broward4Lowell, Marion4Quail Heights, Dade4Ridge Manor, Pasco4Saint Lucie West, St. Lucie4Swalls Point, Martin4Orlando, Seminole4Parker, Bay4Pembroke Park, Broward4Mayport, Duval4Cudjoe Key, Monroe4Homeland, Polk4Sparr, Marion4Davenport, Osceola4Homeland, Polk4Sparr, Marion4Davenport, Osceola4Ebro, Washington4Dinsmore, Duval3Fort Ogden, Desoto3Missing, Columbia3Green Acres, Palm Beach3Lake City, Suwannee3	Tallevast, Manatee	4
Maxville, Duval4Gulf Hammock, Levy4Ft Pierce, St. Lucie4Centerville, Leon4Pine Castle, Orange4Ybor City, Hillsborough4Celebration, Orange4Leisure City, Dade4Pasadena, Pinellas4Nobleton, Hernando4Northdale, Hillsborough4Orlando, Osceola4Nichols, Polk4South Palm Beach, Palm Beach4Hollywood, Unknown4Missing, Putnam4Miami, Broward4Cuy of Sunrise, Broward4Lowell, Marion4Quail Heights, Dade4Siesta Key, Sarasota4Unknown, Broward4Buckingham, Lee4Hollywood, Dade4Sewalls Point, Martin4Orlando, Seminole4Parker, Bay4Pembroke Park, Broward4Mayport, Duval4Cudjoe Key, Monroe4Homeland, Polk4Sparr, Marion4Davenport, Osceola4Ebro, Washington4Dinsmore, Duval3Fort Ogden, Desoto3Missing, Columbia3Green Acres, Palm Beach3Lake City, Suwannee3	Eatonville, Orange	4
Gulf Hammock, Levy4Ft Pierce, St. Lucie4Centerville, Leon4Pine Castle, Orange4Ybor City, Hillsborough4Celebration, Orange4Leisure City, Dade4Pasadena, Pinellas4Nobleton, Hernando4Northdale, Hillsborough4Orlando, Osceola4Nichols, Polk4South Palm Beach, Palm Beach4Hollywood, Unknown4Missing, Putnam4Miami, Broward4City Of Sunrise, Broward4Lowell, Marion4Quail Heights, Dade4Siesta Key, Sarasota4Unknown, Broward4Buckingham, Lee4Hollywood, Dade4Sewalls Point, Martin4Quiando, Seminole4Parker, Bay4Pembroke Park, Broward4Mayport, Duval4Cudjoe Key, Monroe4Homeland, Polk4Sparr, Marion4Davenport, Osceola4Ebro, Washington4Dinsmore, Duval3Fort Ogden, Desoto3Missing, Columbia3Green Acres, Palm Beach3Lake City, Suwannee3	Lehigh, Lee	4
Ft Pierce, St. Lucie4Centerville, Leon4Pine Castle, Orange4Ybor City, Hillsborough4Celebration, Orange4Leisure City, Dade4Pasadena, Pinellas4Nobleton, Hernando4Northdale, Hillsborough4Orlando, Osceola4Nichols, Polk4South Palm Beach, Palm Beach4Hollywood, Unknown4Missing, Putnam4Miami, Broward4City Of Sunrise, Broward4Lowell, Marion4Quail Heights, Dade4Siesta Key, Sarasota4Unknown, Broward4Buckingham, Lee4Hollywood, Dade4Sewalls Point, Martin4Orlando, Seminole4Parker, Bay4Pembroke Park, Broward4Mayport, Duval4Cudjoe Key, Monroe4Homeland, Polk4Sparr, Marion4Dorlando, Secola4Ebro, Washington4Davenport, Osceola4Ebro, Washington4Dinsmore, Duval3Fort Ogden, Desoto3Missing, Columbia3Green Acres, Palm Beach3Lake City, Suwannee3	Maxville, Duval	4
Centerville, Leon4Pine Castle, Orange4Ybor City, Hillsborough4Celebration, Orange4Leisure City, Dade4Pasadena, Pinellas4Nobleton, Hernando4Northdale, Hillsborough4Orlando, Osceola4Nichols, Polk4South Palm Beach, Palm Beach4Hollywood, Unknown4Missing, Putnam4Miami, Broward4City Of Sunrise, Broward4Lowell, Marion4Quail Heights, Dade4Ridge Manor, Pasco4Siesta Key, Sarasota4Unknown, Broward4Buckingham, Lee4Hollywood, Dade4Sewalls Point, Martin4Quajor, Duval4Quajor, Duval4Drlando, Seminole4Parker, Bay4Pembroke Park, Broward4Mayport, Duval4Donifay, Washington4Donifay, Washington4Dinsmore, Duval3Fort Ogden, Desoto3Missing, Columbia3Lake City, Suwannee3Lake City, Suwannee3	Gulf Hammock, Levy	4
Pine Castle, Orange4Ybor City, Hillsborough4Celebration, Orange4Leisure City, Dade4Pasadena, Pinellas4Nobleton, Hernando4Northdale, Hillsborough4Orlando, Osceola4Nichols, Polk4South Palm Beach, Palm Beach4Hollywood, Unknown4Missing, Putnam4Miami, Broward4City Of Sunrise, Broward4Lowell, Marion4Quail Heights, Dade4Ridge Manor, Pasco4Siesta Key, Sarasota4Unknown, Broward4Buckingham, Lee4Hollywood, Dade4Pembroke Park, Broward4Quail Apport, Duval4Quaind, Seminole4Pembroke Park, Broward4Dirlando, Seminole4Donifay, Washington4Donifay, Washington4Dinsmore, Duval3Fort Ogden, Desoto3Missing, Columbia3Lake City, Suwannee3Lake City, Suwannee3Lake City, Suwannee3	Ft Pierce, St. Lucie	4
Ybor City, Hillsborough4Celebration, Orange4Leisure City, Dade4Pasadena, Pinellas4Nobleton, Hernando4Northdale, Hillsborough4Orlando, Osceola4Nichols, Polk4South Palm Beach, Palm Beach4Hollywood, Unknown4Missing, Putnam4Miami, Broward4City Of Sunrise, Broward4Lowell, Marion4Quail Heights, Dade4Ridge Manor, Pasco4Siesta Key, Sarasota4Unknown, Broward4Buckingham, Lee4Hollywood, Dade4Sewalls Point, Martin4Quidoe Key, Monroe4Homeland, Polk4Borifay, Washington4Davenport, Osceola4Ebro, Washington4Dinsmore, Duval3Fort Ogden, Desoto3Missing, Columbia3Lake City, Suwannee3Lake City, Suwannee3	Centerville, Leon	4
Celebration, Orange4Leisure City, Dade4Pasadena, Pinellas4Nobleton, Hernando4Northdale, Hillsborough4Orlando, Osceola4Nichols, Polk4South Palm Beach, Palm Beach4Hollywood, Unknown4Missing, Putnam4Miami, Broward4Lowell, Marion4Quail Heights, Dade4Ridge Manor, Pasco4Siesta Key, Sarasota4Unknown, Broward4Buckingham, Lee4Hollywood, Dade4Sewalls Point, Martin4Quiando, Seminole4Parker, Bay4Pembroke Park, Broward4Mayport, Duval4Cudjoe Key, Monroe4Bonifay, Washington4Davenport, Osceola4Ebro, Washington4Dinsmore, Duval3Fort Ogden, Desoto3Missing, Columbia3Lake City, Suwannee3Lake City, Suwannee3	Pine Castle, Orange	4
Leisure City, Dade4Pasadena, Pinellas4Nobleton, Hernando4Northdale, Hillsborough4Orlando, Osceola4Nichols, Polk4South Palm Beach, Palm Beach4Hollywood, Unknown4Missing, Putnam4Miami, Broward4City Of Sunrise, Broward4Lowell, Marion4Quail Heights, Dade4Ridge Manor, Pasco4Saint Lucie West, St. Lucie4Siesta Key, Sarasota4Unknown, Broward4Buckingham, Lee4Hollywood, Dade4Pembroke Park, Broward4Quailoe, Seminole4Parker, Bay4Pembroke Park, Broward4Bonifay, Washington4Davenport, Osceola4Ebro, Washington4Dinsmore, Duval3Fort Ogden, Desoto3Missing, Columbia3Lake City, Suwannee3Lake City, Suwannee3	Ybor City, Hillsborough	4
Pasadena, Pinellas4Nobleton, Hernando4Northdale, Hillsborough4Orlando, Osceola4Nichols, Polk4South Palm Beach, Palm Beach4Hollywood, Unknown4Missing, Putnam4Miami, Broward4City Of Sunrise, Broward4Lowell, Marion4Quail Heights, Dade4Ridge Manor, Pasco4Siesta Key, Sarasota4Unknown, Broward4Buckingham, Lee4Hollywood, Dade4Pembroke Park, Broward4Quiando, Seminole4Parker, Bay4Pembroke Park, Broward4Bonifay, Washington4Davenport, Osceola4Ebro, Washington4Davenport, Osceola3Missing, Columbia3Green Acres, Palm Beach3Lake City, Suwannee3	Celebration, Orange	4
Nobleton, Hernando4Northdale, Hillsborough4Orlando, Osceola4Nichols, Polk4South Palm Beach, Palm Beach4Hollywood, Unknown4Missing, Putnam4Miami, Broward4City Of Sunrise, Broward4Lowell, Marion4Quail Heights, Dade4Ridge Manor, Pasco4Siesta Key, Sarasota4Unknown, Broward4Buckingham, Lee4Hollywood, Dade4Parker, Bay4Parker, Bay4Parker, Bay4Cudjoe Key, Monroe4Homeland, Polk4Sparr, Marion4Davenport, Osceola4Davenport, Osceola4Dinsmore, Duval3Fort Ogden, Desoto3Missing, Columbia3Lake City, Suwannee3Lake City, Suwannee3	Leisure City, Dade	4
Northdale, Hillsborough4Orlando, Osceola4Nichols, Polk4South Palm Beach, Palm Beach4Hollywood, Unknown4Missing, Putnam4Miami, Broward4City Of Sunrise, Broward4Lowell, Marion4Quail Heights, Dade4Ridge Manor, Pasco4Saint Lucie West, St. Lucie4Siesta Key, Sarasota4Unknown, Broward4Buckingham, Lee4Hollywood, Dade4Pembroke Park, Broward4Parker, Bay4Pembroke Park, Broward4Bonifay, Washington4Davenport, Osceola4Davenport, Osceola4Dinsmore, Duval3Fort Ogden, Desoto3Missing, Columbia3Lake City, Suwannee3Lake City, Suwannee3	Pasadena, Pinellas	4
Orlando, Osceola4Nichols, Polk4South Palm Beach, Palm Beach4Hollywood, Unknown4Missing, Putnam4Miami, Broward4City Of Sunrise, Broward4Lowell, Marion4Quail Heights, Dade4Ridge Manor, Pasco4Siesta Key, Sarasota4Unknown, Broward4Buckingham, Lee4Hollywood, Dade4Sewalls Point, Martin4Orlando, Seminole4Parker, Bay4Pembroke Park, Broward4Koujoe Key, Monroe4Homeland, Polk4Bonifay, Washington4Davenport, Osceola4Ebro, Washington3Fort Ogden, Desoto3Missing, Columbia3Lake City, Suwannee3Lake City, Suwannee3	Nobleton, Hernando	4
Nichols, Polk4South Palm Beach, Palm Beach4Hollywood, Unknown4Missing, Putnam4Miami, Broward4City Of Sunrise, Broward4Lowell, Marion4Quail Heights, Dade4Ridge Manor, Pasco4Saint Lucie West, St. Lucie4Siesta Key, Sarasota4Unknown, Broward4Buckingham, Lee4Hollywood, Dade4Sewalls Point, Martin4Orlando, Seminole4Parker, Bay4Pembroke Park, Broward4Kayport, Duval4Cudjoe Key, Monroe4Homeland, Polk4Sparr, Marion4Davenport, Osceola4Ebro, Washington4Dinsmore, Duval3Fort Ogden, Desoto3Missing, Columbia3Lake City, Suwannee3	Northdale, Hillsborough	4
South Palm Beach, Palm Beach4Hollywood, Unknown4Missing, Putnam4Miami, Broward4City Of Sunrise, Broward4Lowell, Marion4Quail Heights, Dade4Ridge Manor, Pasco4Saint Lucie West, St. Lucie4Siesta Key, Sarasota4Unknown, Broward4Buckingham, Lee4Hollywood, Dade4Sewalls Point, Martin4Orlando, Seminole4Parker, Bay4Pembroke Park, Broward4Kayport, Duval4Cudjoe Key, Monroe4Bonifay, Washington4Davenport, Osceola4Ebro, Washington4Dinsmore, Duval3Fort Ogden, Desoto3Missing, Columbia3Lake City, Suwannee3	Orlando, Osceola	4
Hollywood, Unknown4Missing, Putnam4Miami, Broward4City Of Sunrise, Broward4Lowell, Marion4Quail Heights, Dade4Ridge Manor, Pasco4Saint Lucie West, St. Lucie4Siesta Key, Sarasota4Unknown, Broward4Buckingham, Lee4Hollywood, Dade4Sewalls Point, Martin4Orlando, Seminole4Parker, Bay4Pembroke Park, Broward4Mayport, Duval4Cudjoe Key, Monroe4Homeland, Polk4Sparr, Marion4Davenport, Osceola4Ebro, Washington3Fort Ogden, Desoto3Missing, Columbia3Green Acres, Palm Beach3Lake City, Suwannee3	Nichols, Polk	4
Missing, Putnam4Miami, Broward4City Of Sunrise, Broward4Lowell, Marion4Quail Heights, Dade4Ridge Manor, Pasco4Saint Lucie West, St. Lucie4Siesta Key, Sarasota4Unknown, Broward4Buckingham, Lee4Hollywood, Dade4Sewalls Point, Martin4Orlando, Seminole4Parker, Bay4Pembroke Park, Broward4Mayport, Duval4Cudjoe Key, Monroe4Homeland, Polk4Sparr, Marion4Davenport, Osceola4Ebro, Washington4Dinsmore, Duval3Fort Ogden, Desoto3Missing, Columbia3Lake City, Suwannee3	South Palm Beach, Palm Beach	4
Miami, Broward4City Of Sunrise, Broward4Lowell, Marion4Quail Heights, Dade4Ridge Manor, Pasco4Saint Lucie West, St. Lucie4Siesta Key, Sarasota4Unknown, Broward4Buckingham, Lee4Hollywood, Dade4Sewalls Point, Martin4Orlando, Seminole4Parker, Bay4Pembroke Park, Broward4Kugjoe Key, Monroe4Homeland, Polk4Sparr, Marion4Bonifay, Washington4Davenport, Osceola4Ebro, Washington3Fort Ogden, Desoto3Missing, Columbia3Lake City, Suwannee3	Hollywood, Unknown	4
City Of Sunrise, Broward4Lowell, Marion4Quail Heights, Dade4Ridge Manor, Pasco4Saint Lucie West, St. Lucie4Siesta Key, Sarasota4Unknown, Broward4Buckingham, Lee4Hollywood, Dade4Sewalls Point, Martin4Orlando, Seminole4Parker, Bay4Pembroke Park, Broward4Koujoe Key, Monroe4Homeland, Polk4Sparr, Marion4Bonifay, Washington4Davenport, Osceola4Ebro, Washington3Fort Ogden, Desoto3Missing, Columbia3Green Acres, Palm Beach3Lake City, Suwannee3	Missing, Putnam	4
Lowell, Marion4Quail Heights, Dade4Ridge Manor, Pasco4Saint Lucie West, St. Lucie4Siesta Key, Sarasota4Unknown, Broward4Buckingham, Lee4Hollywood, Dade4Sewalls Point, Martin4Orlando, Seminole4Parker, Bay4Pembroke Park, Broward4Mayport, Duval4Cudjoe Key, Monroe4Bonifay, Washington4Davenport, Osceola4Ebro, Washington3Fort Ogden, Desoto3Missing, Columbia3Green Acres, Palm Beach3Lake City, Suwannee3	Miami, Broward	4
Quail Heights, Dade4Ridge Manor, Pasco4Saint Lucie West, St. Lucie4Siesta Key, Sarasota4Unknown, Broward4Buckingham, Lee4Hollywood, Dade4Sewalls Point, Martin4Orlando, Seminole4Parker, Bay4Pembroke Park, Broward4Mayport, Duval4Cudjoe Key, Monroe4Homeland, Polk4Sparr, Marion4Davenport, Osceola4Ebro, Washington3Fort Ogden, Desoto3Missing, Columbia3Green Acres, Palm Beach3Lake City, Suwannee3	City Of Sunrise, Broward	4
Ridge Manor, Pasco4Saint Lucie West, St. Lucie4Siesta Key, Sarasota4Unknown, Broward4Buckingham, Lee4Hollywood, Dade4Sewalls Point, Martin4Orlando, Seminole4Parker, Bay4Pembroke Park, Broward4Mayport, Duval4Cudjoe Key, Monroe4Homeland, Polk4Bonifay, Washington4Davenport, Osceola4Ebro, Washington3Fort Ogden, Desoto3Missing, Columbia3Green Acres, Palm Beach3Lake City, Suwannee3	Lowell, Marion	4
Saint Lucie West, St. Lucie4Siesta Key, Sarasota4Unknown, Broward4Buckingham, Lee4Hollywood, Dade4Sewalls Point, Martin4Orlando, Seminole4Parker, Bay4Pembroke Park, Broward4Mayport, Duval4Cudjoe Key, Monroe4Homeland, Polk4Sparr, Marion4Bonifay, Washington4Davenport, Osceola4Ebro, Washington3Fort Ogden, Desoto3Missing, Columbia3Green Acres, Palm Beach3Lake City, Suwannee3	Quail Heights, Dade	4
Siesta Key, Sarasota4Unknown, Broward4Buckingham, Lee4Hollywood, Dade4Sewalls Point, Martin4Orlando, Seminole4Parker, Bay4Pembroke Park, Broward4Mayport, Duval4Cudjoe Key, Monroe4Homeland, Polk4Sparr, Marion4Bonifay, Washington4Davenport, Osceola4Ebro, Washington4Dinsmore, Duval3Fort Ogden, Desoto3Missing, Columbia3Green Acres, Palm Beach3Lake City, Suwannee3	Ridge Manor, Pasco	4
Unknown, Broward4Buckingham, Lee4Hollywood, Dade4Sewalls Point, Martin4Orlando, Seminole4Parker, Bay4Pembroke Park, Broward4Mayport, Duval4Cudjoe Key, Monroe4Homeland, Polk4Sparr, Marion4Bonifay, Washington4Davenport, Osceola4Ebro, Washington3Fort Ogden, Desoto3Missing, Columbia3Green Acres, Palm Beach3Lake City, Suwannee3	Saint Lucie West, St. Lucie	4
Buckingham, Lee4Hollywood, Dade4Sewalls Point, Martin4Orlando, Seminole4Parker, Bay4Pembroke Park, Broward4Mayport, Duval4Cudjoe Key, Monroe4Homeland, Polk4Sparr, Marion4Bonifay, Washington4Davenport, Osceola4Ebro, Washington3Fort Ogden, Desoto3Missing, Columbia3Green Acres, Palm Beach3Lake City, Suwannee3	Siesta Key, Sarasota	4
Hollywood, Dade4Sewalls Point, Martin4Orlando, Seminole4Parker, Bay4Pembroke Park, Broward4Mayport, Duval4Cudjoe Key, Monroe4Homeland, Polk4Sparr, Marion4Bonifay, Washington4Davenport, Osceola4Ebro, Washington3Fort Ogden, Desoto3Missing, Columbia3Green Acres, Palm Beach3Lake City, Suwannee3	Unknown, Broward	4
Sewalls Point, Martin4Orlando, Seminole4Parker, Bay4Pembroke Park, Broward4Mayport, Duval4Cudjoe Key, Monroe4Homeland, Polk4Sparr, Marion4Bonifay, Washington4Davenport, Osceola4Ebro, Washington3Fort Ogden, Desoto3Missing, Columbia3Green Acres, Palm Beach3Lake City, Suwannee3	Buckingham, Lee	4
Orlando, Seminole4Parker, Bay4Pembroke Park, Broward4Mayport, Duval4Cudjoe Key, Monroe4Homeland, Polk4Sparr, Marion4Bonifay, Washington4Davenport, Osceola4Ebro, Washington4Dinsmore, Duval3Fort Ogden, Desoto3Missing, Columbia3Green Acres, Palm Beach3Lake City, Suwannee3	Hollywood, Dade	4
Parker, Bay4Pembroke Park, Broward4Mayport, Duval4Cudjoe Key, Monroe4Homeland, Polk4Sparr, Marion4Bonifay, Washington4Davenport, Osceola4Ebro, Washington4Dinsmore, Duval3Fort Ogden, Desoto3Missing, Columbia3Green Acres, Palm Beach3Lake City, Suwannee3	Sewalls Point, Martin	4
Pembroke Park, Broward4Mayport, Duval4Cudjoe Key, Monroe4Homeland, Polk4Sparr, Marion4Bonifay, Washington4Davenport, Osceola4Ebro, Washington4Dinsmore, Duval3Fort Ogden, Desoto3Missing, Columbia3Green Acres, Palm Beach3Lake City, Suwannee3	Orlando, Seminole	4
Mayport, Duval4Cudjoe Key, Monroe4Homeland, Polk4Sparr, Marion4Bonifay, Washington4Davenport, Osceola4Ebro, Washington4Dinsmore, Duval3Fort Ogden, Desoto3Missing, Columbia3Green Acres, Palm Beach3Lake City, Suwannee3	Parker, Bay	4
Cudjoe Key, Monroe4Homeland, Polk4Sparr, Marion4Bonifay, Washington4Davenport, Osceola4Ebro, Washington4Dinsmore, Duval3Fort Ogden, Desoto3Missing, Columbia3Green Acres, Palm Beach3Lake City, Suwannee3	Pembroke Park, Broward	4
Homeland, Polk4Sparr, Marion4Bonifay, Washington4Davenport, Osceola4Ebro, Washington4Dinsmore, Duval3Fort Ogden, Desoto3Missing, Columbia3Green Acres, Palm Beach3Lake City, Suwannee3	Mayport, Duval	4
Sparr, Marion4Bonifay, Washington4Davenport, Osceola4Ebro, Washington4Dinsmore, Duval3Fort Ogden, Desoto3Missing, Columbia3Green Acres, Palm Beach3Lake City, Suwannee3	Cudjoe Key, Monroe	4
Bonifay, Washington4Davenport, Osceola4Ebro, Washington4Dinsmore, Duval3Fort Ogden, Desoto3Missing, Columbia3Green Acres, Palm Beach3Lake City, Suwannee3	Homeland, Polk	4
Davenport, Osceola4Ebro, Washington4Dinsmore, Duval3Fort Ogden, Desoto3Missing, Columbia3Green Acres, Palm Beach3Lake City, Suwannee3	Sparr, Marion	4
Ebro, Washington4Dinsmore, Duval3Fort Ogden, Desoto3Missing, Columbia3Green Acres, Palm Beach3Lake City, Suwannee3	Bonifay, Washington	
Dinsmore, Duval3Fort Ogden, Desoto3Missing, Columbia3Green Acres, Palm Beach3Lake City, Suwannee3	Davenport, Osceola	4
Fort Ogden, Desoto3Missing, Columbia3Green Acres, Palm Beach3Lake City, Suwannee3	Ebro, Washington	4
Missing, Columbia3Green Acres, Palm Beach3Lake City, Suwannee3	Dinsmore, Duval	
Green Acres, Palm Beach3Lake City, Suwannee3	Fort Ogden, Desoto	
Lake City, Suwannee 3	Missing, Columbia	
	Green Acres, Palm Beach	3
Yankeetown, Levy 3	Lake City, Suwannee	
	Yankeetown, Levy	3

Data through Aug 2, 2020 verified as of Aug 3, 2020 at 09:25 AM

Data in this report are provisional and subject to change.

City and county	Cases
Trilby, Pasco	3
Long Key, Monroe	3
Missing, Hamilton	3
Hialeah, Unknown	3
Cutler Ridge, Dade	3
Duette, Manatee	3
East Lake, Marion	3
Bayshore Gardens, Manatee	3
Azalea Park, Orange	3
Anna Maria, Manatee	3
Pine Hills, Orange	3
Sunny Hills, Washington	3
Graceville, Holmes	3
Hallandle Beach, Broward	3
Fisher Island, Dade	3
Candler, Marion	3
Boca Grande, Lee	3
Trenton, Levy	3
	3
Orlando, Unknown	
Laud-By-The-Sea, Broward	3
Little Torch Key, Monroe	3
Lynbrook, Broward	3
Micco, Brevard	3
Indian Shores, Pinellas	3
Lake Como, Putnam	3
Lake Monroe, Seminole	3
Fort Lauderdale, Unknown	3
Captiva, Lee	3
Belleair Bluffs, Pinellas	3
Braden River, Manatee	3
Fanning Springs, Gilchrist	3
Elfers, Pasco	3
Fpo, Duval	3
Mayport Naval Housing, Duval	3
Miromar Lakes, Lee	3
Indian River Shores, Indian River	3
Gulf Stream, Palm Beach	3
Westchase, Hillsborough	3
Vernon, Bay	3
Virginia Gardens, Dade	3
Mount Plymouth, Lake	3
Oneco, Manatee	3
Port Saint John, Brevard	3
Saint Leo, Pasco	3
Lauderhill, Unknown	3
Durant, Hillsborough	3
Ozona, Pinellas	3
Deerfield Beach, Unknown	3
Lulu, Columbia	3
Lacoochee, Pasco	3
Indian Creek Village, Dade	3
Branford, Lafayette	3
Pompano Beach, Unknown	3
Saint Marks, Wakulla	3
San Carlos Park, Lee	2
Sorrento, Orange	2
Ormond Beach, Flagler	2
Mesa, Unknown	2
Miami Gardens, Unknown	2
	2

Data through Aug 2, 2020 verified as of Aug 3, 2020 at 09:25 AM

Data in this report are provisional and subject to change.

City and county	Cases
Miramar, Dade	2
Clewiston, Palm Beach	2
Longboat Key, Sarasota	2
Lakeshore, Polk	2
Earleton, Alachua	2
Lamont, Taylor	2
Miccosukee, Leon	2
	2
Milligan, Okaloosa	
Cypress, Jackson	2
Glenwood, Volusia	2
Gulf Breeze, Escambia	2
Homeless, Hillsborough	2
Sugarloaf, Monroe	2
Venice, Manatee	2
Unknown, Seminole	2
El Jobean, Charlotte	2
Fort Lauderdale, Dade	2
Lake Butler, Bradford	2
Jonesville, Alachua	2
Miami, Martin	2
Sand Lake, Orange	2
Roseland, Indian River	2
West Palm Beach, Unknown	2
Palma Ceia, Hillsborough	2
New Smyrna, Volusia	2
Oakland Park, Unknown	2
Wakulla Springs, Wakulla	2
Union Park, Orange	2
Samoset, Manatee	2
Holder, Citrus	2
Everglades National Park, Dade	2
Archer, Levy	2
Hallandale Beach, Unknown	2
Hawthorne, Putnam	2
Jensen Beach, St. Lucie	2
Lockhart, Orange	2
Loxahatchee Groves, Palm Beach	2
Ponte Vedra, Duval	2
Port Charlotte, Unknown	2
River Ranch, Polk	2
Ramrod Key, Monroe	2
Port Saint Lucie, Martin	2
University Park, Manatee	2
The Villages, Marion	2
Valkaria, Brevard	2
West Bradenton, Manatee	2
Cortez, Manatee	2
Grandin, Putnam	2
Inlet Beach, Bay	2
Jacksonville, Clay	2
Switzerland, St. Johns	2
Unknown, Palm Beach	2
Watersound, Walton	2
Tampa, Pinellas	2
Oklawaha, Marion	2
Manalapan, Palm Beach	2
Laurel, Sarasota	2
Daytona Beach Shores, Volusia	2
Everglades City, Collier	2
	-

Data through Aug 2, 2020 verified as of Aug 3, 2020 at 09:25 AM

Data in this report are provisional and subject to change.

City and county	Cases
Fort Charlotte, Charlotte	2
Horseshoe Beach, Dixie	2
Lealman, Pinellas	2
Madison, Unknown	2
Margate, Unknown	2
Town N Country, Hillsborough	2
Port Salerno, Martin	2
Redington Beach, Pinellas	2
Redington Shores, Pinellas	2
Telogia, Liberty	2
Orlando, Brevard	2
Lake Harbor, Palm Beach	2
Goldenrod, Seminole	2
Loughman, Polk	2
Forest City, Orange	2
Chokoloskee, Collier	2
Alturas, Polk	2
999999, Okaloosa	1
Bartow, Unknown	1
Caryville, Holmes	1
Cassadaga, Volusia	1
Champions Gate, Polk	1
Bostwick, Putnam	1
Coral Springs, Unknown	1
Cosselberry, Orange	1
Darien, Pasco	1
Fort Myers, Seminole	1
Fwb, Unknown	1
Gastonia, Polk	1
Deltona , Volusia	1
Miami Granders, Dade	1
Grand Island, Unknown	1
Hialean, Unknown	1
Jacksonville, Palm Beach	1
Lanark Village, Franklin	1
Port Charlotte FI, Unknown	1
Saint Cloud, Orange	1
Saint Petersburg, Dade	1
San Pedro Sula, Dade	1
Palm Bay, Dade	1
Palm Coast, Orange	1
Orange, Orange	1
Turmero, Dade	1
Tampa, Dade	1
Seminole, Orange	1
Scottsmoor, Brevard	1
Westlake, Palm Beach	1
Wimauma, Manatee	1
Tampa, Orange	1
South Fort Myers, Lee	1
University Of Central FI, Orange	1
Valrico, Orange	1
Wewahitchka, Calhoun	1
Winterpark, Unknown	1
Longwood, Orange	1
Miamt, Dade	1
Mid Florida, Seminole	1
N/A, Duval	1
Nokomis, Palm Beach	1

Data through Aug 2, 2020 verified as of Aug 3, 2020 at 09:25 AM

Data in this report are provisional and subject to change.

City and county	Cases
Ocala, Unknown Ocean Breeze, Martin	1
Olrando, Orange	1
Palm City, Unknown	1
Live Oak, Columbia	1
Hurlburt Field, Okaloosa	1
Ft Pierce, Unknown	1
Gibsonia, Polk	1
Greenacres, Unknown	1
Homeless, Dade	1
Hallandate Ben, Unknown	1
Cottondale, Washington	1
Destin, Unknown	1
Everett, Dade	1
Apopka, Unknown	1
Alligator Point, Wakulla	1
Amelia City, Nassau	1
Bonita Springs, Collier	1
Miamf, Dade	1
Olustee, Baker	1
Ocala, Alachua	1
Okeechobee, St. Lucie	1
Pine Ridge, Citrus	1
Palm Springs North, Dade	1
South Daytona Beach, Volusia	1
Unknown, Columbia	1
Tewksbury, Orange	1
Wesley Chapel, Alachua	1
Weston, Dade	1
Tampa Palms, Hillsborough	1
San Antonio, Unknown	1
Kissimmee, Brevard	1
Lake Wales, Escambia	1
FI, Dade	1
Florence Villa, Polk	1
Fort Pierce, Martin	1
Estero, Collier	1
Fellsmele, Brevard	1
Doctors Inlet, Clay	1
Dade City, Hillsborough	1 1
Clermont, Orange Clermont, Polk	1
Celeste, Broward	1
Arnondale, Hillsborough	1
Bay Lake, Orange	1
Beverly Beach, Flagler	1
Aollywoss, Dade	1
99, Unknown	1
Air Mail Facility, Dade	1
West Villages, Sarasota	1
Washington, Unknown	1
Venice, Hillsborough	1
Unkown, Seminole	1
Wintergarden, Orange	1
Tallahassee, Unknown	1
South Miami, Unknown	1
Seven Springs, Pasco	1
Palm Beach Shores, Palm Beach	1
Saint Augusaintine Beach, St. Johns	1

Data through Aug 2, 2020 verified as of Aug 3, 2020 at 09:25 AM

Data in this report are provisional and subject to change.

City and county	Cases
Port Everglades, Broward	1
Niceville, Walton	1
Mount Pleasant, Gadsden	1
Louisville, Broward	1
Middlesburg, Duval	1
Jupiter, Duval	1
Lake Geneva, Clay	1
Immokalee, Lee	1
Fairfield, Marion	1
Davenport, Orange	1
Boca Raton, Orange	1
Brooksville, Pasco	1
Evinston, Alachua	1
Fellsmere, Brevard	1
Fernandina, Nassau	1
Fwb, Escambia	1
Graham, Bradford	1
Cypress Gardens, Polk	1
Indian Rock Beach, Pinellas	1
Key West Naval Air Station, Monroe	1
Hillsboro Beach, Broward	1
Lauderdale Lakes, Unknown	1
Miamksaohes, Dade	1
Metter, Manatee	1
Miami Dade, Unknown	1
Salem, Taylor	1
Sarasota, Unknown	1
Seacrest, Walton	1
St Cloud, Orange	1
Suwannee, Dixie	1
Twentynine Palms, Broward	1
University Of Miami, Dade	1
Unknown, Manatee	1
Windermere, Unknown	1
Xifamk, Dade	1
North Lauderdale, Unknown	1
North Miami, Palm Beach	1
North Port, Manatee	1
Orlando, Manatee	1
Okeechobee, Martin	1
Okeechobi, Unknown	1
Pooler, Broward	1
Pennsacola, Escambia	1
Port Saint Lucie, Unknown	1
West Hollywood, Broward	1
Weston, Unknown	1
Winter Springs, Orange	1
Unknown Out Of Area, Palm Beach	1
Unknown, Duval	1
Point Washington, Walton	1
Port St Luice, Unknown	1
Rices Landing, Dade	1
Seacrest, Bay	1
St Peters-Burg, Pinellas	1
Stiamk, Dade	1
Oviedo, Orange Ponsacola Naval Hospital, Escambia	1
Pensacola Naval Hospital, Escambia	1
Okeechobee, Highlands Orange Park, Duval	1
Viange Faik, Duvai	T

Data through Aug 2, 2020 verified as of Aug 3, 2020 at 09:25 AM

Data in this report are provisional and subject to change.

City and county	Cases
Mount Dora, Orange	1
New Church, Palm Beach	1
New Port Richey, Hillsborough	1
Miramar, Unknown	1
Litchfield Park, Unknown	1
Marathon Shores, Monroe	1
Mayport Naval Station, Duval	1
Jena, Taylor	1
Lake Worth, Unknown	1
Laurel Hill, Walton	1
Dade City, Hernando	1
Franklin, Orange	1
Haines City, Orange	1
Clearwater, Hillsborough	1
Apo, Collier	1
Big Torch Key, Monroe	1
Bonifay, Unknown	1
Astor, Volusia	1
Austin, Dade	1
Basinger, Okeechobee	1
Unknown, Volusia	1
Westville, Walton	1
White Springs, Columbia	1
Tamarac, Dade	1
Port Saint Lucie, Palm Beach	1
Rocky Point, Hillsborough	1
Rosemary Beach, Walton	1
Saint Johns, Duval	1
Salt Springs, Marion	1
Other, Dade	1
Pensacola Beach, Escambia	1
Pensacola, Unknown	1
	1
Orl, Osceola	1
New Port Richey, Unknown Homeless, Monroe	1
	1
Homeless, Pinellas	
Hutchinson Island, St. Lucie	1
Hallandale, Unknown	1
Clarcona, Orange	1
Coconut Ck, Unknown	1
Deerfield, Broward	1
Alpharetta, Broward	1
Cape Cord, Lee	1
Lehigh Acers, Lee	1
Los Angeles, Dade	1
Miamc, Dade	1
Land O Lakes, Hillsborough	1
Layton, Monroe	1
Lakeland, Unknown	1
Jacksonville, Orange	1
Duck Key, Monroe	1
Jacksonville, Nassau	1
Jacksonville Naval Air Station, Duval	1
Jacksonville Naval Hospital, Duval	1
Homossa, Orange	1
Hosford, Calhoun	1
Cape Haze, Charlotte	1
Davie, Unknown	1
Alva, Escambia	1

Data through Aug 2, 2020 verified as of Aug 3, 2020 at 09:25 AM

Data in this report are provisional and subject to change.

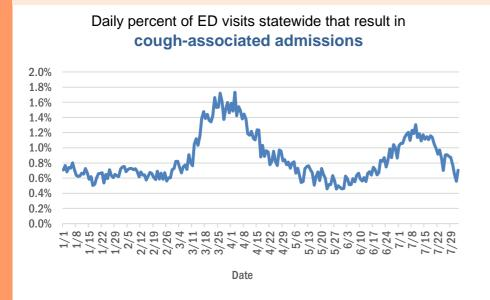
City and county	Cases
Bayou George, Bay	1
Babcock Ranch, Charlotte	1
Branford, Gilchrist	1
Monroe, Hillsborough	1
Morriston, Marion	1
Mount Dora, Seminole	1
Naples, Lee	1
North Fort Myers, Charlotte	1
North Laud, Unknown	1
Perth Amboy, Hillsborough	1
Panama City, Unknown	1
Oldsrav, Manatee	1
Sanford, Orange	1
Shady Hills, Pasco	1
Shalimar, Escambia	1
Sharpes, Brevard	1
Rivera Beach, Palm Beach	1
Uknown, Unknown	1
Unable To Obtain, Palm Beach	1
University Of Tampa, Hillsborough	1
Unk, Alachua	1
Unknown Out Of Area, St. Lucie	1
Watersound, Bay	1
Yeehaw, Okeechobee	1
Total	486,384

COVID-19: additional surveillance information

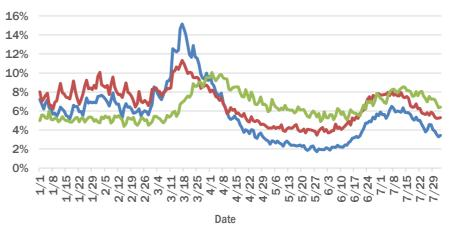
Data through Aug 2, 2020 verified as of Aug 3, 2020 at 09:25 AM

Data in this report are provisional and subject to change.

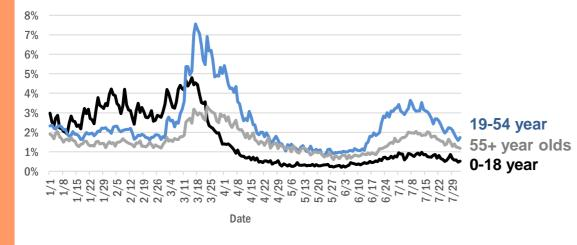
Statewide emergency department (ED) chief complaint and admission data



Daily percent of ED visits that mention **cough**, **fever**, or **shortness of breath**



Daily percent of ED visits statewide that mention cough by age group



The Electronic Surveillance System for the Early Notification of Community-Based Epidemics (ESSENCE-FL) includes chief complaint data from 211 of 212 Florida EDs. Data are transmitted electronically to ESSENCE-FL daily or hourly.

COVID-19: All persons with tests reported

Data through Aug 2, 2020 verified as of Aug 3, 2020 at 09:25 AM

Data in this report are provisional and subject to change.

The table below includes persons with laboratory results that the Department of Health has received electronically or by mail/fax for Florida residents and non-Florida residents.

County	Awaiting testing	Inconclusive	Negative	Positive	Percent positive	Total tested
Dade	213	1,598	520,593	123,644	19%	645,835
Broward	162	676	352,864	58,531	14%	412,071
Palm Beach	243	586	229,991	34,550	13%	265,127
Hillsborough	180	459	197,854	30,450	13%	228,763
Orange	413	277	228,753	29,927	12%	258,957
Duval	150	224	177,655	21,830	11%	199,709
Pinellas	23	136	147,562	16,886	10%	164,584
Lee	24	53	94,046	15,799	14%	109,898
Polk	44	81	77,570	13,137	14%	90,788
Collier	201	64	50,047	9,811	16%	59,922
Osceola	88	125	50,942	8,894	15%	59,961
Manatee	7	58	72,403	8,825	11%	81,286
Escambia	19	38	57,952	8,125	12%	66,115
Volusia	38	82	61,657	7,194	10%	68,933
Seminole	55	66	57,705	6,687	10%	64,458
Pasco	96	45	57,146	6,548	10%	63,739
Sarasota	25	48	64,188	5,814	8%	70,050
Brevard	10	58	74,471	5,619	7%	80,148
Marion	389	71	40,601	5,286	12%	45,958
St. Lucie	263	52	35,265	5,256	13%	40,573
Lake	55	78	56,103	4,708	8%	60,889
Leon	44	110	51,315	4,448	8%	55,873
Alachua	4	23	64,145	3,749	6%	67,917
Bay	15	43	20,032	3,701	16%	23,776
Martin	48	36	20,954	3,644	15%	24,634
Santa Rosa	16	32	23,070	3,484	13%	26,586
St. Johns	38	34	35,266	3,362	9%	38,662
Okaloosa	48	42	24,093	3,031	11%	27,166
Clay	12	15	29,755	2,935	9%	32,705
Columbia	4	54	10,162	2,598	20%	12,814
Indian River	52	12	23,438	2,340	9%	25,790
Charlotte	10	22	21,946	2,062	9%	24,030
Hernando	2	15	15,953	1,766	10%	17,734
Hendry	1	16	6,328	1,667	21%	8,011
Jackson	5	9	8,670	1,618	16%	10,297
Gadsden	6	33	10,278	1,576	13%	11,887
Monroe	53	10	11,247	1,379	11%	12,636
Putnam	2	7	10,675	1,379	11%	12,061
Citrus	29	14	15,889	1,299	8%	17,202
Desoto		8	7,999	1,297	14%	9,304
Highlands	8	13	13,968	1,277	8%	15,258
Walton	2	41	7,717	1,256	14%	9,014
Suwannee	2	12	5,807	1,190	17%	7,009
Sumter	22	13	15,605	1,142	7%	16,760
Nassau	31	13	13,000	1,121	8%	14,237
Okeechobee	1	13	5,311	958	15%	6,282
Flagler	5	13	13,178	938	7%	
Hardee	5	5	3,586	945 857	19%	14,142 4,448
naiuee		C	3,380	001	тЭ%	4,440

COVID-19: All persons with tests reported

Data through Aug 2, 2020 verified as of Aug 3, 2020 at 09:25 AM

Data in this report are provisional and subject to change.

The table below includes persons with laboratory results that the Department of Health has received electronically or by mail/fax for Florida residents and non-Florida residents.

County	Awaiting testing	Inconclusive	Negative	Positive	Percent positive	Total tested
Madison	3	9	4,303	655	13%	4,967
Unknown	3	36	5,109	631	11%	5,776
Levy	1	9	5,291	618	10%	5,918
Wakulla	4	36	6,789	612	8%	7,437
Washington	18	8	4,088	597	13%	4,693
Hamilton	1	2	3,353	586	15%	3,941
Holmes	2	7	3,645	455	11%	4,107
Liberty			2,653	412	13%	3,065
Baker	18	2	4,004	403	9%	4,409
Taylor	5	4	2,788	396	12%	3,188
Glades		2	697	392	36%	1,091
Gulf		5	3,144	390	11%	3,539
Jefferson	1	10	2,254	363	14%	2,627
Bradford	1	3	3,830	340	8%	4,173
Gilchrist	4	6	3,126	331	10%	3,463
Calhoun	1	4	1,986	328	14%	2,318
Dixie		2	2,199	277	11%	2,478
Union	1	3	3,523	225	6%	3,751
Franklin	2	4	2,509	158	6%	2,671
Lafayette		3	769	113	13%	885
Total	3,228	5,698	3,260,914	491,884	13%	3,758,496

Data through Aug 2, 2020 verified as of Aug 3, 2020 at 09:25 AM

Data in this report are provisional and subject to change.

Reporting lab	Inconclusive	Negative	Positive	Percent positive	Total
LABORATORY CORPORATION OF AMERICA	1,047	631,832	92,824	13%	725,703
QUEST DIAGNOSTICS - TAMPA	4,536	625,205	89,616	12%	719,357
BIO REFERENCE LABORATORIES, INC	4,346	406,451	79,386	16%	490,183
GENETWORX	662	368,942	31,475	8%	401,079
REALTOX LABS LLC	2,094	194,616	34,279	15%	230,989
CURATIVE_LABS	2,376	165,754	15,743	9%	183,873
NORTHWEST LABORATORY	198	113,880	5,674	5%	119,752
ADVENT HEALTH LAB	112	101,270	13,998	12%	115,380
MEDICAL DIAGNOSTIC LABORATORIES	735	76,118	10,769	12%	87,622
KORVALABS, INC	839	81,795	3,748	4%	86,382
MAYO CLINIC LABORATORIES	109	56,647	5,842	9%	62,598
BIOCOLLECTIONS WORLDWIDE, INC	231	53,383	8,712	14%	62,326
ELABNETWORK	310	53,014	4,675	8%	57,999
MEMORIAL REGIONAL HOSPITAL SOUTH	18	44,960	11,571	20%	56,549
QUEST DIAGNOSTICS NICHOLS INSTITUTE, INC.	186	48,251	6,197	11%	54,634
BAYCARE LABORATORIES LLC	271	47,743	5,080	10%	53,094
BPHL-JACKSONVILLE	13	39,941	7,513	16%	47,467
MAKO MEDICAL LABORATORIES	1,837	37,495	7,245	16%	46,577
SACRED HEART HOSPITAL LABORATORY	2	40,587	4,881	11%	45,470
ORLANDO REG MED CENTER CLINICAL LAB	418	39,826	5,076	11%	45,320
DIATHERIX LABORATORIES		36,786	5,175	12%	41,961
TESTING MATTERS INC		34,247	4,817	12%	39,064
TAMPA GENERAL HOSPITAL	4	35,846	2,752	7%	38,602
UF PATHLABS	33	36,291	1,430	4%	37,754
VIRACOR-EUROFINS LABORATORIES		25,005	8,076	24%	33,081
ARUP LABORATORIES		30,687	2,230	7%	32,917
JACKSON MEMORIAL HOSPITAL CLINICAL LAB	79	25,889	6,292	20%	32,260
BPHL-MIAMI	203	25,275	5,252	17%	30,730
BPHL-TAMPA (SPECTRUM BLVD)	45	22,555	3,730	14%	26,330
AIT LABORATORIES		21,648	2,510	10%	24,158
SHANDS AT THE UNIVERSITY OF FLORIDA	113	22,614	1,226	5%	23,953
ST VINCENT'S MEDICAL CENTER - RIVERSIDE	1	17,961	2,149	11%	20,111
LAKELAND REGIONAL MEDICAL CENTER	44	17,618	2,033	10%	19,695
WALGREENS	9	14,816	2,438	14%	17,263
CAPE CORAL HOSPITAL CLINICAL LABORATORY		14,128	2,593	16%	16,721
BROWARD GENERAL MEDICAL CENTER-CLINICAL LAB	2	13,083	1,854	12%	14,939
Florida_Hospital	12	11,994	2,209	16%	14,215
SHANDS JACKSONVILLE MEDICAL CENTER INC	31	11,674	1,055	8%	12,760
BAPTIST HOSPITAL OF MIAMI CLINICAL LABORATORY	6	10,439	2,217	18%	12,662
SUNPATH MEDICAL DIAGNOSTICS LABORATORY	54	10,661	1,884	15%	12,599
STATLAB_MOBILE		11,653	794	6%	12,447
BAPTIST MEDICAL CENTER JACKSONVILLE	1	11,400	759	6%	12,160
CLEVELAND CLINIC HOSPITAL LAB	4	10,966	1,111	9%	12,081
FLORIDA HOSPITAL - TAMPA	5	10,519	1,053	9%	11,577
ADVENTHEALTH DAYTONA BEACH	18	10,507	792	7%	11,317
NAPLES COMMUNITY HOSPITAL	15	9,524	1,095	10%	10,634
ST JOSEPHS HOSPITAL LABORATORY	7	8,912	1,180	12%	10,099
					.,

Data through Aug 2, 2020 verified as of Aug 3, 2020 at 09:25 AM

Data in this report are provisional and subject to change.

Reporting lab	Inconclusive	Negative	Positive	Percent positive	Total
SARASOTA MEMORIAL HOSPITAL MAIN LAB	12	9,208	871	9%	10,091
PALMETTO GENERAL HOSPITAL LAB	3	7,577	2,428	24%	10,008
MOUNT SINAI MEDICAL CENTER	6	8,148	1,009	11%	9,163
INTEGRATED REGIONAL LABORATORIES LLP		7,562	1,424	16%	8,986
MILLENNIUM PHYSICIAN GROUP		7,013	1,442	17%	8,455
JFK MEDICAL CENTER LAB	1	6,869	1,361	17%	8,231
NORTH FLORIDA REGIONAL MEDICAL CENTER	10	7,403	712	9%	8,115
NICKLAUS CHILDREN'S HOSPITAL	19	6,496	1,592	20%	8,107
UNIVERSITY OF MIAMI HOSPITAL MORTON PLANT HOSPITAL-ADLER INSTITUTE	9	6,519	1,462	18%	7,990
	7	7,357	606	8%	7,970
SAINT MARY'S MEDICAL CENTER	10	6,819	1,134	14%	7,963
LABCORP BURLINGTON (ELR)	3	7,618	275	3%	7,896
TALLAHASSEE MEMORIAL HOSPITAL	23	7,077	640	8%	7,740
BRANDON REGIONAL HOSPITAL		6,417	1,240	16%	7,657
ECCO LAB GROUP CO	247	5,567	1,780	23%	7,594
JUPITER MEDICAL CENTER LAB	31	6,446	972	13%	7,449
SOUTH MIAMI HOSPITAL LAB	8	6,378	1,007	14%	7,393
REAL DIAGNOSTICS	77	6,449	465	7%	6,991
WELLINGTON REGIONAL MED CTR LAB	3	5,864	991	14%	6,858
FLORIDA HOSPITAL WATERMAN LABORATORY	13	6,249	506	7%	6,768
INDIAN RIVER MEDICAL CENTER LAB		6,254	396	6%	6,650
MEMORIAL REGIONAL HOSPITAL CLINICAL LABORATORY	7	6,110	489	7%	6,606
LARKIN COMMUNITY HOSPITAL	10	5,263	993	16%	6,266
PANCARE OF FLORIDA INC		5,829	321	5%	6,150
AEGIS SCIENCES CORPORATION	26	5,478	460	8%	5,964
APPLIED INGENUITY DIAGNOSTICS LLC		5,410	329	6%	5,739
BAPTIST HOSPITAL OF MIAMI MOLECULAR DIAGNOSTICS	51	4,842	726	13%	5,619
DELRAY MEDICAL CENTER	2	4,917	651	12%	5,570
HOMESTEAD HOSPITAL CLINICAL LABORATORY		4,209	1,188	22%	5,397
MEMORIAL HOSPITAL JACKSONVILLE	8	4,258	1,125	21%	5,391
ST ANTHONY'S HOSPITAL LAB	10	4,694	638	12%	5,342
ARNOLD PALMER MEDICAL CENTER CLINICAL LAB		5,111	147	3%	5,258
OSCEOLA REGIONAL MEDICAL CENTER	1	4,223	861	17%	5,085
WINTER HAVEN HOSPITAL CLINICAL LABORATORY	1	4,274	808	16%	5,083
LEESBURG REGIONAL MEDICAL CENTER		4,376	546	11%	4,922
WEST KENDALL BAPTIST HOSPITAL LABORATORY	2	3,900	1,001	20%	4,903
ST JOSEPHS HOSPITAL SOUTH LABORATORY	7	4,107	629	13%	4,743
GOOD SAMARITAN MEDICAL CENTER LAB	1	3,855	804	17%	4,660
MEASE COUNTRYSIDE LAB	-	4,089	445	10%	4,534
ORANGE PARK MEDICAL CENTER	5	3,488	951	21%	4,444
LAWNWOOD REGIONAL MEDICAL CENTER	1	3,700	731	16%	4,444
BAPTIST MEDICAL CENTER SOUTH	I	4,030	331	8%	
GULF COAST MEDICAL CENTER MICROLAB					4,361
		3,173	1,091	26%	4,264
QUEST DIAGNOSTICS NICHOLS INSTITUTE - SJC (ELR)	11	3,504	544	13%	4,059

Data through Aug 2, 2020 verified as of Aug 3, 2020 at 09:25 AM

Data in this report are provisional and subject to change.

Reporting lab	Inconclusive	Negative	Positive	Percent positive	Total
FLORIDA HOSPITAL HEARTLAND MED CTR CLINICAL LAB	1	3,607	377	9%	3,985
WESTSIDE REGIONAL MED CTR	2	3,113	785	20%	3,900
BAPTIST HOSPITAL LABORATORY	4	3,252	616	16%	3,872
HALIFAX MEDICAL CENTER LAB	11	3,289	562	15%	3,862
MANATEE MEMORIAL HOSPITAL		3,420	422	11%	3,842
WEST FLORIDA HOSPITAL LAB		2,971	851	22%	3,822
WEST BOCA MEDICAL CENTER LAB		3,390	428	11%	3,818
DRS CLACK SPENCER WHITE & MCCORMACK PA D/B/A		3,252	538	14%	3,790
FLORIDA HOSPITAL WESLEY CHAPEL	1	3,430	338	9%	3,769
ABL MEDICAL CARE LLC		3,278	483	13%	3,761
BETHESDA HOSPITAL EAST		3,257	461	12%	3,718
AVENTURA HOSPITAL LAB		2,687	970	27%	3,657
MEMORIAL HOSPITAL WEST LABORATORY SERVICES	10	3,275	372	10%	3,657
CORAL GABLES HOSPITAL CLINICAL LABORATORY		2,753	895	25%	3,648
MERCY HOSPITAL A CAMPUS OF PLANTATION GEN HOSP LAB	1	2,650	975	27%	3,626
QUEST DIAGNOSTICS - WEST HILLS	13	3,452	149	4%	3,614
Lee Memorial Hospital		2,951	656	18%	3,607
QUEST DIAGNOSTICS INFECTIOUS DISEASE INC	12	2,600	964	27%	3,576
NCH NORTH NAPLES HOSPITAL LAB	1	3,148	420	12%	3,569
LARKIN COMMUNITY HOSPITAL INC DBA CARDIOTROPIC		958	2,611	73%	3,569
HEALTH PARK MEDICAL CENTER CLINICAL LAB		2,834	718	20%	3,552
LARGO MEDICAL CENTER		3,061	490	14%	3,551
OAK HILL HOSPITAL		3,100	386	11%	3,486
NORTHWEST MEDICAL CENTER	1	2,646	833	24%	3,480
DOCTORS HOSPITAL	2	2,727	735	21%	3,464
PALM BEACH GARDENS MEDICAL CTR LAB		3,117	341	10%	3,458
BROWARD HEALTH NORTH CLINICAL LABORATORY		2,939	494	14%	3,433
CORAL SPRINGS MED CTR		3,017	376	11%	3,393
PALMS WEST HOSPITAL LAB	2	2,628	740	22%	3,370
NEW YORK STATE ELR - SUNRISE MEDICAL LABORATORIES	-	3,288	77	2%	3,365
CLEVELAND CLINIC MARTIN SOUTH HOSPITAL		2,996	305	9%	3,301
RUTGERS CLINICAL GENOMICS LABORATORY	5	3,088	154	5%	3,247
FLORIDA HOSPITAL ZEPHYRHILLS		3,005	238	7%	3,243
NORTH SHORE MEDICAL CENTER		2,486	738	23%	3,224
FLORIDA HOSPITAL FLAGLER	2	2,932	198	6%	3,132
Capital Regional Medical Ctr		2,484	597	19%	3,081
FLORIDA MEDICAL CENTER - A CAMPUS OF NORTH SHORE	2	2,520	512	17%	3,034
MOFFITT CANCER CENTER	5	2,980	32	1%	3,017
BLAKE MEDICAL CENTER		2,420	579	19%	2,999
THE VILLAGES REGIONAL HOSPITAL		2,757	238	8%	2,995
FLORIDA HOSPITAL DELAND	2	2,386	504	17%	2,892
REGIONAL MEDCIAL CENTER BAYONET POINT	1	2,590	235	8%	2,826
PLANTATION GENERAL HOSPITAL		2,043	755	27%	2,798
FLORIDA HOSPITAL OF CARROLLWOOD		2,357	433	16%	2,790
BAYFRONT MEDICAL CENTER	10	2,040	739	26%	2,789

Data through Aug 2, 2020 verified as of Aug 3, 2020 at 09:25 AM

Data in this report are provisional and subject to change.

Reporting lab	Inconclusive	Negative	Positive	Percent positive	Total
NEMOURS CHILDRENS HOSPITAL		2,568	53	2%	2,621
NORTHSIDE HOSPITAL AND HEART INSTITUTE		2,236	373	14%	2,609
MARTIN HOSPITAL SOUTH LAB		2,504	91	4%	2,595
MEDICAL CENTER OF TRINITY CLINICAL LABORATORY		2,185	406	16%	2,591
LAKE CITY MEDICAL CENTER		1,912	586	23%	2,498
OCALA REGIONAL MEDICAL CENTER		2,213	284	11%	2,497
MORTON PLANT-MEASE		2,311	185	7%	2,496
ST JOSEPHS NORTH HOSPITAL LAB		2,183	278	11%	2,461
BAPTIST MEDICAL CENTER - BEACHES		2,262	154	6%	2,416
IMPERIAL POINT MEDICAL CENTER		2,168	237	10%	2,405
QUEST NEW ENGLAND	8	2,220	140	6%	2,368
LAKEWOOD RANCH MEDICAL CENTER		2,093	232	10%	2,325
GULF COAST MEDICAL CENTER LAB		1,806	473	21%	2,279
CENTRAL FLORIDA REGIONAL HOSPITAL		1,919	328	15%	2,247
DR. P. PHILLIPS HOSPITAL		2,189	47	2%	2,236
QUEST DIAGNOSTICS	3	1,914	287	13%	2,204
ST LUCIE MEDICAL CENTER		1,747	424	20%	2,171
SOUTH FLORIDA BAPTIST HOSPITAL MICRO	1	1,765	328	16%	2,094
CARDIOTROPIC LABS		1,544	536	26%	2,080
WESTCHESTER HOSPITAL	13	1,695	354	17%	2,062
POINCIANA MEDICAL CENTER		1,458	580	28%	2,038
MARTIN MEMORIAL HEALTH SYSTEM LABORATORY		1,880	154	8%	2,034
MEDCOMP SCIENCES LLC	26	1,225	749	37%	2,000
SOUTH LAKE HOSPITAL CLINICAL LAB		1,929	45	2%	1,974
BAPTIST MEDICAL CENTER - NASSAU		1,841	100	5%	1,941
INFORM DIAGNOSTICS, INC		1,838	88	5%	1,926
FLORIDA HOSPITAL NORTH PINELLAS	5	1,748	145	8%	1,898
UNIVERSITY HOSPITAL AND MEDICAL CENTER		1,373	510	27%	1,883
PHYSICIANS REGIONAL MEDICAL CENTER - PINE RIDGE RD		1,505	349	19%	1,854
WEST MARION COMMUINITY HOSPTIAL LAB		1,621	178	10%	1,799
WEST PALM HOSPITAL LAB		1,516	272	15%	1,788
LEON MEDICAL CENTERS LLC		1,341	420	24%	1,761
MEMORIAL HOSPITAL- MIRAMAR	10	1,569	139	8%	1,718
ST PETERSBURG GENERAL HOSPITAL		1,227	454	27%	1,681
SOUTH SEMINOLE HOSPITAL LABORATORY		1,610	67	4%	1,677
MEMORIAL HOSPITAL MICRO		1,456	194	12%	1,650
UHEALTH CORAL GABLES/LENNAR MED CTR		1,531	79	5%	1,610
QUEST DIAGNOSTICS LENEXA	10	1,456	121	8%	1,587
FULGENT DIAGNOSTICS	57	1,386	131	8%	1,574
MEASE DUNEDIN HOSPITAL	4	1,410	158	10%	1,572
CITRUS MEMORIAL HOSPITAL LABORATORY		1,491	74	5%	1,565
QUEST DIAGNOSTICS - ATLANTA	1	1,350	211	14%	1,562
LEE HEALTH COCONUT POINT CLINICAL LAB	1	1,239	300	19%	1,540
FLORIDA HOSPITAL FISH MEMORIAL		1,271	263	17%	1,534
OPTEO LABORATORY		1,503	29	2%	1,532
BAPTIST NORTH EMERGENCY CENTER		1,082	436	29%	1,518
HIALEAH HOSPITAL	3	1,114	380	25%	1,497

Data through Aug 2, 2020 verified as of Aug 3, 2020 at 09:25 AM

Data in this report are provisional and subject to change.

OVEDO MEDICAL CENTER 1.245 2.37 1.6% 1.485 FORT WALTON BEACH MEDICAL CENTER 1.289 1.38 1.148 MEMORAL MORTAL PEMBRONE 3 1.242 1.81 1.481 ALL CHILDERNS MOSPITAL LAB 1.337 1.217 1.217 1.407 DECTORS MOSPITAL DE SAMASOTA CLINICAL LABORATORY 1.212 1.49 1.335 1.335 ST VINCENTS MEDICAL CENTER - SOLTHSIDE 1.337 2.62 2.53 1.335 ST VINCENTS MEDICAL CENTER - SOLTHSIDE 1.042 2.20 1.74 1.225 CLEVELAND CLINIC MARTIN NORTH HOSPITAL 1.042 2.20 1.74 1.225 SUTIS ALVINCAL 1.041 1.00 .74 1.225 1.224 SUTIS ALVINCAL 1.078 1.122 1.43 1.245 CLEVELAND CLINIC MARTIN NORTH HOSPITAL 1.041 1.00 .74 1.225 SUTIS ALVINCAL 1.012 1.035 1.122 1.435 1.245 CLEVELAND CLINIC MARTIN NORTH HOSPITAL 1.004 1.60 1.245 1.645 </th <th>Reporting lab</th> <th>Inconclusive</th> <th>Negative</th> <th>Positive</th> <th>Percent positive</th> <th>Total</th>	Reporting lab	Inconclusive	Negative	Positive	Percent positive	Total
FORT WALTON BEACH LEWICAL CENTER 1289 1294 1294 1294 141 1295 14471 MEMORIAL HOSPITAL LAB 1333 110 75 14473 CLEWLEND CLING TRADRONK HOSPITAL 1237 1157 1295 14404 DOCTORS HOSPITAL LOS SARSOTA CLINICAL LABORATORY 1212 1213 1216 1435 1206 JAMIS OF PAADENH HOSPITAL 1307 262 228 1,333 1216 1,335 1206 1,335 1207 1,335 1207 1,335 1,242 1,335 1,242 1,242 1,335 1,242 1,242 1,335 1,242 1,245 1,242 1,245 1,242 1,245 1,242 1,245 1,242 1,245 1,242 1,245 1,245 1,242 1,245 1,242 1,245 1,245 1,242 1,245 <td>BIOCERNA LABS</td> <td>86</td> <td>1,013</td> <td>390</td> <td>26%</td> <td>1,489</td>	BIOCERNA LABS	86	1,013	390	26%	1,489
NEMORAL HOSPITAL PEMBROKE 3 1.294 181 1.2% 1.478 ALL CHILDRENS HOSPITAL LAB 1.33 110 7% 1.473 ALL CHILDRENS HOSPITAL LAB 1.237 167 12% 1.404 DOCTORS HOSPITAL OF SARASOTA CLINICAL LABORATORY 1.212 149 11% 1.361 PALMS OF PASABENA HOSPITAL 1.232 249 1.333 105 7.52 1.733 ST VINCENTS MEDICAL CENTER - SOLITHSIDE 1.042 210 17% 1.252 CLEVELAND CLINICAL MORTH HOSPITAL 1.016 19% 1.246 CLINICORE LABS 1.017 1.262 1114 110 9% 1.220 CLINICORE LABS 1.012 88 7% 1.200 11% 1.200 SOLTH BAY HOSPITAL MORO 197 194 17% 1.120 SOLTH BAY HOSPITAL MORO 197 117 1.14 110 9% 1.200 SOLTH BAY HOSPITAL MORO 10107 1114 110 9% 1.200 1.161	OVIEDO MEDICAL CENTER		1,245	237	16%	1,482
ALL CHILDRENS HOSPITAL LAB 1.363 110 7% 1.473 CLEVELAD CLINC TRADITON HOSPITAL 1.212 149 11% 1.361 DOCTORS HOSPITAL OF SARADIC CUINCAL LABORATORY 1.135 200 15% 1.335 ST VINCENTS MEDICAL CENTER - SOUTHSIDE 1.307 26 2% 1.335 ST VINCENTS MEDICAL CENTER - SOUTHSIDE 1.042 210 17% 1.252 RAULERSON HOSPITAL 1.042 210 17% 1.252 CLEVELADO CLINC MARTIN NORTH HOSPITAL 1.042 210 17% 1.262 CLINCORE LABS 1.112 108 1% 1.200 SOUTH BAY HOSPITAL MIGRO 979 194 17% 1.200 SOUTH BAY HOSPITAL MIGRO 107 1.5% 1.200 SOUTH BAY HOSPITAL MIGRO 108 13% 1.112 PUTAMO COMMUNTY MEDICAL CENTER 1.112 32 3% 1.114 PHYSICHANS REGIONAL MEDICAL CENTER 1 185 269 27% 1.004 MIGRO MERGIONAL MEDICAL CENTER 1 185 1.056 1.057 1.057 1.054	FORT WALTON BEACH MEDICAL CENTER		1,289	192	13%	1,481
CLEVELAND CLINIC TRADITION HOSPITAL 1.237 1.67 1.248 1.404 DACTORS HOSPITAL, DE SARASOTA CLINICAL LABORATORY 1.213 1.200 1.58 1.335 PAUNS OF RASORIAL, DE SARASOTA CLINICAL LABORATORY 1.135 200 158 1.335 ST VINCENT'S MEDICAL CENTER - SOUTHSIDE 1.307 26 2% 1.333 VISTA CLINICAL 747 532 42% 1.2750 RALLERSON HOSPITAL 1.042 210 17% 1.1252 CLEVELAND CLINIC MARTIN NORTH HOSPITAL 1.078 188 13% 1.246 CUNICORE LLASS 1.112 38 174 1.123 38 1.246 CUNICORE LLASS 1.112 310 14% 1.124 316 1.412 SOUTH BAY HOSPITAL MICRO 1.044 1.040 1.64 1.124 318 1.124 SOUTH BAY HOSPITAL MICRO 1.041 1.057 1.55 5.37 5.52 5.05 1.054 MIGHT LE PERDATINE VISCOLAL CENTER 1.041 1.994 1.994 1.	MEMORIAL HOSPITAL PEMBROKE	3	1,294	181	12%	1,478
DOCTORS HOSPITAL OF SARASOTA CLINICAL LABORATORY 1.212 149 113 1.361 PALMS OF PASADENA HOSPITAL 1.307 200 15% 1.335 ST VINCENTS BEDICAL CENTER - SOUTHSIDE 1.307 732 42% 1.279 RALLERSON HOSPITAL 1.078 138 13% 1.252 CLEVELAND CLINICAL 1.078 138 13% 1.2426 LOWER KEYS MEDICAL CENTER 1.111 100 9% 1.2262 CLEVELAND CLINICAL CENTER 1.111 100 9% 1.2262 SOUTH BAY HOSPITAL MICRO 1.112 88 7% 1.1200 SOUTH BAY HOSPITAL MICRO 1.010 1% 1.120 3% 1.144 PHYSICIANS REGIONAL MEDICAL CENTER 1.001 1% 1.121 32 3% 1.144 PHYSICIANS REGIONAL MEDICAL CENTER 1.004 1 936 170 1.054 1.010 BATTOM REGIONAL MEDICAL CENTER 1.0167 1.036 1.037 1.020 1.014 UPUTMAY COMMINITY MEDICAL CENTER 1 1.035 1.057 1.020 1.057 BAT	ALL CHILDREN'S HOSPITAL LAB		1,363	110	7%	1,473
PALMS OF PASADENA HOSPITAL 1,135 200 15% 1,335 ST VINCENT'S MEDICAL CENTER - SOUTHSIDE 1,37 7.6 2% 1,233 NERA CLINICAL 7.47 532 42% 1,279 NERA CLINICAL REVENTS MEDICAL CENTER 1.042 210 17% 1,262 CLEVELAND CLINIC MARTIN NORTH HOSPITAL 1.078 1.68 13% 1,224 CUNCORE LASCIENTER 1.112 88 7% 1,2200 SOUTH BAY HOSPITAL MICRO 979 1.94 1.7% 1,173 PUTMAM COMMUNITY MEDICAL CENTER 1.001 160 1.4% 1,164 ANNE BATES LECH EVE HOSPITAL, ARLEH MICROBIOLOGY LABORATORY 1.112 28 7% 1,107 NIGHT LITE PEDIATRICS 1 936 170 15% 1,107 NIGHT LITE PEDIATRICS 1 937 552 505 1,092 QUEST DIAGNOSTICS - MIRAMAR 6 303 783 72% 1,092 MERICAN HEGIONAL MEDICAL CENTER 1 104 15% 1,074	CLEVELAND CLINIC TRADITION HOSPITAL		1,237	167	12%	1,404
ST WINCENTS MEDICAL CENTER - SOUTHSIDE 1.307 26 2% 1,333 VISTA CLINICAL 747 52 42% 1,273 NELLERSON HOSPITAL 1.042 210 17% 1,242 CLEVELAND CLINIC MARTIN NORTH HOSPITAL 1.078 168 13% 1,246 LOWER KLYS MEDICAL CENTER 1.114 110 9% 1,220 SOUTH BAY HOSPITAL MICRO 979 194 17% 1,173 PUTNAM COMMUNITY MEDICAL CENTER 1.004 160 14% 1,164 ANNE BATES LEACH EVE HOSPITAL/ ABLEH MICROBIOLOGY LABORATORY 1.112 23 % 1,121 BARTOW REGIONAL MEDICAL CENTER 1 936 170 15% 1,107 NIGH TUF PEDATRICS 799 295 27% 1,094 QUEST DIAGNOSTICS - MIRAMAR 6 303 733 72% 1,092 PA CUINCAL, LLC 14 899 115 1,5% 1,077 BICT MICRAL LLA SASORATORY 929 113 11% 1,042 TWINCALL LC 14 898 8% 1,063 BO	DOCTORS HOSPITAL OF SARASOTA CLINICAL LABORATORY		1,212	149	11%	1,361
VISTA CLINICAL 747 532 42% 1,279 RAULERSON HOSPITAL 1,042 210 17% 1,252 CLEVELAND CLINIC MARTIN NORTH HOSPITAL 1078 168 13% 1,246 LOWER KEYS MEDICAL CENTER 1,114 110 9% 1,224 CLINICORE LABS 1,112 88 7% 1,200 SOUTH BAY HOSPITAL MICRO 979 194 17% 1,117 JUTAM COMMUNITY MEDICAL CENTER 1004 160 14% 1,164 ANNE BATES LEACH EYE HOSPITAL/ ABLEH MICROBIOLOGY LABORATORY 1,112 32 3% 1,114 PHYSICIAL MEDICAL CENTER 1 851 269 24% 1,107 NIGHT LITE PEDIATICIS 799 295 27% 1,004 AMERICAN HEALTH ASSOCIATES 5 537 562 50% 1,034 QUEST DIAGNOSTICS - MIRIMAR 6 303 783 72% 1,057 BETHEDA HOSPITAL 943 88 8% 1,032 1,042 DIGH LITE PEDIATINCS 943 88 8% 1,032 DIG	PALMS OF PASADENA HOSPITAL		1,135	200	15%	1,335
RAULERSON HOSPITAL 1042 210 17% 1,252 CLEVELAND CLINIC MATTIN NORTH HOSPITAL 1078 188 13% 1,226 LOWER KEYS MEDICAL CENTER 1.112 188 7% 1,200 SOUTH EAY HOSPITAL MICRO 979 194 17% 1,113 PUTNAM COMMUNITY MEDICAL CENTER 1.041 100 14% 1,114 ANNE BATES LEACH EYE HOSPITAL/ ABLEH MICROBIOLOGY LABORATORY 1.112 32 3% 1,114 PHYSICANS REGIONAL MEDICAL CENTER 1 936 170 15% 1,107 NIGHT LIFE PEDATRICS 799 295 27% 1,094 QUEST DIAGNOSTICS - MIRAMAR 6 303 783 72% 1,092 P4 CLINICAL, LLC 14 899 161 15% 1,074 BMCT MOREULA DIBGROSTICS - MIRAMAR 931 88 8% 1,062 QUEST DIAGNOSTICS - MIRAMAR 933 82 8% 1,062 QUEST DIAGNOSTICS - MIRAMAR 933 88 8% 1,062 QUEST DIAGNOSTICS - MIRAMAR 933 82 8% 9,056 </td <td>ST VINCENT'S MEDICAL CENTER - SOUTHSIDE</td> <td></td> <td>1,307</td> <td>26</td> <td>2%</td> <td>1,333</td>	ST VINCENT'S MEDICAL CENTER - SOUTHSIDE		1,307	26	2%	1,333
CLEVELAND CLINIC MARTIN NORTH HOSPITAL 1,078 168 13% 1,246 LOWER KEYS MEDICAL CENTER 1,114 110 9% 1,220 CUINICORE LABS 1,112 88 7% 1,1173 PUTNAM COMMUNITY MEDICAL CENTER 1,004 160 14% 1,1164 ANNE BARTES LEACH EYE HOSPITAL/ ABLEH MICROBIOLOGY LABORATORY 1,112 32 3% 1,1414 PHYSICIANS REGIONAL MEDICAL CENTER 1 935 170 15% 1,107 BARTOW REGIONAL MEDICAL CENTER 1 935 170 15% 1,094 AMERICAN HEALTH ASSOCIATES SOLITES 1 935 170 1,092 VIGUEST DIASNOSTICS MIRAMAR 6 303 783 1,092 P4 CLINICAL, LLC 14 899 161 15% 1,074 BMET MOJECULER DIAGNOSTICS SOLITES 1,084 1,082 1,092 1,057 BETHESDA HOSPITAL MEST 929 113 11% 1,042 UININ CITES HOSPITAL MEST 929 113 1,042 1,045	VISTA CLINICAL		747	532	42%	1,279
LOWER KEYS MEDICAL CENTER 1,114 110 9% 1,224 CLINICORE LARS 1,112 88 7% 1,200 SOUTH BAY HOSPITAL MICRO 979 194 17% 1,114 PUTNAM COMMUNITY MEDICAL CENTER 1,004 160 14% 1,114 ANNE BATES LEACH EYE HOSPITAL/ ABLEH MICROBIOLOGY LABORATORY 1,112 32 3% 1,114 PHYSICIANS REGIONAL MEDICAL CENTER - COLLIER BLYD 1 851 269 24% 1,107 NIGHT LITE PEDIATICS 1936 170 15% 1,107 MIGHT LITE PEDIATICS 199 295 27% 1,094 QUEST DIAGNOSTICS - MIRAMAR 6 303 783 72% 1,094 QUEST DIAGNOSTICS - MIRAMAR 6 303 783 72% 1,094 QUEST DIAGNOSTICS - MIRAMAR 6 303 783 1,074 1,075 BETHESDA HOSPITAL 929 113 11% 1,042 1,014 WICM TIBE HOSPITAL 948 88 8% 1,014 SUN OTTES HOSPITAL 929 113 11% 1,0	RAULERSON HOSPITAL		1,042	210	17%	1,252
CLINICORE LABS 1.112 88 7% 1.200 SOUTH BAY HOSPITAL MICRO 979 194 17% 1.173 PUTNAM COMMUNITY MEDICAL CENTER 1.001 160 14% 1.164 ANNE BATES LEACH EYE HOSPITAL/ ABLEM MICROBIOLOGY LABORATORY 1.112 32 3% 1.114 PHYSICIANS REGIONAL MEDICAL CENTER 1 36 170 15% 1.107 NIGHT LIFE PEDIATRICS 799 295 27% 1.0094 QUEST DIAGNOSTICS - MIRAMAR 6 303 783 72% 1.092 P4 CLINICAL, LLC 14 899 161 15% 1.074 BMCT MOREGUAL ABDRATORY 292 131 11% 1.042 BMCT MOREGUAL LABCRATORY 929 13 11% 1.042 DIMIS	CLEVELAND CLINIC MARTIN NORTH HOSPITAL		1,078	168	13%	1,246
SOUTH BAY HOSPITAL MICRO 979 194 17% 1,173 PUTNAM COMMUNITY MEDICAL CENTER 1,004 160 14% 1,164 ANNE BATES LEACH EYE HOSPITAL/ ABLEH MICROBIOLOGY LABORATORY 1,112 32 3% 1,144 PHYSICIANS REGIONAL MEDICAL CENTER 1 936 170 15% 1,107 NIGHT LITE PEDIATRICS 799 295 27% 1,094 AMERICAN HEALTH ASSOCATES 5 537 552 50% 1,094 QUEST DIAGNOSTICS - MIRAMAR 6 303 783 72% 1,094 QUEST DIAGNOSTICS - MIRAMAR 6 303 783 72% 1,094 P4 CLINICAL, LLC 14 899 161 15% 1,075 BETHESDA HOSPITAL MEST 929 113 11% 1,042 TWIN CITIES HOSPITAL 948 88 8% 1,036 ADVENTHENTH OCAL ALBORATORY 913 82 8% 1,036 SUNNERGY LABORATORY 913 82 8% 976 551 GUTHES HOSPITAL 914 46 951 977 <td>LOWER KEYS MEDICAL CENTER</td> <td></td> <td>1,114</td> <td>110</td> <td>9%</td> <td>1,224</td>	LOWER KEYS MEDICAL CENTER		1,114	110	9%	1,224
PUTNAM COMMUNITY MEDICAL CENTER 1,004 160 14% 1,164 ANNE BATES LEACH EYE HOSPITAL/ ABLEH MICROBIOLOGY LABORATORY 1,112 32 3% 1,144 PHYSICIANS REGIONAL MEDICAL CENTER - COLLIER BLVD 1 851 269 24% 1,121 BARTOW REGIONAL MEDICAL CENTER - COLLIER BLVD 1 936 170 15% 1,107 INGHT LIF PEDIATRICS 799 295 27% 1,094 AMERICAN HEALTH ASSOCIATES 5 537 552 50% 1,094 QUEST DIAGNOSTICS - MIRAMAR 6 303 783 72% 1,092 P4 CLINCAL, LLC 14 899 161 15% 1,074 BMCT Molecular Diagnostics Subsection 846 211 20% 1,057 BMCT MOLECULA LABORATORY 948 88 8% 1,042 TWIN CITIES HOSPITAL 948 88 8% 1,036 ADVENTHEALTH OCALA LABORATORY 831 187 18% 1,042 TWIN CITIES HOSPITAL 948 885	CLINICORE LABS		1,112	88	7%	1,200
ANNE BATES LEACH EYE HOSPITAL/ ABLEH MICROBIOLOGY LABORATORY 1.112 32 3% 1,144 PHYSICIANS REGIONAL MEDICAL CENTER - COLLIER BLVD 1 851 269 24% 1,121 BATROW REGIONAL MEDICAL CENTER - COLLIER BLVD 1 986 170 15% 1,107 NIGHT LITE PEDIATRICS 799 295 27% 1,094 AMERICAN HEALTH ASSOCIATES 537 552 50% 1,094 QUEST DIAGNOSTICS - MIRAMAR 6 303 783 72% 1,092 P4 CLINCAL, LLC 14 899 161 15% 1,074 BMCT Molecular Diagnostics Subsection 846 211 20% 1,057 BETHESDA HOSPITAL 948 88 8% 1,036 ADVENTHEALTH OCALA LABORATORY 831 187 18% 1,042 TWIN CITES HOSPITAL 948 88 8% 1,036 ADVENTHEALTH OCALA LABORATORY 831 187 18% 1,042 VINC RISCIENTIFIC 2 603 346 36% 951 ORLANDO VA MEDICAL CENTER 10 73 <t< td=""><td>SOUTH BAY HOSPITAL MICRO</td><td></td><td>979</td><td>194</td><td>17%</td><td>1,173</td></t<>	SOUTH BAY HOSPITAL MICRO		979	194	17%	1,173
PHYSICIANS REGIONAL MEDICAL CENTER - COLLIER BLVD 1 851 269 24% 1,121 BARTOW REGIONAL MEDICAL CENTER 1 936 170 15% 1,107 NIGHT LITE PEDIATRICS 799 295 27% 1,094 AMERICAN HEALTH ASSOCIATES 5 537 552 50% 1,094 QUEST DIAGNOSTICS - MIRAMAR 6 303 783 72% 1,092 P4 CLINCAL, LLC 14 899 161 15% 1,074 BMCT Molecular Diagnostics Subsection 846 211 20% 1,074 BMCT Molecular Diagnostics Subsection 846 211 20% 1,074 BMCT Molecular Diagnostics Subsection 846 211 20% 1,074 BMCT Molecular Diagnostics Subsection 848 8% 1,064 BOSTON HEAR TORIES 929 113 11% 1,042 Twin OTTES HOSPITAL 948 88 8% 1,038 BOSTON HEART DIAGNOSTICS CORP 913 82 8% 995 LMHS 91 15 85% 961 972	PUTNAM COMMUNITY MEDICAL CENTER		1,004	160	14%	1,164
BARTOW REGIONAL MEDICAL CENTER 1 936 170 15% 1,107 NIGHT LITE PEDIATRICS 799 295 27% 1,094 AMERICAN HEALTH ASSOCIATES 5 537 552 50% 1,094 QUEST DIAGNOSTICS - MIRAMAR 6 303 783 72% 1,092 P4 CLINICAL, LLC 14 899 161 15% 1,075 BETHESDA HOSPITAL WEST 929 113 11% 1,042 TWIN CITIES HOSPITAL 948 88 8% 1,036 ADVENTHEALTH OCALA LABORATORY 831 187 18% 1,018 BOSTON HEART DIAGNOSTICS CORP 913 82 8% 976 SYNERGY LABORATORIES 901 75 8% 976 SYNERGY LABORATORIES 2 904 66 7% 972 VIKOR SCIENTIFIC 2 904 66 7% 972 VIKOR SCIENTIFIC 1 762 122 14% 885 GULF BREEZE HOSPIT	ANNE BATES LEACH EYE HOSPITAL/ ABLEH MICROBIOLOGY LABORATORY		1,112	32	3%	1,144
NIGHT LITE PEDIATRICS 799 295 27% 1,094 AMERICAN HEALTH ASSOCIATES 5 537 552 50% 1,094 QUEST DIAGNOSTICS - MIRAMAR 6 303 783 72% 1,092 P4 CLINICAL, LLC 14 899 161 15% 1,074 BMCT Molecular Diagnostics Subsection 846 211 20% 1,057 BETHESDA HOSPITAL 929 113 11% 1,042 ADVENTHEALTH OCALA LABORATORY 831 187 18% 1,018 BOSTON HEART DIAGNOSTICS CORP 913 82 8% 995 LMHS 901 75 8% 976 SYNERGY LABORATORIES 901 75 8% 976 SYNERGY LABORATORIES 2 904 66 7% 972 VIKOR SCIENTIFIC 2 603 346 36% 951 LAKESIDE MEDICAL CENTER 853 96 10% 949 HIGHLANDS REGIONAL MEDICAL CENTER 693 313 16% 826 GULF BREEZE HOSPITAL LAB 1	PHYSICIANS REGIONAL MEDICAL CENTER - COLLIER BLVD	1	851	269	24%	1,121
AMERICAN HEALTH ASSOCIATES 5 537 552 50% 1,094 QUEST DIAGNOSTICS - MIRAMAR 6 303 783 72% 1,092 P4 CLINICAL, LLC 14 899 161 15% 1,074 BMCT Molecular Diagnostics Subsection 846 211 20% 1,057 BETHESDA HOSPITAL WEST 929 113 11% 1,042 TWIN CITIES HOSPITAL 948 88 8% 1,036 ADVENTHEALTH OCALA LABORATORY 831 187 18% 1,018 BOSTON HEART DIAGNOSTICS CORP 913 82 8% 995 SYNERGY LABORATORIES 2 904 66 7% 972 VIKOR SCIENTIFIC 2 603 346 36% 951 ORLANDO VA MEDICAL CENTER 853 96 10% 949 HIGHLANDS REGIONAL MEDICAL CENTER 693 313 16% 826 GUL BREEZE HOSPITAL LAB 1 733 115 14% 849 SACRED HEART- EMERALD COAST 693 133 16% 826 G	BARTOW REGIONAL MEDICAL CENTER	1	936	170	15%	1,107
QUEST DIAGNOSTICS - MIRAMAR 6 303 783 72% 1,092 P4 CLINICAL, LLC 14 899 161 15% 1,074 BMCT Molecular Diagnostics Subsection 846 211 20% 1,057 BETHESDA HOSPITAL WEST 929 113 11% 1,042 TWIN CTITES HOSPITAL 948 88 8% 1,036 ADVENTHEALTH OCALA LABORATORY 831 187 18% 1,018 BOSTON HEART DIAGNOSTICS CORP 913 82 8% 995 LMHS 901 75 8% 976 SYNERGY LABORATORIES 2 904 66 7% 972 VIKOR SCIENTIFIC 2 603 346 36% 951 ORLANDO VA MEDICAL CENTER 791 136 15% 927 LAKESIDE MEDICAL CENTER 609 304 33% 913 NONA SCIENTIFIC 609 304 33% 913 NONA SCIENTIFIC 1 762 122	NIGHT LITE PEDIATRICS		799	295	27%	1,094
P4 CLINICAL, LLC 14 899 161 15% 1,074 BMCT Molecular Diagnostics Subsection 846 211 20% 1,057 BETHESDA HOSPITAL WEST 929 113 11% 1,042 TWIN CITIES HOSPITAL 948 88 8% 1,016 ADVENTHEALTH OCALA LABORATORY 831 187 18% 1,018 BOSTON HEART DIAGNOSTICS CORP 913 82 8% 995 LMHS 901 75 8% 976 SYNERGY LABORATORIES 2 904 66 7% 972 VIKOR SCIENTIFIC 2 603 346 36% 951 ORLANDO VA MEDICAL CENTER 853 96 10% 949 HIGHLANDS REGIONAL MEDICAL CENTER 609 304 33% 913 NONA SCIENTIFIC 1 762 122 14% 849 GULF BREEZE HOSPITAL LAB 1 733 115 14% 849 SACRED HEART-EMERALD COAST 693 133 16% 826 FLORIDA HOSPITAL ORLANDO 775 <td< td=""><td>AMERICAN HEALTH ASSOCIATES</td><td>5</td><td>537</td><td>552</td><td>50%</td><td>1,094</td></td<>	AMERICAN HEALTH ASSOCIATES	5	537	552	50%	1,094
BMCT Molecular Diagnostics Subsection 846 211 20% 1,057 BETHESDA HOSPITAL WEST 929 113 11% 1,042 TWIN CITIES HOSPITAL 948 88 8% 1,036 ADVENTHEALTH OCALA LABORATORY 831 187 18% 1,018 BOSTON HEART DIAGNOSTICS CORP 913 82 8% 995 LMHS 901 75 8% 976 SYNERGY LABORATORIES 2 904 66 7% 972 VIKOR SCIENTIFIC 2 603 346 36% 951 ORLANDO VA MEDICAL CENTER 853 96 10% 949 HIGHLANDS REGIONAL MEDICAL CENTER 609 304 33% 913 NONA SCIENTIFIC 1 762 122 14% 855 QLIF BREEZE HOSPITAL LAB 1 733 115 14% 849 SACRED HEART-EMERALD COAST 693 133 16% 826 FLORIDA HOSPITAL CAL CONTY 775 23 3% 798 ST VINCENTS CLAY COUNTY 775 23	QUEST DIAGNOSTICS - MIRAMAR	6	303	783	72%	1,092
BETHESDA HOSPITAL WEST 929 113 11% 1,042 TWIN CITIES HOSPITAL 948 88 8% 1,036 ADVENTHEALTH OCALA LABORATORY 831 187 18% 1,018 BOSTON HEART DIAGNOSTICS CORP 913 82 8% 995 LMHS 901 75 8% 976 SYNERGY LABORATORIES 2 904 66 7% 972 VIKOR SCIENTIFIC 2 603 346 36% 951 ORLANDO VA MEDICAL CENTER 853 96 10% 9499 HIGHLANDS REGIONAL MEDICAL CENTER 791 136 15% 927 LAKESIDE MEDICAL CENTER 609 304 33% 913 NONA SCIENTIFIC 1 762 122 14% 885 GULF BREEZE HOSPITAL LAB 1 733 115 14% 849 SACRED HEART-EMERALD COAST 693 133 16% 826 FLORIDA HOSPITAL ORLANDO 775 23 3% 798 ST VINCENTS CLAY COUNTY 775 23 3%	P4 CLINICAL, LLC	14	899	161	15%	1,074
TWIN CITIES HOSPITAL 948 88 8% 1,036 ADVENTHEALTH OCALA LABORATORY 831 187 18% 1,018 BOSTON HEART DIAGNOSTICS CORP 913 82 8% 995 LMHS 901 75 8% 976 SYNERGY LABORATORIES 2 904 66 7% 972 VIKOR SCIENTIFIC 2 603 346 36% 951 ORLANDO VA MEDICAL CENTER 853 96 10% 9499 HIGHLANDS REGIONAL MEDICAL CENTER 791 136 15% 927 LAKESIDE MEDICAL CENTER 1 762 122 14% 885 GULF BREEZE HOSPITAL LAB 1 733 115 14% 849 SACRED HEART-EMERALD COAST 693 133 16% 826 FLORIDA HOSPITAL ORLANDO 775 23 3%	BMCT Molecular Diagnostics Subsection		846	211	20%	1,057
ADVENTHEALTH OCALA LABORATORY 831 187 18% 1,018 BOSTON HEART DIAGNOSTICS CORP 913 82 8% 995 LMHS 901 75 8% 976 SYNERGY LABORATORIES 2 904 66 7% 972 VIKOR SCIENTIFIC 2 603 346 36% 951 ORLANDO VA MEDICAL CENTER 853 96 10% 949 HIGHLANDS REGIONAL MEDICAL CENTER 791 136 15% 927 LAKESIDE MEDICAL CENTER 609 304 33% 913 NONA SCIENTIFIC 1 762 122 14% 885 GULF BREEZE HOSPITAL LAB 1 733 115 14% 849 SACRED HEART-EMERALD COAST 693 133 16% 826 6 64 3% 798 818 ST VINCENTS CLAY COUNTY 775 23 3% 798 818 765 ENGLEWOOD COMMUNITY HOSPITAL 6 400 350 46% 765 PWN HEALTH 4 508 236	BETHESDA HOSPITAL WEST		929	113	11%	1,042
BOSTON HEART DIAGNOSTICS CORP 913 82 8% 9955 LMHS 901 75 8% 976 SYNERGY LABORATORIES 2 904 66 7% 972 VIKOR SCIENTIFIC 2 603 346 36% 951 ORLANDO VA MEDICAL CENTER 2 603 346 36% 951 HIGHLANDS REGIONAL MEDICAL CENTER 853 96 10% 949 NONA SCIENTIFIC 609 304 33% 913 NONA SCIENTIFIC 1 762 122 14% 885 GULF BREEZE HOSPITAL LAB 1 733 115 14% 849 SACRED HEART-EMERALD COAST 693 133 16% 826 FLORIDA HOSPITAL ORLANDO 745 73 9% 818 ST VINCENTS CLAY COUNTY 775 23 3% 798 ENGLEWOOD COMMUNITY HOSPITAL 6 400 350 46% 756 PWN HEALTH 4 508 236 32% 748	TWIN CITIES HOSPITAL		948	88	8%	1,036
LMHS 901 75 8% 976 SYNERGY LABORATORIES 2 904 66 7% 972 VIKOR SCIENTIFIC 2 603 346 36% 951 ORLANDO VA MEDICAL CENTER 853 96 10% 949 HIGHLANDS REGIONAL MEDICAL CENTER 791 136 15% 927 LAKESIDE MEDICAL CENTER 791 136 15% 927 LAKESIDE MEDICAL CENTER 609 304 33% 913 NONA SCIENTIFIC 1 762 122 14% 885 GULF BREEZE HOSPITAL LAB 1 733 115 14% 849 SACRED HEART-EMERALD COAST 693 133 16% 826 FLORIDA HOSPITAL ORLANDO 745 73 9% 818 ST VINCENTS CLAY COUNTY 775 23 3% 798 ENGLEWOOD COMMUNITY HOSPITAL 6 400 350 46% 756 PWN HEALTH 4 508 236 32% 748	ADVENTHEALTH OCALA LABORATORY		831	187	18%	1,018
SYNERGY LABORATORIES 2 904 66 7% 972 VIKOR SCIENTIFIC 2 603 346 36% 951 ORLANDO VA MEDICAL CENTER 853 96 10% 949 HIGHLANDS REGIONAL MEDICAL CENTER 791 136 15% 927 LAKESIDE MEDICAL CENTER 609 304 33% 913 NONA SCIENTIFIC 609 304 33% 913 GULF BREEZE HOSPITAL LAB 1 762 122 14% 885 GULF BREEZE HOSPITAL OCAST 693 133 16% 826 FLORIDA HOSPITAL OCAST 745 73 9% 818 ST VINCENTS CLAY COUNTY 775 23 3% 798 ENGLEWOOD COMMUNITY HOSPITAL 6 400 350 46% 756 PWN HEALTH 4 508 236 32% 748	BOSTON HEART DIAGNOSTICS CORP		913	82	8%	995
VIKOR SCIENTIFIC 2 603 346 36% 951 ORLANDO VA MEDICAL CENTER 853 96 10% 949 HIGHLANDS REGIONAL MEDICAL CENTER 791 136 15% 927 LAKESIDE MEDICAL CENTER 609 304 33% 913 NONA SCIENTIFIC 1 762 122 14% 885 GULF BREEZE HOSPITAL LAB 1 733 115 14% 849 SACRED HEART-EMERALD COAST 693 133 16% 826 FLORIDA HOSPITAL ORLANDO 745 73 9% 818 ST VINCENTS CLAY COUNTY 775 23 3% 798 ENGLEWOOD COMMUNITY HOSPITAL 701 64 8% 765 ACCESSDX 6 400 350 46% 756 PWN HEALTH 4 508 236 32% 748	LMHS		901	75	8%	976
ORLANDO VA MEDICAL CENTER 853 96 10% 949 HIGHLANDS REGIONAL MEDICAL CENTER 791 136 15% 927 LAKESIDE MEDICAL CENTER 609 304 33% 913 NONA SCIENTIFIC 1 762 122 14% 885 GULF BREEZE HOSPITAL LAB 1 733 115 14% 849 SACRED HEART-EMERALD COAST 693 133 16% 826 FLORIDA HOSPITAL ORLANDO 745 73 9% 818 ST VINCENTS CLAY COUNTY 775 23 3% 798 ENGLEWOOD COMMUNITY HOSPITAL 6 400 350 46% 756 PWN HEALTH 4 508 236 32% 748	SYNERGY LABORATORIES	2	904	66	7%	972
HIGHLANDS REGIONAL MEDICAL CENTER 791 136 15% 927 LAKESIDE MEDICAL CENTER 609 304 33% 913 NONA SCIENTIFIC 1 762 122 14% 885 GULF BREEZE HOSPITAL LAB 1 733 115 14% 849 SACRED HEART-EMERALD COAST 693 133 16% 826 FLORIDA HOSPITAL ORLANDO 745 73 9% 818 ST VINCENTS CLAY COUNTY 775 23 3% 798 ENGLEWOOD COMMUNITY HOSPITAL 701 64 8% 765 ACCESSDX 6 400 350 46% 756 PWN HEALTH 4 508 236 32% 748	VIKOR SCIENTIFIC	2	603	346	36%	951
LAKESIDE MEDICAL CENTER 609 304 33% 913 NONA SCIENTIFIC 1 762 122 14% 885 GULF BREEZE HOSPITAL LAB 1 733 115 14% 849 SACRED HEART-EMERALD COAST 693 133 16% 826 FLORIDA HOSPITAL ORLANDO 745 73 9% 818 ST VINCENTS CLAY COUNTY 775 23 3% 798 ENGLEWOOD COMMUNITY HOSPITAL 701 64 8% 765 ACCESSDX 6 400 350 46% 756 PWN HEALTH 4 508 236 32% 748	ORLANDO VA MEDICAL CENTER		853	96	10%	949
NONA SCIENTIFIC 1 762 122 14% 885 GULF BREEZE HOSPITAL LAB 1 733 115 14% 849 SACRED HEART-EMERALD COAST 693 133 16% 826 FLORIDA HOSPITAL ORLANDO 745 73 9% 818 ST VINCENTS CLAY COUNTY 775 23 3% 798 ENGLEWOOD COMMUNITY HOSPITAL 701 64 8% 765 ACCESSDX 6 400 350 46% 756 PWN HEALTH 4 508 236 32% 748	HIGHLANDS REGIONAL MEDICAL CENTER		791	136	15%	927
GULF BREEZE HOSPITAL LAB 1 733 115 14% 849 SACRED HEART-EMERALD COAST 693 133 16% 826 FLORIDA HOSPITAL ORLANDO 745 73 9% 818 ST VINCENTS CLAY COUNTY 775 23 3% 798 ENGLEWOOD COMMUNITY HOSPITAL 701 64 8% 765 ACCESSDX 6 400 350 46% 756 PWN HEALTH 4 508 236 32% 748	LAKESIDE MEDICAL CENTER		609	304	33%	913
SACRED HEART-EMERALD COAST 693 133 16% 826 FLORIDA HOSPITAL ORLANDO 745 73 9% 818 ST VINCENTS CLAY COUNTY 775 23 3% 798 ENGLEWOOD COMMUNITY HOSPITAL 701 64 8% 765 ACCESSDX 6 400 350 46% 756 PWN HEALTH 4 508 236 32% 748	NONA SCIENTIFIC	1	762	122	14%	885
FLORIDA HOSPITAL ORLANDO 745 73 9% 818 ST VINCENTS CLAY COUNTY 775 23 3% 798 ENGLEWOOD COMMUNITY HOSPITAL 701 64 8% 765 ACCESSDX 6 400 350 46% 756 PWN HEALTH 4 508 236 32% 748	GULF BREEZE HOSPITAL LAB	1	733	115	14%	849
ST VINCENTS CLAY COUNTY 775 23 3% 798 ENGLEWOOD COMMUNITY HOSPITAL 701 64 8% 765 ACCESSDX 6 400 350 46% 756 PWN HEALTH 4 508 236 32% 748	SACRED HEART-EMERALD COAST		693	133	16%	826
ENGLEWOOD COMMUNITY HOSPITAL 701 64 8% 765 ACCESSDX 6 400 350 46% 756 PWN HEALTH 4 508 236 32% 748	FLORIDA HOSPITAL ORLANDO		745	73	9%	818
ACCESSDX 6 400 350 46% 756 PWN HEALTH 4 508 236 32% 748	ST VINCENTS CLAY COUNTY		775	23	3%	798
PWN HEALTH 4 508 236 32% 748	ENGLEWOOD COMMUNITY HOSPITAL		701	64	8%	765
	ACCESSDX	6	400	350	46%	756
WALGREEN CO 1 645 95 13% 741	PWN HEALTH	4	508	236	32%	748
	WALGREEN CO	1	645	95	13%	741
VISTA CLINICAL DIAGNOSTICS 365 361 50% 726	VISTA CLINICAL DIAGNOSTICS		365	361	50%	726
BAPTIST EMERGENCY CENTER OAKLEAF 589 124 17% 713	BAPTIST EMERGENCY CENTER OAKLEAF		589	124	17%	713
AVENTUS BIOLABS 1 380 326 46% 707	AVENTUS BIOLABS	1	380	326	46%	707
ACCESS MEDICAL LABORATORIES 246 424 63% 670	ACCESS MEDICAL LABORATORIES		246	424	63%	670

Data through Aug 2, 2020 verified as of Aug 3, 2020 at 09:25 AM

Data in this report are provisional and subject to change.

Reporting lab	Inconclusive	Negative	Positive	Percent positive	Total
CAPSTONE HEALTHCARE		437	218	33%	655
QUEST DIAGNOSTICS WOOD DALE	1	571	58	9%	630
MARINERS HOSPITAL		545	80	13%	625
UNIVERSITY OF MIAMI HOSPITAL & CLINICS	1	568	50	8%	619
BAPTIST HEALTH EMERGENCY CENTER COUNTRY WALK		504	114	18%	618
BAPTIST EMERGENCY CENTER CLAY		515	75	13%	590
PATHNOSTICS		50	525	91%	575
HEALTHQUEST ESOTERICS		105	446	81%	551
PATIENTS CHOICE LABORATORIES		178	370	68%	548
NCH HEALTHCARE SYSTEM MICROBIOLOGY LAB		1	536	100%	537
VAMC ORLANDO		296	238	45%	534
ORLANDO HEALTH		11	516	98%	527
LAB24 INC	1		526	100%	527
EGLIN AIRFORCE BASE LAB		478	38	7%	516
NONE		245	263	52%	508
EXACT SCIENCES LABORATORIES		463	40	8%	503
ADVANCE MEDICAL OF NAPLES			501	100%	501
LABCORP RTP	1	43	451	91%	495
UHEALTH DEERFIELD BEACH/UMSYLVESTER DEERFIELD BEACH LABORATORY	2	464	26	5%	492
BARDMOOR LABORATORY	1	427	62	13%	490
BIOREFERENCE LABORATORIES		31	439	93%	470
QUEST DIAGNOSTICS - IRVING	9	270	172	38%	451
LEE MEMORIAL HOSPITAL LAB			445	100%	445
TAMPA COMMUNITY HOSPITAL		291	152	34%	443
QUEST	3	86	352	80%	441
AVERO DIAGNOSTICS - IRVING		377	63	14%	440
MARTIN MEMORIAL HEALTH SYSTEMS LABORATORY		407	33	8%	440
PANCARE OF FLORIDA, INC			438	100%	438
LUMINUS DIAGNOSTICS		295	122	29%	417
NCH NORTHEAST		266	150	36%	416
SOUTHEAST ALABAMA MEDICAL CENT		372	35	9%	407
AVECINA MEDICAL OAKLEAF		158	226	59%	384
Assurance Scientific Laboratories		287	94	25%	381
QUEST DIAGNOSTICS NICHOLS INSTITUTE	5	351	16	4%	372
PATIENTS FIRST LAKE ELLA MEDICAL CENTER PA		268	99	27%	367
DESOTO MEMORIAL HOSPITAL CLINICAL LABORATORY	3	270	89	25%	362
NEW YORK STATE ELR - NORTH SHORE LONG ISLAND JEWISH HEALTH		330	23	7%	353
INFORM DIAGNOSTICS		349	2	1%	351
JACKSON HOSPITAL LAB		310	28	8%	338
MEMORIAL PEMBROKE 24/7 CARE CENTER		247	90	27%	337
CLARITY LABS		284	49	15%	333
MINUTECLINIC LLC #3703		284	38	12%	322
MARTIN MEMORIAL LABORATORY AT ST LUCIE WEST		275	46	14%	321
NEW YORK STATE ELR - LENCO MEDICAL LABORATORY		307	13	4%	320
DAVITA LABS		290	26	8%	316
PHYSICIANS STAT LAB		134	180	57%	314

Data through Aug 2, 2020 verified as of Aug 3, 2020 at 09:25 AM

Data in this report are provisional and subject to change.

Reporting lab	Inconclusive	Negative	Positive	Percent positive	Total
PATIENTS FIRST - MAHAN DRIVE		161	152	49%	313
APPLIED INGENUITY DIAGNOSTICS		281	28	9%	309
NEW YORK STATE ELR - NYU HOSPITALS CENTER CLINICAL LABORATORIES		293	11	4%	304
LABCORP		47	250	84%	297
PATIENT'S FIRST		3	292	99%	295
BIO COLLECTIONS INC	1	151	139	48%	291
JACKSON HOSPITAL CLINICAL LABORATORY		232	58	20%	290
NEW YORK STATE ELR - DEPARTMENT OF CLINICAL LABS		280	5	2%	285
UAB HIGHLANDS LABORATORY		283	2	1%	285
ECCOLAB GROUP	1	75	208	73%	284
LAB CORP	1	106	163	60%	270
HOLY CROSS HOSPITAL LABORATORY			259	100%	259
JAY HOSPITAL CLINICAL LABORATORY		192	56	23%	248
NORTH FLORIDA PEDIATRICS-TALLAHASSEE		226	20	8%	246
GENESIS REFERENCE LABORATORIES		1	234	100%	235
MAKO GENOMICS		218	12	5%	230
FLO-MEDILAB SERVICES		80	146	65%	226
EXPRESS GENE MOLECULAR DIAGNOSTIC LABORATORY		2	223	99%	225
THERADOC		150	75	33%	225
AVECINA MEDICAL SOUTHSIDE		134	84	39%	218
NCF DIAGNOSTICS & DNA TECHNOLOGIES	10	14	194	89%	218
MEDSCAN LABORATORY INC		136	76	36%	212
CORE DIAGNOSTIC LABORATORIES LLC		174	37	18%	211
FLORIDA LABORATORY ANALYSIS		52	158	75%	210
BIOCERNA LLC	8	153	48	23%	209
BAPTIST MD ANDERSON CANCER CENTER		209			209
VAMC WEST PALM LAB		5	196	98%	201
ADVENTHEALTH LAB			195	100%	195
TENNESSEE DOH - NASHVILLE	2	172	18	9%	192
HENDRY REGIONAL MEDICAL CENTER		2	189	99%	191
LABCORP TAMPA	1	17	173	91%	191
MILLENNIUM PATHOLOGY			189	100%	189
ST CLOUD REGIONAL MEDICAL CENTER		126	60	32%	186
MEDARBOR DIAGNOSTICS		1	183	99%	184
CURATIVE LABS		6	175	97%	181
UNKNOWN		13	165	93%	178
SUNRISE MEDICAL LABORATORIES		128	48	27%	176
AVECINA MEDICAL JULINGTON		86	87	50%	173
UNITED CLINICAL LABORATORY LLC		2	171	99%	173
FLAGLER HOSPITAL	4	17	151	88%	172
NEW YORK STATE ELR - NEW YORK PRESBYTERIAN HOSPITAL CUMC CLINICAL		158	13	8%	171
HOLMES REGIONAL MEDICAL CENTER		3	167	98%	170
NITE LITE PEDIATRICS		101	65	39%	166
PATHGROUP LABS LLC		90	74	45%	164
GENESIS MEDICAL LABORATORY MIAMI FL.		78	86	52%	164
ORLANDO VETERANS AFFAIRS MEDICAL CENTER		32	127	80%	159
ORLANDO VAMC		79	77	49%	156

Data through Aug 2, 2020 verified as of Aug 3, 2020 at 09:25 AM

Data in this report are provisional and subject to change.

NCH HEALTHCARE BONITA BAY PINES VAMC CLINICAL LABORATORY		100			
BAY PINES VAMC CLINICAL LABORATORY		103	53	34%	156
		3	151	98%	154
SANFORD REFERENCE LAB		150	4	3%	154
SMA SPECIALITY MEDICAL LAB		53	99	65%	152
NEW YORK STATE ELR - MOUNT SINAI LABORATORY		143	8	5%	151
AKESOGEN		137	11	7%	148
JAMES A. HALEY VETERANS MICRO LAB			147	100%	147
NEW YORK STATE ELR - NEW YORK HOSPITAL LABORATORIES	1	139	6	4%	146
LABTECH DIAGNOSTIC		83	60	42%	143
ASCEND CLINICAL		138	4	3%	142
FLORIDA HOSPITAL WAUCHULA		72	68	49%	140
VETERANS AFFAIRS MEDICAL CENTER LAB		1	139	99%	140
BUREAU OF CLINICAL LABORATORIES		117	22	16%	139
UAB UNIVERSITY OF ALABAMA HOSPITAL LAB		130	6	4%	136
NEO GENOMICS - FORT MYERS	1	131	4	3%	136
QUALITOX LABORATORIES		96	38	28%	134
GESSLER CLINIC			132	100%	132
MEMPHIS PATHOLOGY LABORATORY	1	124	5	4%	130
BMHSI-AEL MICROBIOLOGY LABORATORY	2	102	24	19%	128
MOLECULAR INFECTIOUS DISEASES		123	3	2%	126
C.W. BILL YOUNG VA MEDICAL CENTER		4	122	97%	126
MAVERICK LABS		48	77	62%	125
ASSOCIATED PATHOLOGISTS, LLC		88	35	28%	123
WUESTHOFF REF LABORATORY			122	100%	122
PREMIER MEDICAL LABORATORY SERVICES			122	100%	122
ACUTIS DIAGNOSTICS	1	96	23	19%	120
MILLENNIUM PATHOLOGY/MICROBIOLOGY LABORATORY			120	100%	120
LEHIGH REGIONAL MEDICAL CENTER LAB		105	15	13%	120
ADVENT HEALTH DAYTONA		1	114	99%	115
PALM BEACH COUNTY HEALTH DEPT LAB		112	2	2%	114
ASAP LAB LLC		90	23	20%	113
NEW YORK STATE ELR - ENZO CLINICAL LABS INC		112	1	1%	113
ALLIED HEALTH FORT PIERCE		112			112
VAMC BAY PINES		1	110	99%	111
INTEGRATED REGIONAL LABORATORIES		99	12	11%	111
LEON MEDICAL CENTER		7	102	94%	109
MILLENNIUM LAB SERVICES			106	100%	106
PHAROS HEALTH		33	73	69%	106
MEDICAL DIAGNOSTICS LABORATORIES, INC		17	89	84%	106
SANTA ROSA MEDICAL CENTER		1	103	99%	104
CENTRA CARE		1	103	99%	104
FLORIDA WOMAN CARE LABORATORY LLC		88	16	15%	104
HOLIDAY CVS LLC DBA CVS PHARMACY #5154		97	5	5%	102
FLORIDA HOSPITAL HEARTLAND MED CTR LAKE PLACID		70	30	30%	100
TEMPUS CLINICAL LABORATORY		86	13	13%	99
ROSEN MEDICAL CENTER		88	10	10%	98
UR MEDICINE LABS- CENTRAL LABORATORY		96	2	2%	98

Data through Aug 2, 2020 verified as of Aug 3, 2020 at 09:25 AM

Data in this report are provisional and subject to change.

Reporting lab	Inconclusive	Negative	Positive	Percent positive	Total
STEWARD REFERENCE LABORATORY			97	100%	97
CURATIVE LABS INC		12	85	88%	97
SPARROW HEALTHCARE		1	96	99%	97
ST JUDE CHILDREN'S RESEARCH HOSPITAL		84	11	12%	95
IRL MARKET LAB		60	34	36%	94
DIAGNOSTIC SOLUTIONS		3	90	97%	93
MICROGEN DX		1	91	99%	92
USAFSAM/PHE		23	69	75%	92
TALLAHASSEE PRIMARY CARE ASSOCIATES		83	8	9%	91
BAPTIST HEALTH SOUTH FLORIDA		4	86	96%	90
GENETWORKX		15	72	83%	87
CENTRACARE		1	85	99%	86
AMELIA URGENT CARE		4	81	95%	85
MARTIN MEMORIAL MEDICAL CENTER LAB		12	71	86%	83
LABCORP BURLINGTON (LPP)		23	58	72%	81
AMERICAN PATHOLOGY PARTNERS		79	1	1%	80
ARCPOINT LABS - FORT MYERS		39	37	49%	76
SACRED HEART HOSPITAL ON THE GULF		35	38	52%	73
FLORIDA COMMUNITY HEALTH CENTERS INC			72	100%	72
MAYO CLINIC LABS - ROCHESTER MAIN CAMPUS		71	1	1%	72
ADVENTHEALTH CENTRA CARE OVIEDO		21	50	70%	71
VAMC LAKE CITY		51	20	28%	71
AVERO DIAGNOSTICS		51	19	27%	70
GARCIA CLINICAL LABORATORY		1	69	99%	70
Highlands Regional Hospital		63	6	9%	69
HEALTH FIRST-HOLMES REGIONAL			68	100%	68
FAST TRACK URGENT CARE CENTER			68	100%	68
ARCPOINT LABS OF WEST PALM BEACH			67	100%	67
REAL DIAGNOSTIC	1	40	26	39%	67
CENTRAL FLORIDA HEALTH CARE		46	21	31%	67
PACIFIC ANALYTICS			67	100%	67
QPS, LLC		66	1	1%	67
AEL- MEMPHIS		17	50	75%	67
HOLY CROSS HOSPITAL		1	65	98%	66
ORLANDO VA PALMS		2	60	97%	62
EUROFINS NTD, LLC		49	13	21%	62
DAVITA LABORATORY SERVICES		48	14	23%	62
VA MEDICAL CENTER		7	54	89%	61
PRIVA PATH LABS			61	100%	61
HOSPITAL FOR SPECIAL SURGERY		57	1	2%	58
FINLAY CLINICAL LABORATORY		24	34	59%	58
GENE BY GENE			56	100%	56
BAYFRONT HEALTH BROOKSVILLE			56	100%	56
NAVY HOSPITAL			55	100%	55
BROWARD HEALTH MEDICAL CENTER		1	53	98%	54
TOM LEE COMMUNITY HEALTH CENTER		3	50	94%	53
NEW YORK STATE ELR - WADSWORTH HEALTH CENTER		50	3	6%	53

Data through Aug 2, 2020 verified as of Aug 3, 2020 at 09:25 AM

Data in this report are provisional and subject to change.

Reporting lab	Inconclusive	Negative	Positive	Percent positive	Total
VAMC GAINESVILLE		2	51	96%	53
BAYCARE HEALTH SYSTEM		1	51	98%	52
MID-FLORIDA PATHOLOGY		30	21	41%	51
SARASOTA CO. HEALTH DEPT # 58		40	11	22%	51
MORTON PLANT HOSPITAL/LAB		1	50	98%	51
MILLENIUM PHYSICIANS GROUP			49	100%	49
MORTON PLANT HOSPITAL			49	100%	49
P4 DIAGNOSTIX LABORATORY NETWORK		1	48	98%	49
INTEGRITY LABORATORIES			49	100%	49
CLINICAL REFERENCE LABORATORY		44	4	8%	48
BAYCARE LAB		1	47	98%	48
ARTHREX MEDICAL CENTER		28	20	42%	48
HURLBURT FIELD CLINIC		23	24	51%	47
NEW YORK STATE ELR - EMPIRECITY LABORATORIES		39	7	15%	46
H LEE MOFFITT CANCER CENTER MICRO		46			46
VHA PUBLIC HEALTH REFERENCE LABORATORY- PALO ALTO		27	19	41%	46
BIOREFERENCE LABORATORY		1	44	98%	45
DYNAMIC MEDICAL USA			45	100%	45
REFUAH HEALTH CENTER LABORATORY		45			45
SOLARIS DIAGNOSTICS		2	42	95%	44
SMA MEDICAL LABORATORY		8	35	81%	43
USA HEALTH UNIVERSITY HOSPITAL CLINICAL LABORATORY		42	1	2%	43
QUEST TAMPA (NEW YORK ELR)		34	9	21%	43
AMELIA EXPRESS CARE		2	41	95%	43
QUEST DIAGNOSTICS-N ST PETERSBURG-5TH			42	100%	42
FLORIDA CLINICAL LABORATORY-BIOREFERENCE LABORATORIES		2	39	95%	41
PROVIDENCE HOSPITAL LABORATORY		40	1	2%	41
EAST MANATEE FAMILY	1		39	98%	40
DEPARTMENT OF VETERANS AFFAIRS JAMES A. HALEY VETERANS HOSPITAL			40	100%	40
FISHERMENS HOSPITAL CLINICAL LAB		37	2	5%	39
EGLIN REGIONAL MEDICAL CENTER		4	35	90%	39
325TH MEDICAL GROUP			39	100%	39
FLORIDA HOSPITAL NEW SMYRNA		4	35	90%	39
ALL CHILDREN'S HOSPITAL/LAB			38	100%	38
BAYFRONT HEALTH ER PINELLAS PARK		18	20	53%	38
RCA LABORATORY SERVICES, LLC		8	30	79%	38
AMERICAN RESEARCH LABS		1	37	97%	38
ADVENT HEALTH CENTRA CARE LONGWOOD			38	100%	38
NEW YORK STATE ELR - KALEIDA HEALTH CENTER FOR LABORATORY		33	4	11%	37
ADVENT HEALTH CENTRA CARE: WATERFORD LAKES		3	34	92%	37
FULGENT GENETICS	1	18	16	46%	35
ST. CLOUD MEDICAL GROUP		35			35
IRL		4	31	89%	35
NEW PLANT CITY FAMILY CARE		12	23	66%	35
LAB CORP RTP	1	2	31	91%	34
CAREMOUNT MEDICAL - PATHOLOGY		34			34
DESOTO MEMORIAL HOSPITAL LAB		-	33	100%	33
					00

Data through Aug 2, 2020 verified as of Aug 3, 2020 at 09:25 AM

Data in this report are provisional and subject to change.

Reporting lab	Inconclusive	Negative	Positive	Percent positive	Total
ALLSOUTH URGENT CARE			33	100%	33
GENPATH			33	100%	33
AVELLINO LAB USA, INC		31	2	6%	33
LAB CORP TAMPA			33	100%	33
LABCORP BIRMINGHAM		4	29	88%	33
SEBASTIAN RIVER MEDICAL CENTER		10	23	70%	33
NEW YORK STATE ELR - MONTEFIORE MEDICAL CENTER LABORATORIES - MOSES		26	7	21%	33
MACDILL AFB HOSPITAL		26	6	19%	32
NAVAL HOSPITAL - JACKSONVILLE		1	31	97%	32
GULF COAST MOLECULAR LABORATORIES		13	19	59%	32
QUEST DIAGNOSTICS-VERO BEACH-37TH ST		31			31
UNKNOWN - BAD FACILITY CODE		2	29	94%	31
BioReference Laboratories, Inc		21	10	32%	31
MEDICAL DIAGNOSTIC LAB		1	30	97%	31
FAWCETT MEMORIAL HOSPITAL-LAB		1	29	97%	30
HEALTHLINK DIAGNOSTIC LABORATORIES		1	29	97%	30
MOBILE INFIRMARY MED CENTER PATH LAB		28	2	7%	30
EXPERTUS LABORATORIES INC		9	21	70%	30
HUNTSVILLE HOSPITAL LABORATORY		22	7	24%	29
CLINICAL RESEARCH SEQUENCING PLATFORM			29	100%	29
HEALTH FIRST-PALM BAY			29	100%	29
P4CLINICAL	3	2	24	83%	29
NIGHT LITE PEDIATRICS URGENT CARE		3	26	90%	29
QUEST DIAGNOSTIC INC	1	3	24	86%	28
NEW YORK STATE ELR - WHITE PLAINS HOSPTIAL CENTER LAB		28			28
ST VINCENT'S BIRMINGHAM LABORATORY		28			28
SOUTH LAKE HOSPITAL		1	27	96%	28
TAMPA GENERAL HOSPITAL CLINICAL LAB			27	100%	27
TRADITION MEDICAL CENTER LABORATORY		7	20	74%	27
LABORATORY CORP OF AMERICA	1	7	19	70%	27
LABFIRST - DEPARTMENT OF PATHOLOGY		26	1	4%	27
SCIONLAB SERVICES LLC		23	4	15%	27
FINLAY CLINICAL LABORATORY INC		26	1	4%	27
CAPITAL REGIONAL MEDICAL CENTER		1	26	96%	27
ACCU REFERENCE MEDICAL LAB			26	100%	26
SANFORD LABORATORIES		24	2	8%	26
ST JOSEPHS CHILDRENS OUTREACH			26	100%	26
SUNCOAST LABS			26	100%	26
CDC		17	9	35%	26
INTERLAB		1	25	96%	26
JEFFERY WEINZWEIG			26	100%	26
SHORELINE PHYSICIAN GROUP			26	100%	26
ST. JOSEPH HOSPITAL LAB			26	100%	26
QUEST DIAGNOSTICS NICHOLS INSTITUTE- LPP		3	22	88%	25
Quest Diag Unspecifd		4	21	84%	25
MACDILL AIRFORCE BASE MICRO		22	3	12%	25

Data through Aug 2, 2020 verified as of Aug 3, 2020 at 09:25 AM

Data in this report are provisional and subject to change.

Reporting lab	Inconclusive	Negative	Positive	Percent positive	Total
GRAVITY DIAGNOSTICS		14	10	42%	24
GENESIS LABORATORY MANAGEMENT			24	100%	24
NEW YORK STATE ELR - NEWYORK-PRESBYTERIAN/QUEENS DIAGNOSTIC		23	1	4%	24
ORLANDO REGIONAL MEDICAL CENTER		1	23	96%	24
DOCTOR'S MEMORIAL HOSPITAL		2	22	92%	24
MY CLINICAL LAB			24	100%	24
QDX PATHOLOGY SERVICES		14	10	42%	24
UNITED CLINICAL LABS			24	100%	24
NEW YORK STATE ELR - STONY BROOK UNIVERSITY MEDICAL CENTER		21	3	13%	24
NXGEN MDX		18	5	22%	23
BAYFRONT		21	2	9%	23
ST. ANTHONY'S HOSPITAL			23	100%	23
MIAMI VAMC			23	100%	23
LABORATORY DYNAMICS		20	3	13%	23
JACKSON MEMORIAL HOSPITAL		1	22	96%	23
CHILDREN'S HOSPITAL OF ALABAMA		23			23
CAPE CANAVERAL HOSPITAL			23	100%	23
AURORA DIAGNOSTICS BERNHARDT LABORATORIES PATHOLOGY SERVICE		22			22
US BIOTEK LABORATORIES			22	100%	22
ASSOCIATED CLINICAL LABORATORIES		21	1	5%	22
NEW YORK STATE ELR - QUEST DIAGNOSTICS NICHOLS		20	2	9%	22
PENNSYLVANIA DEPT OF HEALTH		19	3	14%	22
QUEST DIAGNOSTICS INC.			22	100%	22
SMA SPECIALTY MEDICAL LAB			22	100%	22
NEW YORK STATE ELR - CATHOLIC HEALTH SYSTEM DEPT LABORATORY		22			22
LAB PLUS, LLC AT SAINT THOMAS WEST HOSPITAL		14	8	36%	22
LAB			21	100%	21
POPLAR HEALTHCARE PLLC	1	10	10	48%	21
MED ARBOR			21	100%	21
PATRICK AIR FORCE BASE		1	20	95%	21
LABORATORY SPECIALISTS OF MICHIGAN			21	100%	21
KENDALL REGIONAL MEDICAL CENTER LAB			20	100%	20
ST. MARY'S MEDICAL CENTER LAB			20	100%	20
BROWARD HEALTH CORAL SPRINGS EPIDEMIOLOGY DEPT			20	100%	20
MIAMI BEACH COMMUNITY HEALTH CENTER			20	100%	20
CITRUS MEMORIAL HEALTH SYSTEM LAB		1	19	95%	20
ST. CLOUD HOSPITAL		20			20
ASSOCIATED PATHOLOGISTS		16	4	20%	20
GRAVITY DIAGNOSTICS, LLC		7	13	65%	20
VA		15	4	21%	19
NEW YORK STATE ELR - UNIVERSITY HOSPITAL, STONY BROOK SOUTHAMPTON		19			19
CAYUGA MEDICAL CENTER AT ITHACA		17	2	11%	19
DOH-WEST PALM BEACH BRANCH LABORATORY			19	100%	19
UNIVERSITY HEALTH SYSTEM INC		17	2	11%	19
		•	47	000/	10
ADVENT HEALTH FISH MEMORIAL		2	17	89%	19
ADVENT HEALTH FISH MEMORIAL FLORIDA MEDICAL CLINIC		2	17	89% 95%	19

Data through Aug 2, 2020 verified as of Aug 3, 2020 at 09:25 AM

Data in this report are provisional and subject to change.

Reporting lab	Inconclusive	Negative	Positive	Percent positive	Total
MED HEALTH SERVICES		18	1	5%	19
RDX BIOSCIENCE,			19	100%	19
PATHGROUP LABS			18	100%	18
INTERCOASTAL MEDICAL GROUP			18	100%	18
FIRST CHOICE URGENT CARE			18	100%	18
STONE WASH CLINICAL LABORATORIES		2	16	89%	18
PALO ALTO VA MEDICAL CENTER		1	17	94%	18
PALM BAY HOSPITAL		1	17	94%	18
CORE DIAGNOSTIC LABORATORIES			18	100%	18
ARCPOINT LABS OF TAMPA		1	16	94%	17
MIAMI VA HEALTHCARE SYSTEM			17	100%	17
WATSON CLINIC LLP SOUTH			17	100%	17
VIERA HOSPITAL			17	100%	17
SMA LAB		4	13	76%	17
ARUP		4	13	76%	17
CLEVELAND CLINIC FOUNDATION		9	8	47%	17
PARRISH MEDICAL CENTER		1	16	94%	17
NEW YORK STATE ELR - BROOKDALE UNIVERSITY HOSPITAL		16			16
тдн		1	15	94%	16
MADISON CORE LABORATORIES		15	1	6%	16
DOCTORS MEMORIAL HOSPITAL		8	8	50%	16
NEW YORK STATE ELR - WESTCHESTER MEDICAL CENTER		16			16
PRIDE DIAGNOSTICS		14	2	13%	16
LECONTE MEDICAL CENTER LAB		13	3	19%	16
DIATHERIX		13	2	13%	15
SEVEN RIVERS REGIONAL MEDICAL CENTER		4	11	73%	15
IPSUM DIAGNOSTICS			15	100%	15
LABCORP INC		2	13	87%	15
MOLECULAR TESTING LABS			15	100%	15
NORTH FLORIDA PEDIATRICS-LAKE CITY			15	100%	15
PHYSICIANS REGIONAL HEALTHCARE SYSTEM			15	100%	15
FLORIDA DEPARTMENT OF HEALTH		10	5	33%	15
QUEST DIAGNOSTICS INCORPORATED			15	100%	15
NEW YORK STATE ELR - WILSON MEMORIAL REGIONAL MEDICAL CENTER		14	1	7%	15
QUESTDIAGNOSTICS INCORPORATED		1	14	93%	15
GENESIS DIAGNOSTICS			15	100%	15
LABCORP OF AMERICA		2	13	87%	15
CENTRA CARE CONWAY			15	100%	15
QUEST DIAGNOSTICS NICHOLS INSTITUTE - SJC (LPP)		10	5	33%	15
OUT OF STATE		14			14
NORTH SHORE UNIVERSITY HOSPITAL LABORATORY		13	1	7%	14
BIO REFERNCE LABORATORIES		3	11	79%	14
PARK WEST MEDICAL CENTER		13	1	7%	14
NEW YORK STATE ELR - QUEST DIAGNOSTICS INCORPORATED		11	3	21%	14
GOLDEN GATE FAMILY CLINIC			14	100%	14
HEALTH CENTRAL HOSPITAL			14	100%	14
			± .		T -4

Data through Aug 2, 2020 verified as of Aug 3, 2020 at 09:25 AM

Data in this report are provisional and subject to change.

Reporting lab	Inconclusive	Negative	Positive	Percent positive	Total
TIDE LABORATORIES		4	10	71%	14
NORTH FLORIDA/SOUTH GEORGA VETERANS HEALTH SYSTEM			14	100%	14
DIAGNOSTIC LABORATORY OF OKLAHOMA		14			14
MILLENNIUM PHYSICIAN GROUP LCC			14	100%	14
NEW YORK STATE ELR - ROCHESTER GENERAL HOSPITAL LABORATORY		13	1	7%	14
WUESTHOFF MEDICAL CENTER-MELBOURNE			13	100%	13
NORTH OKALOOSA MEDICAL CENTER			13	100%	13
SOUTHEAST FAMILY HEALTHCARE CENTER			13	100%	13
VENICE REGIONAL MEDICAL LAB SERVICES			13	100%	13
NEW YORK STATE ELR - BRONX LEBANON HOSPITAL-MEDICAL CENTER		12	1	8%	13
NEW YORK STATE ELR - LENOX HILL HOSPITAL		12	1	8%	13
XERA MED RESEARCH			13	100%	13
MEDCOMP SCIENCES			13	100%	13
BAPTIST SOUTH MEDICAL CENTER		2	11	85%	13
ST FRANCIS HOSPITAL		10	3	23%	13
VAMC			13	100%	13
ST. JOSEPHS HOSPITAL			13	100%	13
JACKSON HEALTH SYSTEM			13	100%	13
CBS LABORATORY		1	11	92%	12
SELECT LABORATORIES MARION COUNTY, LLC.			12	100%	12
CLARITY LAB SOLUTIONS		3	9	75%	12
WHITE WILSON MEDICAL CENTER CLINIC			12	100%	12
FLORIDA DEPT OF HEALTH		4	8	67%	12
UVMMC MICROBIOLOGY		12			12
ADVANCED URGENT CARE		10	2	17%	12
PROTEUS MOLECULAR AND CLINICAL LAB		8	4	33%	12
DEPARTMENT OF VETERANS AFFAIRS MEDICAL CENTER			12	100%	12
BROWARD DIALYSIS			12	100%	12
BAY MEDICAL CENTER SACRED HEART HEALTH SYSTEM			12	100%	12
BIO-REFERENCE LABORATORIES			12	100%	12
TEN HEALTHCARE		2	10	83%	12
DOH		1	11	92%	12
TOTAL RENAL LABORATORIES INC		7	5	42%	12
REDITUS LABORATORIES			12	100%	12
MOFFFITT CANCER CENTER		9	2	18%	11
AMERICAN ESOTERIC LABORATORIES			11	100%	11
LABCORP - CLEARWATER		3	8	73%	11
ADVENT HEALTH -TAMPA		4	7	64%	11
FLORIDA COMMUNITY HEALTH CENTER OF ST. LUCIE			11	100%	11
SUNQUEST		2	9	82%	11
HEALTH FIRST-VIERA HOSPITAL			11	100%	11
LAB INTERMARKET FACILITY LAB			11	100%	11
DELRAY MEDICAL CENTER LAB			11	100%	11
POARCH BANC CREEK INDIANS TRIBAL HEALTH DEPARTMENT			11	100%	11
INDIAN RIVER MEDICAL CENTER		11			11
BAPTIST CLAY			11	100%	11
NIGHT LITE PEDIATRICS WINTER GARDEN		7	4	36%	11

Data through Aug 2, 2020 verified as of Aug 3, 2020 at 09:25 AM

Data in this report are provisional and subject to change.

Reporting lab	Inconclusive	Negative	Positive	Percent positive	Total
BAYA URGENT CARE			11	100%	11
ESCAMBIA COMMUNITY CLINIC			11	100%	11
UPMC CHAUTAUQUA AT WCA LABORATORY		10			10
BROWARD HEALTH CARE			10	100%	10
VENICE REGIONAL MEDICAL CENTER			10	100%	10
NEW JERSEY DEPARTMENT OF HEALTH COMMUNICABLE DISEASE SERVICE		3	7	70%	10
BAYCARE OUTREACH LABORATORY SERVICES		1	9	90%	10
QUEST INFECTIOUS DISEASE	1	5	4	40%	10
NEW YORK STATE ELR - SARATOGA HOSPITAL LABORATORY		10			10
PRECISION HEALTH SOLUTIONS LAB			10	100%	10
NEW YORK STATE ELR - CATHOLIC HEALTH SERVICES REGIONAL LABORATORY		8	2	20%	10
MEDICAL LABORATORY DIAGNOSTICS			10	100%	10
LAKE BALDWIN CBOC		9	1	10%	10
SELECT REFERENCE LABORATORIES, LLC			10	100%	10
HEALTH FIRST CAPE CANAVERAL HOSPITAL			10	100%	10
LABCORP - MIAMI		4	6	60%	10
BLOCK, NATION, CHASE, AND SMOLEN FAMILY MEDICINE		4	6	60%	10
PARKWEST MEDICAL CENTER		9	1	10%	10
NEXT MOLECULAR ANALYTICS			9	100%	9
FAST TRACK URGENT CARE CENTER - CARROLLWOOD			9	100%	9
MICHIGAN DEPARTMENT OF HEALTH AND HUMAN SERVICES			9	100%	9
BAYFRONT HEALTH SPRING HILL		_	9	100%	9
INTEGRITY LABORATORIES, LLC		5	4	44%	9
NEW YORK STATE ELR - ERIE COUNTY MEDICAL CTR CLINICAL LABS		9		4.40/	9
HUNTINGTON HOSPITAL LABORATORY		8	1	11%	9
BAY CARE OCCUPATIONAL CLINIC		4	9	100%	9
CORE LABORATORY LEON CHD		1	8	89%	9
		9			9
NEW YORK STATE ELR - GOOD SAMARITAN HOSPITAL LABORATORY PERSONALIZED GENETIC TESTING		9	9	100%	9
JACKSON NORTH MEDICAL CENTER		1	9	89%	9 9
MINUTE CLINIC INCORPORATE		1	8	89% 11%	9
WESTPAC LABS		0	9	100%	9
EAST ALABAMA MEDICAL CENTER LABORATORY		6	3	33%	9
FLORIDA HOSPITAL LABS		0	9	100%	9
PRATTVILLE BAPTIST HOSPITAL		7	1	13%	8
DOCTOR'S IN HOUSE LAB		I	8	100%	8
SPORTS DRUG TESTING LABORATORY			8	100%	8
NEW YORK STATE ELR - LOURDES HOSPITAL INC		8	0	10070	8
NORTH CAROLINA DEPARTMENT OF HEALTH & HUMAN SERVICES		U	8	100%	8
MAYO CLINIC DEPT OF LAB MED PATHOLOGY			8	100%	8
CONSOLIDATED LAB SERVICES		8	0	20070	8
NEW YORK STATE ELR - JAMES J PETERS VA MEDICAL CENTER		6	2	25%	8
NEW YORK STATE ELR - VASSAR BROTHERS MEDICAL CENTER LABORATORY		8	2		8
NEW YORK STATE ELR - NORTH CENTRAL BRONX HOSP		7	1	13%	8
UMHC/SYLVESTER AT KENDALL		1	7	88%	8
		-	7	88%	8

Data through Aug 2, 2020 verified as of Aug 3, 2020 at 09:25 AM

Data in this report are provisional and subject to change.

ST JOSEPHS HOSPITAL ADVENTHEALTH PALM COAST ADVENT HEALTH SEBRING THE COMMONWEALTH OF MASSACHUSETTS TRUGENX DEVANSH LAB WERKS INC DEVANSH LAB WERKS INC Diatherix Laboratories, LLC CENTRA CARE - SAND LAKE AMERICAN HEALTH ASSOCIATES OF TAMPA STATE LAB GENEUS DIAGNOSTICS TYNDALL AFB	6 2 1	8 8 8 8 8 8 2 6 8 8 8 8 7	100% 100% 100% 100% 25% 75% 100%	8 8 8 8 8 8 8 8 8 8
ADVENT HEALTH SEBRING THE COMMONWEALTH OF MASSACHUSETTS TRUGENX DEVANSH LAB WERKS INC Diatherix Laboratories, LLC CENTRA CARE – SAND LAKE AMERICAN HEALTH ASSOCIATES OF TAMPA STATE LAB GENEUS DIAGNOSTICS	2	8 8 2 6 8 8 8	100% 100% 25% 75% 100%	8 8 8 8 8 8
THE COMMONWEALTH OF MASSACHUSETTS TRUGENX DEVANSH LAB WERKS INC Diatherix Laboratories, LLC CENTRA CARE – SAND LAKE AMERICAN HEALTH ASSOCIATES OF TAMPA STATE LAB GENEUS DIAGNOSTICS	2	8 8 2 6 8 8	100% 100% 25% 75% 100%	8 8 8 8
TRUGENX DEVANSH LAB WERKS INC Diatherix Laboratories, LLC CENTRA CARE – SAND LAKE AMERICAN HEALTH ASSOCIATES OF TAMPA STATE LAB GENEUS DIAGNOSTICS	2	8 2 6 8 8	100% 25% 75% 100%	8 8 8
DEVANSH LAB WERKS INC Diatherix Laboratories, LLC CENTRA CARE – SAND LAKE AMERICAN HEALTH ASSOCIATES OF TAMPA STATE LAB GENEUS DIAGNOSTICS	2	2 6 8 8	25% 75% 100%	8 8
Diatherix Laboratories, LLC CENTRA CARE – SAND LAKE AMERICAN HEALTH ASSOCIATES OF TAMPA STATE LAB GENEUS DIAGNOSTICS	2	6 8 8	75% 100%	8
CENTRA CARE – SAND LAKE AMERICAN HEALTH ASSOCIATES OF TAMPA STATE LAB GENEUS DIAGNOSTICS		8 8	100%	
AMERICAN HEALTH ASSOCIATES OF TAMPA STATE LAB GENEUS DIAGNOSTICS	1	8		8
STATE LAB GENEUS DIAGNOSTICS	1		100%	
GENEUS DIAGNOSTICS	1	7		8
			88%	8
TYNDALL AFB		8	100%	8
		8	100%	8
ST MARY'S MEDICAL CENTER	1	7	88%	8
WUESTHOFF MEMORIAL HOSPITAL		8	100%	8
BOND CLINIC		8	100%	8
ST VINCENTS MEDICAL CENTER RIVERSIDE NURSING		8	100%	8
NORTHWELL HEALTH PLAINVIEW HOSPITAL LABORATORY	5	2	29%	7
NEW YORK STATE ELR - ST PETER'S BENDER LABORATORY	7			7
BIOFIRE		7	100%	7
DYNAMIC DNA LAB		7	100%	7
BAYCARE LABORATORIES		7	100%	7
X-GENE MOLECULAR LABS	1	6	86%	7
BAY PINES VA	1	6	86%	7
UNIVERSITY HOSPITAL - STONY BROOK EASTERN	7			7
WOLFSON CHILDREN'S HOSPITAL		7	100%	7
CLINICAL PATHOLOGY LABORATORIES, INC.		7	100%	7
WATSON CLINIC LLP MAIN		7	100%	7
LAKE CITY VETERANS HOSPITAL		7	100%	7
BOCA BIOLISTICS REFERENCE LABORATORY		7	100%	7
SOUTHEAST ALABAMA MEDICAL CENTER		7	100%	7
CLEVELAND CLINIC		7	100%	7
ST CATHERINE OF SIENA HOSPITAL	7			7
SYLVESTER AT PLANTATION LABORATORY	6	1	14%	7
NORTH BAY HOSPITAL		7	100%	7
ADVENTHEALTH CENTRA CARE SANFORD	1	6	86%	7
PROMEDICA LABORITORIES	7			7
ORMOND BEACH CENTRA CARE		7	100%	7
FLORIDA DEPARTMENT OF HEALTH IN HILLSBOROUGH COUNTY		7	100%	7
LONGLEAF DIAGNOSTIC LABORATORIES	2	5	71%	7
FLORIDA DEPARTMENT OF HEALTH IN LAKE COUNTY	3	4	57%	7
HIGHLANDS MEDICAL CENTER	7			7
NO NAME	5	2	29%	7
ROCKLEDGE		7	100%	7
HEALTHMARK REGIONAL HOSPITAL LAB	3	4	57%	7
MAGNOLIA DIAGNOSTIC		7	100%	7
BAYONET POINT MEDICAL CENTER		7	100%	7
BAYFRONT HEALTH PORT CHARLOTTE		7	100%	7

Data through Aug 2, 2020 verified as of Aug 3, 2020 at 09:25 AM

Data in this report are provisional and subject to change.

Reporting lab	Inconclusive	Negative	Positive	Percent positive	Total
PECONIC BAY MEDICAL CENTER LABORATORY		5	1	17%	6
PENSACOLA PEDIATRICS			6	100%	6
SACRED HEART HEALTH SYSTEM			6	100%	6
THE CENTER FOR URGENT CARE		3	3	50%	6
TRUE HEALTH DIAGNOSTICS		1	5	83%	6
LEE COUNTY HEALTH DEPARTMENT		4	2	33%	6
MICHIGAN DEPARTMENT OF COMMUNITY HEALTH		1	5	83%	6
XPRESS WELLNESS URGENT CARE			6	100%	6
NEW YORK PRESBYTERIAN - ALLEN HOSPITAL		6			6
STATEN ISLAND UNIVERSITY HOSPITAL-POUCH		6			6
ST ELIZABETH MEDICAL CENTER LABORATORY		6			6
NEW YORK STATE ELR - LABORATORY ALLIANCE OF CENTRAL NEW		6			6
NEW YORK STATE ELR - JAMAICA HOSPITAL MEDICAL CENTER		6			6
NEW YORK STATE ELR - HUDSON VALLEY HOSPITAL CENTER LABORATORY		5	1	17%	6
ST JOSEPH HOSPITAL		5	1	17%	6
SOUTH SEMINOLE HOSPITAL		1	5	83%	6
ARCHBOLD MEMORIAL HOSPITAL/LAB		3	3	50%	6
LABCORP NEW PORT RICHEY			6	100%	6
ADVENTHEALTH CENTRA CARE ORMOND BEACH			6	100%	6
ACH			6	100%	6
CREATIVE TESTING SOLUTIONS			6	100%	6
CANTON-POTSDAM HOSPITAL LABORATORY		6			6
FLORIDA CLINICAL LAB			6	100%	6
CENTRA CARE – WATERFORD LAKES			6	100%	6
ADVENT HEALTH CENTRA CARE		1	5	83%	6
ST. JOSEPH'S HOSPITAL LAB			6	100%	6
ST VINCENT'S EAST LABORATORY		6			6
CONNECTICUT DEPARTMENT OF HEALTH		5	1	17%	6
SHELBY COUNTY HEALTH CARE CORPORATION		4	2	33%	6
LEE MEMORIAL LAB GULF COAST			6	100%	6
FLORIDA WOMAN CARE LABORATORY			6	100%	6
PATHOGENIUS LABORATORIES		2	4	67%	6
LABCORP BURLINGTON CYTO		4	1	20%	5
DALE MEDICAL CENTER		2	3	60%	5
MONTEFIORE NEW ROCHELLE HOSPITAL		5			5
PALM BEACH PATHOLOGY		4	1	20%	5
DOCTORS MEMORIAL FAMILY MEDICINE			5	100%	5
FLOWERS HOSPITAL		1	4	80%	5
LEHIGH VALLEY HOSPITAL		3	2	40%	5
FRANCES WARDE MEDICAL LABORATORY		2	3	60%	5
INTERNAL LAB		3	2	40%	5
EGL GENETIC DIAGNOSTICS		1	4	80%	5
BROWARD COUNTY HEALTH DEPT.			5	100%	5
LAKELAND REGIONAL HEALTH			5	100%	5
ST ANTHONY NORTH			5	100%	5
THE VILLAGES CLINICAL LAB		4	1	20%	5
BIOTECH			5	100%	5

Data through Aug 2, 2020 verified as of Aug 3, 2020 at 09:25 AM

Data in this report are provisional and subject to change.

Reporting lab	Inconclusive	Negative	Positive	Percent positive	Total
APP-UNIPATH, LLC		5			5
LABCORP - NAPLES			5	100%	5
BOCA RATON REGIONAL HOSPITAL LAB			5	100%	5
NORTH FLORIDA PEDIATRICS		1	4	80%	5
CHILDREN'S HOSPITAL OF PHILADELPHIA		5			5
CHEMISYS LABORATORIES			5	100%	5
ARNOT OGDEN MEDICAL CENTER LABORATORY		5			5
UNKNOWN LAB			5	100%	5
DOH JACKSONVILLE CENTRAL LABORATORY		3	2	40%	5
XRL SXF REF LAB		5			5
AMELIA MEDICAL CARE			5	100%	5
JFK MEDICAL CENTER NORTH LAB			5	100%	5
UPMC HEALTH SYSTEM		4	1	20%	5
Cleveland Clinic Laboratories		1	4	80%	5
WINTER HAVEN HOSPITAL			5	100%	5
BROOKWOOD BAPTIST MEDICAL CENTER		5			5
SPECIALITY LABORATORIES, INC		4	1	20%	5
NORTHWEST FLORIDA COMMUNITY HOSPITAL		1	4	80%	5
NEW YORK STATE ELR - SOUTHSIDE HOSPITAL NORTHWELL HEALTH LABORATORY		4	1	20%	5
TAMIAMI LAB MILLENNIUM			5	100%	5
AEL KNOXVILLE			5	100%	5
MINUTECLINIC DIAGNOSTIC OF RHODE ISLAND, LLC #729		4	1	20%	5
LEE MEMORIAL HEALTH PARK LAB			4	100%	4
BEAUMONT LABORATORY			4	100%	4
THOMAS JEFFERSON UNIVERSITY HOSPITAL		4			4
COLORADO DEPARTMENT OF PUBLIC HEALTH AND ENVIRONMENT			4	100%	4
COMMUNITY HEALTH OF SOUTH FLORIDA			4	100%	4
DCH REGIONAL MEDICAL CENTER LABORATORY		4			4
ACHS		2	2	50%	4
COVENIENT CARE MEDICAL CLINIC			4	100%	4
SOUTHWESTERN REGIONAL MEDICAL CENTER - TULSA		4			4
STATEN ISLAND UNIVERSITY HOSPITAL SEGUINE AVE		4			4
NEWYORK-PRESBYTERIAN/ LAWRENCE HOSPITAL LABORATORY		4			4
KEY PRIMARY CASE			4	100%	4
LINCOLN MEDICAL AND MENTAL HEALTH CENTER		4			4
DAVITA LABORATORY		4			4
PEDIATRIC HEALTH CARE ALLIANCE			4	100%	4
MAYO CLINIC LABS - ROCHESTER SUPERIOR DRIVE			4	100%	4
MEDLOGIC, LLC		1	3	75%	4
LAB CORP OF AMERICA		1	3	75%	4
NEW YORK STATE ELR - BROOKLYN HOSPITAL CENTER DOWNTOWN CAMPUS		4			4
METROPOLITAN HOSPITAL CENTER		4			4
INTERMARKET FACILITY			4	100%	4
ILLINOIS DEPT OF PUBLIC HEALTH LAB - SPRINGFIELD			4	100%	4
MISSOURI DEPARTMENT OF HEALTH AND SENIOR SERVICES			4	100%	4
FISHERMEN'S HOSPITAL			4	100%	4
QUEST DIAGNOSTIC INC TECHINICAL			4	100%	4

Data through Aug 2, 2020 verified as of Aug 3, 2020 at 09:25 AM

Data in this report are provisional and subject to change.

Reporting lab	Inconclusive	Negative	Positive	Percent positive	Total
ADVENT HEALTH CENTRA CARE PALM COAST			4	100%	4
EXPRESS TESTING-ONE			4	100%	4
FINLAY C. LABORATORY		3	1	25%	4
GENUS DIAGNOSTICS			4	100%	4
BAY CARE			4	100%	4
LABORATORY OF FLORIDA			4	100%	4
DTR LABS		3	1	25%	4
SUNCOAST COMMUNITY HEALTH CENTERS PEDIATRICS			4	100%	4
MERCY HOSPITAL MIAMI LAB			4	100%	4
NEIGHBORHOOD MEDICAL CENTER		4			4
LAWTON CHILES HEALTH CENTER			4	100%	4
OKLAHOMA STATE UNIVERSITY DIAGNOSTIC LAB			4	100%	4
PRECISION LABS LLC		1	3	75%	4
QUEST DIAGNOSTICS- MELBOURNE			4	100%	4
MANATEE PEDIATRICS			4	100%	4
STATEN ISLAND UNIVERSITY HOSPITAL		3			3
		-	3	100%	3
SAMARITAN MEDICAL CENTER		3	_		3
QUEST DIAGNOSTIC		-	3	100%	3
NEW YORK STATE ELR - ORANGE REGIONAL MEDICAL CENTER LABORATORY		3		1000	3
NADAL PEDIATRICS - VICTORIA STREET (3385)		•	3	100%	3
KEY WEST URGENT CARE, INC		3	2	4000/	3
EMERGENCY MEDICAL CENTER			3	100%	3
ST. MARYS MEDICAL CENTER			3	100%	3
CENTRAL FLORIDA HEALTH CARE INC			3	100%	3
ILLINOIS DEPARTMENT OF PUBLIC HEALTH			3	100%	3
Covance Central Laboratory		2	3 1	100% 33%	3
MAYO MEDICAL LABORATORIES PALMS WEST HOSPITAL		2	3	100%	3
FAMILY HEALTH CENTERS OF SWF LABS			3	100%	3
PUBLIC HEALTH LAB		3	5	100%	3
MIDWAY SPECIALTY CARE CENTER		5	3	100%	3
PENNSYLVANIA DEPARTMENT OF HEALTH BUREAU OF LABORATORIES			3	100%	3
PHYSICIANS STAT			3	100%	3
LAKE WALES MEDICAL CENTER INC			3	100%	3
ELLENTON URGENT CARE			3	100%	3
JACKSON SOUTH COMMUNITY HOSPITAL LAB			3	100%	3
BAYCARE MEDICAL GROUP INC			3	100%	3
KEYS MEDICAL GROUP			3	100%	3
WESLEY CHAPEL INTERNAL MEDICINE AND PEDIATRICS			3	100%	3
DOH-TAMPA BRANCH LABORATORY (MLK BLVD)			3	100%	3
VIRGINIA DIVISION OF CONSOLIDATED LABORATORIES			3	100%	3
BOZEMAN HEALTH DEACONESS HOSPITAL		3			3
NICHOLS INSTITUTE QUEST DIAGNOSTICS		2	1	33%	3
NORTHERN DUTCHESS HOSPITAL LABORATORY		3	_		3
COMMUNITY HEALTH NORTHWEST FLORIDA		-	3	100%	3
AVELLINO LAB USA INC		3	-		3

Data through Aug 2, 2020 verified as of Aug 3, 2020 at 09:25 AM

Data in this report are provisional and subject to change.

IMMER INDE LABORATORY3100%3TAMPA GENERAL HABORATORY HOSPITAL3100%3LOE DIMAGDO CHILDENS MOSPITAL3100%3LOE DIMAGDO CHILDENS MOSPITAL3100%3LOE DIMAGDO CHILDENS MOSPITAL3100%3NORTHSHORE UNIVERSITY HEALTHSYSTEM EVANSTON HOSPITAL LAB313%MOVIEFIORS ST LIKES COMVALL HOSPITAL2133%3MOVIEFIORS ST LIKES COMVALL HOSPITAL2133%3MOVIEFIORS ST LIKES COMVALL HOSPITAL2133%3LABOORP DIANOSTICS MIAM2133%3LARDAR DURINOSTICS MIAM3100%33LARDAR DURINOSTICS MIAM3100%33LARDAR DURINOSTICS3100%3MARIERS HOSPITAL3100%33MOREDULAR DURINOSTICS3100%3MARIERS HOSPITAL3100%3MARIERS HOSPITAL3100%3MARIERS HOSPITAL3100%3MOREDULAR DURINOSTICS3100%3MOREDULAR DURINOSTICS3100%3MARIERS HOSPITAL3100%3MOREDULAR DURING HOSPITAL DISTRICT MEALTHCARE FOR THE HOMELESS3100%MORTH BROWARD HOSPITAL DISTRICT MEALTHCARE FOR THE HOMELESS3100%MURING MURING TICS CLARARITA HOSPITAL LABORATORY3	Reporting lab	Inconclusive	Negative	Positive	Percent positive	Total
TAMPA CENERAL HOSPITAL LABORATORYS100%SBAYCARE OUTREACH LABORATORY HOSPITALI210%3BAYCARE OUTREACH LABORATORY HOSPITALI310%3OPTUM LABS LLCI310%33ORTHSHORE UNVERSITY HEALTHSYSTEM EVANSTON HOSPITAL LABII3%3ATTIST MEDICAL CENTER EAST2133%3MIRTUX CONSTRES HOSPITAL3I3%3MIRTUX CONSTRES HOSPITAL2133%3LABOCAR EST CONSTRES HOSPITAL2133%3LABOCAR EST CONSTRES HOSPITAL2133%3LAROCAR EST CONSTRES HOSPITAL2133%3LAROCAR EST CONSTRES HOSPITAL2133%3LAROCAR EST CONSTRES HOSPITAL3100%33LAROCAR EST CONSTRES3100%33LAROCAR EST CONSTRES3100%33MARINERS HOSPITAL267%33MARINERS HOSPITAL3100%33MARINERS HOSPITAL3100%33MARINERS HOSPITAL3100%33MARINERS HOSPITAL3100%33MARINERS HOSPITAL3100%33MARINERS HOSPITAL3100%33MARINERS HOSPITAL3100%33MARINER HOSPITAL3100%33	NEW YORK STATE ELR - JACOBI MEDICAL CENTER		3			3
BAY CARE UNTER ADE U	TIMBER RIDGE LABORATORY			3	100%	3
DE DIMAGNO CHLDREN'S HOSPITAL OPTUM LADS LLC STATEMENT HEALTHSYSTEM EVANSTON HOSPITAL LAB OPTUM LADS LLC CENTER RAST 3 100% 3 BAPTEST MEDICAL CENTER RAST 3 100% 3 URITUA VOORNEES HORPITAL LABCOR DIVES CONNAULH HOSPITAL LABCOR DIVES CONNAULH HOSPITAL LABORATORY LABCOR DIVES CONNAULH HOSPITAL LABORATORY LABCOR DIVES CONNAULH HOSPITAL LABORATORY LABCOR DIVES FINAURE HOSPITAL LABCOR DIVER HOSPITAL LABORATORY HOSPITAL LABCOR DIVES FINAURE HOSPITAL LABCOR DIVES FINAURE HOSPITAL LABCOR DIVES FINAURE HOSPITAL LABORA DIVES FINAURE HOSPITAL LABO	TAMPA GENERAL HOSPITAL LABORATORY			3	100%	3
OPTIM LASS LLC3100%3NORTHSHORE UNIVERITY HEALTHSYSTEM VAANSTON HOSPITAL LAB2133%33%APRITST MEDICAL CENTER EAST2133%33%33%MONTERIOUR EST LUKE'S CONVAALL HOSPITAL2133% <td< td=""><td>BAYCARE OUTREACH LABORATORY HOSPITAL</td><td></td><td></td><td>3</td><td>100%</td><td>3</td></td<>	BAYCARE OUTREACH LABORATORY HOSPITAL			3	100%	3
NORTH-SHOPE LINKERSITY HEALTHSYSTEM EVANSTON HOSPITAL LAB 3 100% 3 BAPTIST MEDICAL CENTER EAST 2 1 33% 33 BAPTIST MEDICAL CENTER EAST 2 1 33% 33 MONTERPORE ST LIKE'S CORNWALL HOSPITAL 2 1 33% 33 LABCORP DIAGNOSTICS-MIAM 2 1 33% 33 MARSHALL MEDICAL CENTER SOUTH LAB 2 1 33% 33 ALACHUA COUNTY HEALTH DEPARTMENT 3 100% 3 100% 33 ALINGTICAL CLINIC 3 100% 3 100% 33 30% 33 ABROTT 3 100% 3 100% 3 100% 33 30% 33 30% 33 30% 33 30% 33 30% 33 30% 33 30% 33 30% 33 30% 33 30% 33 30% 33 33 33 33 33 33 33 33 33 33 33 33 33 33 33 33 33 33 </td <td>JOE DIMAGGIO CHILDREN'S HOSPITAL</td> <td></td> <td>1</td> <td>2</td> <td>67%</td> <td>3</td>	JOE DIMAGGIO CHILDREN'S HOSPITAL		1	2	67%	3
BAPTEN THEDICAL CENTER LAST2133%3VIRTUA VOORHEES HOSPITAL3133%3LABCOR PLAGNOSTICS-MAMI2133%3LABCOR PLAGNOSTICS-MAMI2133%3ANRSHALL MEDICAL, CENTER SOUTH LAB210%33ALACHUA COUNTY HEALTH DEPARTMENT3100%33ALACHUA COUNTY HEALTH DEPARTMENT3100%33CLINICORE3100%333BRANCH MEDICAL CENTER3100%333BRANCH MEDICAL CENTER3100%333MOLECULAR DIAGNOSTICS3100%3333MARINERS HOSPITAL3100%33 <t< td=""><td>OPTUM LABS LLC</td><td></td><td></td><td>3</td><td>100%</td><td>3</td></t<>	OPTUM LABS LLC			3	100%	3
VIRTUA VOORHEES HOSPITAL MONTERIORE ST LUKE'S CORWWALL HOSPITAL LOBORP DIARDOSPIGS MIAMI2133%33MARSHALL MEDICAL CENTER SOUTH LAB2133%33MARSHALL MEDICAL CENTER SOUTH LAB2133%33ALACHUA COUNTY HEALTH DEPARTMENT3100%33100%33CLINICORE3100%33100%3333ALACHUA COUNTY HEALTH DEPARTMENT3100%33100%3333ALACHUA COUNTY HEALTH DEPARTMENT3100%33100%33 <t< td=""><td>NORTHSHORE UNIVERSITY HEALTHSYSTEM EVANSTON HOSPITAL LAB</td><td></td><td></td><td>3</td><td>100%</td><td>3</td></t<>	NORTHSHORE UNIVERSITY HEALTHSYSTEM EVANSTON HOSPITAL LAB			3	100%	3
MONITPINCE1333LABCORP DIAGNOSTICS-MIAMI21333ALACHUAC CENTER SOUTH LAB21333PATHAGROUP310033ALACHUA COUNTY HEALTH DEPARTMENT310033ALACHUA COUNTY HEALTH DEPARTMENT310033BRANCH MEDICAL CLINIC3100333BRANCH MEDICAL CLINIC3100333MORICEULAR DIAGNOSTICS3100333MARINER HEDICAL CLINIC3100333MARINER HOSPITAL31003333MORICEULAR DIAGNOSTICS3100333 <td>BAPTIST MEDICAL CENTER EAST</td> <td></td> <td>2</td> <td>1</td> <td>33%</td> <td>3</td>	BAPTIST MEDICAL CENTER EAST		2	1	33%	3
LABCORP DIAGNOSTICS-ANIANI 2 1 33% 3 MARSHALL MEDICAL CENTER SOUTH LAB 2 1 33% 3 PATHGROUP 3 100% 3 ALACHUA COUNTY HEALTH DEPARTMENT 3 100% 3 CLINICORE 3 100% 3 BROTT 3 100% 3 MARSHALL MEDICAL CLINIC 3 100% 3 MOLECULAR DIAGNOSTICS 3 100% 3 WAREMED 1 2 67% 3 WARENER'S HOSPITAL 3 100% 3 100% 3 VA OUTPATEENT 3 100% 3 100% 3 100% 3 VA OUTPATEENT 3 100% 3 100% 3 100% 3 100% 3 100% 3 100% 3 100% 3 100% 3 100% 3 100% 3 100% 3 100% 3 100% 3 100% 3 100% 3 100% 3 100% 3 100% </td <td></td> <td></td> <td></td> <td></td> <td></td> <td>3</td>						3
MARSHALL MEDICAL CENTER SOUTH LAB 2 1 33% 3 PATHGROUP 3 100% 3 ALACHUA COUNTY HEALTH DEPARTMENT 3 100% 3 CLINICORE 3 100% 3 ABEOTT 3 100% 3 ABEOTT 3 100% 3 MARCHUA CLINIC 3 100% 3 WAREMED 1 2 67% 3 MARRINETS HOSPITAL 3 100% 3 WAREMED 1 2 67% 3 INDIAN RIVER CHD VEND BEACH 2 1 33% 3 NAPHCARE, INC. 3 100% 3 NAPH CARE, INC. 3 100% 3 NAPH EXCAVERT HE OSPITAL DISTRICT HEALTHCARE FOR THE HOMELESS 3 100% 3 SARONESS ERLANGER HOSPITAL DEPA				1		3
PATHGROUP ALACHUA COUNTY HEALTH DEPARTMENT ALACHUA COUNTY HEALTH DEPARTMENT ALACHUA COUNTY HEALTH DEPARTMENT ALACHUA COUNTY HEALTH DEPARTMENT ABBOTT						3
ALACHUA COUNTY HEALTH DEPARTMENT CLUNICORE CLUNICORE ABBOTT CLUNICORE ABBOTT ABBOTT ABBOTT ABBOTT ABBOTT ABBOTT ABBOTA ABBOTT ABBOTT ABBOTA ABBOTT ABBOTA AB			2			3
CLINICORE 3 100% 3 ABBOTT 3 100% 3 BRANCH MEDICAL CLINIC 3 100% 3 MAREMED 1 2 67% 3 WARKEMED 1 2 67% 3 MARINER'S HOSPITAL 3 100% 3 VA OUTPATIENT 3 100% 3 NARINER'S HOSPITAL 3 100% 3 NARINER'S HOSPITAL LOISTRICT HEALTHCARE FOR THE HOMELESS 3 100% 3 NORTH BROWARD HOSPITAL DISTRICT HEALTHCARE FOR THE HOMELESS 3 100% 3 NEW YORK STATE ELR - SAMARITAN HOSPITAL LABORATORY 3 100% 3 NEULAS COUNTY HEALTH DEPARTMENT 3 100% 3 NEULAS COUNTY HEALTH DEPARTMENT 3 100% 3 SULIE COAST MEDICAL CENTER 3 100% 3 BURNELSS COUNTY HEALTH DEPARTMENT 3 100% 3 SULIE COAST MEDICAL GENTER 3 100% 3 3 SULIE COAST MEDICAL GENTER 3 100% 3 3 3						3
ABBOTT3100%3BRANCH MEDICAL CLINIC3100%3MOLECULAR DIAGNOSTICS100%3100%3MARINER'S HOSPITAL1267%3MARINER'S HOSPITAL3100%33VA OUTPATIENT3100%33NIDIAIN RIVER CHO VERO BEACH3100%33NARPICARE, INC.3100%33NORTH BROWARD HOSPITAL DISTRICT HEALTHCARE FOR THE HOMELESS3100%3NEWLLAS COUNTY HEALTH DEPARTMENT3100%33NEW YORK STATE ELR - SAMARITAN HOSPITAL LABORATORY3100%33DORAL URGENT CARE3100%333DORAL URGENT CARE3100%333DORAL URGENT CARE3100%333CALHOUN LIBERTY HOSPITAL LABORATORY213%3SCENSION ST. WINCENTS PRIMARY CARE2100%33CALHOUN LIBERTY HOSPITAL2100%210%3CALHOUN LIBERTY HOSPITAL2100%210%210%CALHOUN LIBERTY HOSPITAL2100%2100%210%2ADVENT HALTO FO PUBLIC HEALTH2100%2100%210%210%210%210%210%210%210%210%210%210%210%2						3
BRANCH MEDICAL CLINIC3100%3MOLECULAR DIAGNOSTICS3100%3WAKEMED1267%3WAREMED3100%33VA OUTPATIENT3100%33VA OUTPATIENT3100%33WAREMED ON EACH2133%3MHHS AIL Lab Subsection3100%33NORTH BROWARD HOSPITAL DISTRICT HEALTHCARE FOR THE HOMELESS3100%3NORTH BROWARD HOSPITAL DISTRICT HEALTHCARE FOR THE HOMELESS3100%3NORTH BROWARD HOSPITAL LABORATORY3100%3SERVE YORK STATE ELR SAMARITAN HOSPITAL LABORATORY3100%3BARONESS ELLANGER HOSPITAL3100%33SOCENSION ST. VINCENT'S PRIMARY CARE3100%33SOCENSION ST. VINCENT'S PRIMARY CARE2100%33ST LUKES HOSPITAL LABORATORY2100%33ST LUKES HOSPITAL RESIRATORY THERAPY DEPARTMENT3100%3ST LUKES HOSPITAL CARE2100%22MONROE COUNTY HOSPITAL2100%22100%SUBU HUNIVERSITY MEDICAL CENTER LABORATORY2100%22MONROE COUNTY HOSPITAL2100%22100%2MONROE COUNTY HOSPITAL2100%2100%22MONROE COUNTY HOSPITAL2100%2100%						3
MOLECULAR DIAGNOSTICS 3 100% 3 WAREMED 1 2 67% 3 MARINERS HOSPITAL. 3 100% 3 VA OUTPATIENT 3 100% 3 INDIAN RIVER CHD VERO BEACH 2 1 33% 33 MHS AIL Lab Subsection 3 100% 3 NARH REOWARD HOSPITAL DISTRICT HEALTHCARE FOR THE HOMELESS 3 100% 3 NEW YORK STATE ELR - SAMARITAN HOSPITAL LABORATORY 3 100% 3 NEW YORK STATE ELR - SAMARITAN HOSPITAL LABORATORY 3 100% 3 DERAL UCGENT CARE 3 100% 3 3 BARONESS ERLANGER HOSPITAL 3 100% 3 3 3 SOULF COAST MEDICAL CENTER 3 100% 3 </td <td></td> <td></td> <td></td> <td></td> <td></td> <td></td>						
WAKEMED1267%3MARINER'S HOSPITAL3100%3VA OUTPATIENT3100%3VA OUTPATIENT2133%3MIHS AIL LAD Subsection33100%3NAPHCARE, INC.3100%33NORTH BROWARD HOSPITAL DISTRICT HEALTHCARE FOR THE HOMELESS3100%3NORTH BROWARD HOSPITAL DEPARTMENT2133%3METHODIST MEDICAL CENTER2133%3GULF COAST MEDICAL GROUP3100%33DORAL URGENT CARE3100%33SASCENSION ST. VINCENT'S PRIMARY CARE3100%33DORAL URGENT CARE2133%33SACLHOUT HOSPITAL ABORATORY2133%33SACLHOUT LABORATORY3100%333SACENSION ST. VINCENT'S PRIMARY CARE3100%333SACLHOUT LIBERTY HOSPITAL2100%2210%2CALHOUN LIBERTY HOSPITAL2100%2210%2210%2CALHOUNT HOSPITAL2100%21333333333333333333333333333333333333 </td <td></td> <td></td> <td></td> <td></td> <td></td> <td>3</td>						3
MARINER'S HOSPITAL 3 100% 3 VA OUTPATIENT 3 100% 3 INDIAN RIVER CHD VERO BEACH 2 1 33% 33 MHS All Lab Subsection 3 100% 3 NAPHCARE, INC. 3 100% 3 NORTH BROWARD HOSPITAL DISTRICT HEALTHCARE FOR THE HOMELESS 3 100% 3 NORTH BROWARD HOSPITAL DISTRICT HEALTHCARE FOR THE HOMELESS 3 100% 3 NORTH BROWARD HOSPITAL COUNTY HEALTH DEPARTMENT 2 1 33% 33 NEW YORK STATE ELR - SAMARITAH HOSPITAL LABORATORY 3 100% 33 METHODIST MEDICAL CENTER 3 100% 33 GULF COAST MEDICAL GROUP 3 100% 33 DORAL LIRGENT CARE 3 100% 33 SCENSION ST. VINCENTS PRIMARY CARE 3 100% 33 SCALHOUN LIBERTY HOSPITAL LABORATORY 2 100% 22 CALHOUN LIBERTY HOSPITAL LABORATORY 2 100% 22 CALHOUN LIBERTY HOSPITAL LABORATORY 2 100% 22 CALHOUN LIBERTY HOSPITAL LABORATOR			4			
VA OUTPATIENT 3 100% 3 INDIAN RIVER CHD VERO BEACH 2 1 33% 33 INDIAN RIVER CHD VERO BEACH 2 1 33% 33 MHHS All Lab Subsection 3 100% 33 NAPHCARE, INC. 3 100% 33 NORTH BROWARD HOSPITAL DISTRICT HEALTHCARE FOR THE HOMELESS 3 100% 33 PINELLAS COUNTY HEALTH DEPARTMENT 2 1 33% 33 NEW YORK STATE ELR - SAMARITAN HOSPITAL LABORATORY 3			1			
INDIAN RIVER CHD VER0 BEACH 2 1 33% 3 MHHS All Lab Subsection 3 100% 3 NAPH CARE, INC. 3 100% 3 NORTH BROWARD HOSPITAL DISTRICT HEALTHCARE FOR THE HOMELESS 3 100% 33 INELLAS COUNTY HEALTH DEPARTMENT 2 1 33% 33 INEW YORK STATE ELR - SAMARITAN HOSPITAL LABORATORY 3 100% 33 METHODIST MEDICAL CENTER 2 1 33% 33 GULE COAST MEDICAL GROUP 3 100% 33 SACENSION ST. UNCENTS PRIMARY CARE 3 100% 33 SACENSION ST. UNCENTS PRIMARY CARE 3 100% 33 SACENSION ST. UNCENTS PRIMARY CARE 3 100% 33 ST LUKES HOSPITAL LABORATORY 2 1 33% 33 SACLHOUN LIBERTY HOSPITAL 2 100% 33 33 CALHOUN LIBERTY HOSPITAL 2 100% 33 33 CALHOUN LIBERTY HOSPITAL 2 100% 23 100% 33 CALHOUN LIBERTY HOSPITAL 2 100%						
MHHS All Lab Subsection 3 10% 3 10% 3			0			
NAPHCARE, INC. 3 100% 3 100% 3 100% 3 100% 3 100% 3 <t< td=""><td></td><td></td><td></td><td>T</td><td>33%</td><td></td></t<>				T	33%	
NORTH BROWARD HOSPITAL DISTRICT HEALTHCARE FOR THE HOMELESS 3 100% 3 PINELLAS COUNTY HEALTH DEPARTMENT 2 1 33% 3 NEW YORK STATE ELR - SAMARITAN HOSPITAL LABORATORY 3 3 3 METHODIST MEDICAL CENTER 2 1 33% 3 BARONESS ERLANGER HOSPITAL 3 100% 3 3 OULF COAST MEDICAL GROUP 3 100% 3 3 DORAL URGENT CARE 3 100% 3 3 SOUFAN LURGENT CARE 3 100% 3 3 NORTH NAPLES HOSPITAL RESPIRATORY THERAPY DEPARTMENT 3 100% 3 ST LUKES HOSPITAL LABORATORY 2 1 33% 3 CALHOUN LIBERTY HOSPITAL 2 100% 3 3 CALHOUN LIBERTY HOSPITAL 2 100% 2 <			3	2	100%	
PINELLAS COUNTY HEALTH DEPARTMENT 2 1 33% 3 NEW YORK STATE ELR - SAMARITAN HOSPITAL LABORATORY 3 3 3 3 METHODIST MEDICAL CENTER 2 1 33% 3 BARONESS ERLANGER HOSPITAL 3 100% 3 GULF COAST MEDICAL GROUP 3 100% 3 DORAL URGENT CARE 3 100% 3 ASCENSION ST, VINCENT'S PRIMARY CARE 3 100% 3 ST LUKES HOSPITAL LABORATORY 1 3% 3 ORTH NAPLES HOSPITAL RESPIRATORY THERAPY DEPARTMENT 3 100% 3 ST LUKES HOSPITAL LABORATORY 2 1 0% 3 CALHOUN LIBERTY HOSPITAL 2 100% 2 2 100% 2 CALHOUN LIBERTY HOSPITAL 2 100% 2 2 100% 2 2 100% 2 IABCORP - OHIO 2 100% 2 100% 2 2 100% 2 2 100% 2 2 100% 2 2 100% 2 2 10% <td></td> <td></td> <td></td> <td></td> <td></td> <td></td>						
NEW YORK STATE ELR - SAMARITAN HOSPITAL LABORATORY 3 3 3 3 METHODIST MEDICAL CENTER 2 1 33% 3 BARONESS ERLANGER HOSPITAL 3 100% 3 GULF COAST MEDICAL GROUP 3 100% 3 DORAL URGENT CARE 3 100% 3 ASCENSION ST. VINCENT'S PRIMARY CARE 3 100% 3 NORTH NAPLES HOSPITAL RESPIRATORY THERAPY DEPARTMENT 3 100% 3 ST LUKES HOSPITAL LABORATORY 2 1 33% 33 CALHOUN LIBERTY HOSPITAL 2 100% 2 2 100% 2 LABCORP - OHIO 2 1 33% 33 34 34 34			2			
METHODIST MEDICAL CENTER 2 1 33% 3 BARONESS ERLANGER HOSPITAL 3 100% 3 3 GULF COAST MEDICAL GROUP 3 100% 3 3 100% 3 DORAL URGENT CARE 3 100% 3 100% 3				T	33%	
BARONESS ERLANGER HOSPITAL 3 100% 3 100% 3 GULF COAST MEDICAL GROUP 3 100% 3 100% 3 DORAL URGENT CARE 3 100% 3 100% 3 ASCENSION ST. VINCENT'S PRIMARY CARE 3 100% 3 100% 3 NORTH NAPLES HOSPITAL RESPIRATORY THERAPY DEPARTMENT 3 100% 3 3 3 CALHOUN LIBERTY HOSPITAL 2 1 33% 33 3				1	22%	
GULF COAST MEDICAL GROUP3100%3DORAL URGENT CARE3100%3ASCENSION ST. VINCENT'S PRIMARY CARE3100%3NORTH NAPLES HOSPITAL RESPIRATORY THERAPY DEPARTMENT3100%3ST LUKES HOSPITAL LABORATORY2133%3CALHOUN LIBERTY HOSPITAL2100%22LABCORP - OHIO2100%222OHIO DEPARTMENT OF HEALTH LABORATORY2100%22MONROE COUNTY HOSPITAL2100%22RUSH UNIVERSITY MEDICAL CENTER LABORATORY2100%2RUSH UNIVERSITY MEDICAL CENTER LABORATORY2100%2ALABAMA DEPARTMENT OF PUBLIC HEALTH2100%2ADVENTHEALTH PEDIATRICS/LAKE MARY PEDS1150%2BAY CARE LAB SERVICES/ST. ANTHONY'S HOSPITAL2100%2PREMIER MEDICAL LABORATORY2100%2PREMIER MEDICAL LABORATORY2100%2				Ŧ	5570	
DORAL URGENT CARE 3 100% 3 ASCENSION ST. VINCENT'S PRIMARY CARE 3 100% 3 NORTH NAPLES HOSPITAL RESPIRATORY THERAPY DEPARTMENT 3 100% 3 ST LUKES HOSPITAL LABORATORY 2 1 33% 3 CALHOUN LIBERTY HOSPITAL 2 100% 2 2 LABCORP - OHIO 2 100% 2 2 OHIO DEPARTMENT OF HEALTH LABORATORY 2 100% 2 MONROE COUNTY HOSPITAL 2 100% 2 ATLANTIS URGENT CARE 2 100% 2 RUSH UNIVERSITY MEDICAL CENTER LABORATORY 2 100% 2 SH LAB 2 100% 2 2 ALABAMA DEPARTMENT OF PUBLIC HEALTH 2 100% 2 2 ALBABAMA DEPARTMENT OF PUBLIC HEALTH 2 100% 2 2 ALBABAMA DEPARTMENT OF PUBLIC HEALTH 2 100% 2 2 ADVENTHEALTH PEDIATRICS/LAKE MARY PEDS 1 1 50% 2 2 BAY CARE LAB SERVICES/ST. ANTHONYS HOSPITAL 2 100%			3	3	100%	
ASCENSION ST. VINCENT'S PRIMARY CARE 3 100% 3 NORTH NAPLES HOSPITAL RESPIRATORY THERAPY DEPARTMENT 3 100% 3 ST LUKES HOSPITAL LABORATORY 2 1 33% 33 CALHOUN LIBERTY HOSPITAL 2 100% 2 100% 2 LABCORP - OHIO 2 100% 2 100% 2 2 OHIO DEPARTMENT OF HEALTH LABORATORY 2 100% 2 2 100% 2 MONROE COUNTY HOSPITAL 2 100% 2 100% 2 <						
NORTH NAPLES HOSPITAL RESPIRATORY THERAPY DEPARTMENT 3 100% 3 ST LUKES HOSPITAL LABORATORY 2 1 33% 3 CALHOUN LIBERTY HOSPITAL 2 100% 2 2 100%						
ST LUKES HOSPITAL LABORATORY 2 1 33% 33 CALHOUN LIBERTY HOSPITAL 2 100% 2 LABCORP - OHIO 2 100% 2 OHIO DEPARTMENT OF HEALTH LABORATORY 2 2 100% 2 MONROE COUNTY HOSPITAL 2 100% 2 2 ATLANTIS URGENT CARE 2 100% 2 2 RUSH UNIVERSITY MEDICAL CENTER LABORATORY 2 100% 2 2 BFT LAB 2 100% 2						
CALHOUN LIBERTY HOSPITAL2100%2LABCORP - OHIO2100%2OHIO DEPARTMENT OF HEALTH LABORATORY22MONROE COUNTY HOSPITAL22ATLANTIS URGENT CARE2100%2RUSH UNIVERSITY MEDICAL CENTER LABORATORY2100%2BFT LAB2100%22ALABAMA DEPARTMENT OF PUBLIC HEALTH2100%2ADVENTHEALTH PEDIATRICS/LAKE MARY PEDS1150%2BAY CARE LAB SERVICES/ST. ANTHONY'S HOSPITAL2100%2PREMIER MEDICAL LABORATORY2100%2			2			
LABCORP - OHIO2100%2OHIO DEPARTMENT OF HEALTH LABORATORY222MONROE COUNTY HOSPITAL2100%2ATLANTIS URGENT CARE2100%2RUSH UNIVERSITY MEDICAL CENTER LABORATORY2100%2BFT LAB2100%22ALABAMA DEPARTMENT OF PUBLIC HEALTH2100%2AVENTHEALTH PEDIATRICS/LAKE MARY PEDS1150%2BAY CARE LAB SERVICES/ST. ANTHONY'S HOSPITAL2100%2PREMIER MEDICAL LABORATORY2100%2			_			
OHIO DEPARTMENT OF HEALTH LABORATORY22MONROE COUNTY HOSPITAL222ATLANTIS URGENT CARE2100%2RUSH UNIVERSITY MEDICAL CENTER LABORATORY2100%2BFT LAB2100%22ALABAMA DEPARTMENT OF PUBLIC HEALTH2100%2ADVENTHEALTH PEDIATRICS/LAKE MARY PEDS1150%2BAY CARE LAB SERVICES/ST. ANTHONY'S HOSPITAL2100%2PREMIER MEDICAL LABORATORY2100%2						2
MONROE COUNTY HOSPITAL222ATLANTIS URGENT CARE2100%2RUSH UNIVERSITY MEDICAL CENTER LABORATORY2100%2BFT LAB2100%22ALABAMA DEPARTMENT OF PUBLIC HEALTH2100%2ADVENTHEALTH PEDIATRICS/LAKE MARY PEDS1150%2BAY CARE LAB SERVICES/ST. ANTHONY'S HOSPITAL2100%2PREMIER MEDICAL LABORATORY2100%2			2	_		
ATLANTIS URGENT CARE 2 100% 2 RUSH UNIVERSITY MEDICAL CENTER LABORATORY 2 100% 2 100% 2 BFT LAB 2 100% 2 10% 2 100% 2 100% 2 10% 2 100% 2 10%						2
RUSH UNIVERSITY MEDICAL CENTER LABORATORY2100%2BFT LAB2100%2ALABAMA DEPARTMENT OF PUBLIC HEALTH2100%2ADVENTHEALTH PEDIATRICS/LAKE MARY PEDS1150%2KETTERING HEALTH2100%22BAY CARE LAB SERVICES/ST. ANTHONY'S HOSPITAL2100%2PREMIER MEDICAL LABORATORY2100%2			_	2	100%	
BFT LAB2100%2ALABAMA DEPARTMENT OF PUBLIC HEALTH2100%2ADVENTHEALTH PEDIATRICS/LAKE MARY PEDS1150%2KETTERING HEALTH2100%22BAY CARE LAB SERVICES/ST. ANTHONY'S HOSPITAL2100%2PREMIER MEDICAL LABORATORY2100%2	RUSH UNIVERSITY MEDICAL CENTER LABORATORY					2
ALABAMA DEPARTMENT OF PUBLIC HEALTH2100%2ADVENTHEALTH PEDIATRICS/LAKE MARY PEDS1150%2KETTERING HEALTH2100%22BAY CARE LAB SERVICES/ST. ANTHONY'S HOSPITAL2100%2PREMIER MEDICAL LABORATORY2100%2	BFT LAB					2
ADVENTHEALTH PEDIATRICS/LAKE MARY PEDS 1 1 50% 2 KETTERING HEALTH 2 100% 2 BAY CARE LAB SERVICES/ST. ANTHONY'S HOSPITAL 2 100% 2 PREMIER MEDICAL LABORATORY 2 100% 2	ALABAMA DEPARTMENT OF PUBLIC HEALTH			2	100%	2
KETTERING HEALTH2100%2BAY CARE LAB SERVICES/ST. ANTHONY'S HOSPITAL2100%2PREMIER MEDICAL LABORATORY2100%2	ADVENTHEALTH PEDIATRICS/LAKE MARY PEDS		1			2
BAY CARE LAB SERVICES/ST. ANTHONY'S HOSPITAL2100%2PREMIER MEDICAL LABORATORY2100%2	KETTERING HEALTH					2
PREMIER MEDICAL LABORATORY 2 100% 2	BAY CARE LAB SERVICES/ST. ANTHONY'S HOSPITAL			2		2
	PREMIER MEDICAL LABORATORY			2	100%	2
	ERIE COUNTY MEDICAL CTR CLINICAL LABS		2			2

Data through Aug 2, 2020 verified as of Aug 3, 2020 at 09:25 AM

Data in this report are provisional and subject to change.

Reporting lab	Inconclusive	Negative	Positive	Percent positive	Total
BIODESIX, INC.		2			2
ST PETERSBURG PEDIATRICS-EAST BAY			2	100%	2
MONTANA PUBLIC HEALTH LAB			2	100%	2
LABCORP - STUART		1	1	50%	2
GEISINGER MEDICAL CENTER		2			2
GUTHRIE MEDICAL GROUP LABORATORIES		2			2
BIRMINGHAM VAMC		1	1	50%	2
MADISON COUNTY MEMORIAL HOSP		1	1	50%	2
VIGILINT HEALTHCARE		1	1	50%	2
COASTAL LABORATORIES			2	100%	2
CONEMAUGH MEMORIAL MEDICAL CENTER		2			2
INTERNAL MEDICINE ASSOCIATES-DUNELLON			2	100%	2
CLINICAL PATHOLOGY LABS		1	1	50%	2
WOODHULL MEDICAL AND MENTAL HEALTH CTR		2			2
IOWA DEPARTMENT OF PUBLIC HEALTH			2	100%	2
QUEENS HOSPITAL CENTER		2			2
CORAL GABLES HOSPITAL			2	100%	2
AMERICAN MEDICAL LABORATORIES			2	100%	2
QUEST DIAGNOSITCS INCORPORATED			2	100%	2
EISENHOWER ARMY MEDICAL CENTER			2	100%	2
NEW YORK STATE ELR - GLENS FALLS HOSPITAL DEPARTMENT OF PATHOLOGY		2			2
CONNECTDX			2	100%	2
NEW YORK STATE DEPARTMENT OF HEALTH		1	1	50%	2
NEW YORK STATE ELR - BELLEVUE HOSPITAL CENTER DEPARTMENT		2			2
NEW YORK STATE ELR - AUBURN COMMUNITY HOSPITAL		2			2
ACADIAN DIAGNOSTIC LABORATORIES		2			2
LABCORP RARITAN		2			2
SCDHEC BUREAU OF LABORATORIES			2	100%	2
ADVANCED URGENT CARE CENTER OF THE UPPER KEYS			2	100%	2
HOME ACCESS HEALTH			2	100%	2
LEEESBURG REGIONAL MEDICAL CENTER		1	1	50%	2
MALABAR/ADVENT CENTRA CARE			2	100%	2
NEW YORK STATE ELR - COLUMBIA MEMORIAL HOSPITAL LABORATORY		2			2
NEW YORK STATE ELR - NEW YORK CITY DEPARTMENT OF HEALTH & MENTAL		2			2
AHSE ROP		2			2
ADVANCED MEDICAL CARE			2	100%	2
ST CHARLES HOSPITAL LABORATORY		2			2
PREMIER LABORATORY SERVICES, LLC			2	100%	2
ST. JOSEPH REGIONAL MEDICAL CENTER			2	100%	2
PPD			2	100%	2
ALVERNO CLINICAL LABORATORIES			2	100%	2
CENTRA CARE HUNTER'S CREEK			2	100%	2
JACKSON LABORATORY OF GENOMIC MEDICINE		2			2
CAPTAIN JAMES A. LOVELL FEDERAL HEALTHCARE CENTER			2	100%	2
NOVANT HEALTH INPATIENT CARE			2	100%	2
LABCORP PHOENIX			2	100%	2
DEACONESS HOSPITAL			2	100%	2

Data through Aug 2, 2020 verified as of Aug 3, 2020 at 09:25 AM

Data in this report are provisional and subject to change.

Reporting lab	Inconclusive	Negative	Positive	Percent positive	Total
MEMORIAL SLOAN KETTERING CANCER CENTER		1	1	50%	2
URGENT CARE TCMA			2	100%	2
MAYO			2	100%	2
NOVANT HEALTH GOHEALTH URGENT CARE-HARRISBURG			2	100%	2
FLORIDA HOSPITAL			2	100%	2
UNIVERSITY OF CHICAGO MEDICAL CENTER LAB			2	100%	2
THOMAS LANGLEY			2	100%	2
TREASURE COAST COMMUNITY HEALTH			2	100%	2
UNIVERSITY OF MIAMI			2	100%	2
OKLAHOMA STATE DEPARTMENT OF HEALTH-PUBLIC HEALTH LABORATORY			2	100%	2
GEORGIA DEPARTMENT OF PUBLIC HEALTH			2	100%	2
HEALTH FIRST IBM-UX			2	100%	2
COLLIER COUNTY HEALTH DEPT.			2	100%	2
MAILBOX DIAGNOSTICS		1	1	50%	2
VIRTUA MEMORIAL HOSPITAL BURLINGTON COUNTY			2	100%	2
TALLAHASSEE MEMORIAL HOSPITAL/MICROBIOLOGY LAB			2	100%	2
BAYFRONT HEALTH PUNTA GORDA			2	100%	2
IRL MARKET LAB ALACHUA		1	1	50%	2
AMMON LABS			2	100%	2
SOUTH GEORGIA MEDICAL CENTER			2	100%	2
WALGREENS #5317		2			2
UNIVERSITY HOSPITAL OF BROOKLYN		2			2
NEW YORK STATE ELR - NEW YORK PRESBYTERIAN-LOWER MANHATTAN		2			2
WHOLE CHILD PEDIATRICS			2	100%	2
NEW YORK STATE ELR - LONG ISLAND JEWISH VALLEY STREAM		2			2
Cleveland Clinic Weston			2	100%	2
GALEN BAYLOR EXTENSION		2			2
UNIVERSITY HOSPITAL			2	100%	2
BIO-TECH CLINICAL LABORATORIES			2	100%	2
AMEERAH LABS			2	100%	2
FCHC (OB)-DARWIN SQUARE CTR.			2	100%	2
DICKERT			2	100%	2
ALTRU DIAGNOSTICS INC			2	100%	2
OMNI			2	100%	2
BETH ISRAEL DEACONESS MEDICAL CENTER			2	100%	2
SARASOTA MEMORIAL MEDICAL URGENT CARE CENTER			2	100%	2
HEART OF FLORIDA HMA			2	100%	2
JOHN D. ARCHBOLD MEM. HOSPITAL			2	100%	2
SPARROW CENTRAL LAB			2	100%	2
JOHNSON CITY MEDICAL CENTER		1	1	50%	2
SHELBY BAPTIST MEDICAL CENTER			2	100%	2
LABCORP - LEESBURG			2	100%	2
OHIO STATE UNIVERSITY WEXNER MEDICAL CENTER			2	100%	2
SSM HEALTH ST LOUIS MICROBIOLOGY LABORATORY		1	1	50%	2
AMERICAN FAMILY CARE- ORANGE BEACH			2	100%	2
RICHMOND UNIVERSITY MEDICAL CENTER		1	1	50%	2
NEW HAMPSHIRE PUBLIC HEALTH LABORATORIES		2			2

Data through Aug 2, 2020 verified as of Aug 3, 2020 at 09:25 AM

Data in this report are provisional and subject to change.

Reporting lab	Inconclusive	Negative	Positive	Percent positive	Total
CELERION			2	100%	2
UK HEALTHCARE			2	100%	2
UC CORAL GABLES			2	100%	2
NEW HAMPSHIRE DEPARTMENT OF HEALTH AND HUMAN SERVICES		1	1	50%	2
FLORIDA CLINICAL LABORATORY INC			2	100%	2
SIGNATURE CARE PFLUGERVILLE			2	100%	2
FLORIDA HEALTH CARE PLANS			2	100%	2
HOUSTON HEALTH DEPARTMENT - BUREAU OF LABORATORY SERVICES			1	100%	1
BAPTIST HEALTH EXPRESS CARE AT KEY BISCAYNE			1	100%	1
LAKE MARY KIDS CENTRA CARE			1	100%	1
PEDIATRIC ASSOCIATES - JACKSONVILLE			1	100%	1
CALIFORNIA PUBLIC HEALTH LABORATORY			1	100%	1
BAYCARE MEDICAL GROUP			1	100%	1
NAVAL BRANCH MEDICAL CLINIC			1	100%	1
LATE HOURS URGENT CARE			1	100%	1
HARDIN MEMORIAL HOSPITAL - HEARTLAND PATHOLOGY CONSULTANTS			1	100%	1
HOLY NAME MEDICAL CENTER		1			1
HEALTH NETWORK LABORATORIES		1			1
BIOMERIEUX			1	100%	1
PHELPS HOSPITAL LABORATORY		1			1
FORT SANDERS REGIONAL LABORATORY		1			1
MIDMICHIGAN MEDICAL CENTER			1	100%	1
NORTH BROWARD MEDICAL CENTER			1	100%	1
ARNOLD PALMER HOSPITAL LABORATORY			1	100%	1
ADVANCED LABORATORY SERVICES			1	100%	1
LABCORP KANSAS CITY			1	100%	1
CFCH - FROSTPROOF			1	100%	1
ALLIANCE LABS @LRMC			1	100%	1
MEDRITE			1	100%	1
LAKEVIEW REGIONAL HOSPITAL			1	100%	1
ARKANSAS DEPARTMENT OF HEALTH			1	100%	1
MIAMI BEACH URGENT CARE			1	100%	1
PALM SPRINGS GENERAL HOSPITAL			1	100%	1
MAGNOLIA ADULT, LLC			1	100%	1
FLORIDA HOSPITAL ALTAMONTE			1	100%	1
DEPARTMENT OF HEALTH AND HUMAN SERVICES DIVISION OF BEHAVIORAL HEALTH		1			1
NORTHERN WESTCHESTER HOSPITAL LABORATORY		1			1
PRORENATA LABS			1	100%	1
NOT GIVEN			1	100%	1
MARCO ISLAND HOSPITAL INC D/B/A			1	100%	1
CELEBRATION HOSPITAL			1	100%	1
DSI LABORATORIES-NAPLES-7TH			1	100%	1
MUNSON MEDICAL CENTER			1	100%	1
UF KANAPAHA LAB BEAKER		1			1
THE UNIVERSITY OF VERMONT MEDICAL CENTER		1			1
		1			1
TMH PHYSICIAN PARTNERS - MONTICELLO					<u>ــــــــــــــــــــــــــــــــــــ</u>

Data through Aug 2, 2020 verified as of Aug 3, 2020 at 09:25 AM

Data in this report are provisional and subject to change.

Reporting lab	Inconclusive	Negative	Positive	Percent positive	Total
NEW YORK STATE ELR - ST BARNABAS HOSPITAL		1			1
UNK			1	100%	1
UNIVERSITY OF FLORIDA			1	100%	1
UNIVERSITY OF KANSAS MEDICAL CENTER			1	100%	1
HIGHLANDS CLINICAL LABORATORY			1	100%	1
ST JOSEPHS CHILDRENS HOSPITAL OUTREACH			1	100%	1
JOHN D. ARCHBOLD MEMORIAL HOSPITAL			1	100%	1
WEST VIRGINIA UNIVERSITY HOSPITALS			1	100%	1
KANSAS DEPARTMENT OF HEALTH			1	100%	1
ST.ELIZABETH HEALTH CENTER	1				1
EDGAR PRICE FAMILY & CHILDREN HEALTHCARE CENTER			1	100%	1
ST. JOSEPH'S HOSPITAL NORTH			1	100%	1
HARLEM HOSPITAL CENTER		1			1
FLORIDA HOSPITAL KISSIMMEE			1	100%	1
UTMB PATHOLOGY CLINICAL SERVICES LABORATORY			1	100%	1
BAPTIST ER TOWN CTR			1	100%	1
UNIVERSITY OF MISSOURI HEALTH CARE			1	100%	1
UNITED HEALTHCARE			1	100%	1
UNIVERSITY HOSPITALS OF CLEVELAND			1	100%	1
WELLNOW URGENT CARE		1			1
BAYONET POINT HOSPITAL LAB			1	100%	1
WATAUGA MEDICAL CENTER			1	100%	1
AZALEA HEALTH			1	100%	1
VIRACOR			1	100%	1
Viracor Eurofins			1	100%	1
VITAE DIAGNOSTICS			1	100%	1
VIDANT MEDICAL CENTER			1	100%	1
UT MEMPHIS UNIVERSITY HEALTH SERVICES			1	100%	1
VALLEY HOSPITAL MEDICAL CENTER		1			1
TRINITAS REGIONAL MEDICAL CENTER			1	100%	1
CAROLINAS HEALTHCARE SYSTEM LAB			1	100%	1
CBC LAB			1	100%	1
WILMINGTON VA MEDICAL CENTER			1	100%	1
CGH MEDICAL CENTER			1	100%	1
WEST KENDALL HOSPITAL			1	100%	1
COMPUNET CLINICAL LAB			1	100%	1
VRL EUROFINS			1	100%	1
US LABORATORIES			1	100%	1
UC SAN DIEGO HEALTH			1	100%	1
CQUENTIA NGS, LLC			1	100%	1
WEST PACIFIC MEDICAL LABORATORY			1	100%	1
MEMORIAL HERMANN CONSOLIDATED LABORATORY SERVICES			1	100%	1
WELLINGTON WEST 100176			1	100%	1
COLORADO DEPARTMENT OF HEALTH LABORATORY SERVICES DIVISION			1	100%	1
WASHINGTON STATE DEPARTMENT OF HEALTH PUBLIC HEALTH LABORATORIES			1	100%	1
EXCEL URGENT CARE OF NJ			1	100%	1
REGIONAL MEDICAL LABORATORY			1	100%	1

Data through Aug 2, 2020 verified as of Aug 3, 2020 at 09:25 AM

Data in this report are provisional and subject to change.

Reporting lab	Inconclusive	Negative	Positive	Percent positive	Total
QUEST DIAGNOSTICS-OCALA-SE 3RD		1			1
MEDICAL CLINIC OF HOUSTON			1	100%	1
MEDSTAR HARBOR HOSPITAL			1	100%	1
SEA LEVEL LABS			1	100%	1
DOCS URGENT CARE			1	100%	1
SANFORD SOUTH UNIVERSITY		1			1
REMISE OCCUPATIONAL HEALTH SOLUTIONS INC			1	100%	1
DOCTOR'S IN HOUSE LABORATORY			1	100%	1
UNIVERSITY LAB			1	100%	1
AFFILIATED LABORATORIES INC			1	100%	1
ALLIANCE LABORATORY SERVICES			1	100%	1
TIMPANOGOS REGIONAL HOSPITAL			1	100%	1
UAB			1	100%	1
ADVENTIST HINSDALE HOSPITAL LABORATORY			1	100%	1
MONTEFIORE NYACK HOSPITAL AFFILIATED LABORATORY		1			1
VERMONT DEPARTMENT OF HEALTH LABORATORY		1			1
VA GREATER LOS ANGELES HEALTH CARE SYSTEM			1	100%	1
VA HOSPITAL			1	100%	1
MINUTECLINIC DIAGNOSTIC			1	100%	1
BROOKSVILLE REGIONAL HOSPITAL			1	100%	1
SOUTHWEST FLORIDA DIVISION LAB			1	100%	1
SANFORD REGIONAL HOSPITAL WORTHINGTON		1			1
SENTARA NORFOLK GENERAL HOSPITAL CENTRAL LAB			1	100%	1
ТАМРА		1			1
BARDMOOR LABORATORY			1	100%	1
TAMIAMI LAB MILLENIUM			1	100%	1
OSWEGO HOSPITAL LABORATORY		1			1
STANLY REGIONAL MEDICAL CENTER			1	100%	1
ADVANCED URGENT CARE OF MARATHON			1	100%	1
LABCORP HOUSTON			1	100%	1
BAPTIST HEALTH MEDICAL CENTER			1	100%	1
BEAUFORT MEMORIAL			1	100%	1
BASCOM PALMER-MICRO LAB			1	100%	1
UCLA HEALTHCARE CLINICAL LABS			1	100%	1
WEST			1	100%	1
HAWAII DEPARTMENT OF HEALTH LAB			1	100%	1
WARD MEMORIAL HOSPITAL		1			1
VA OUT PATIENT CENTER			1	100%	1
HELIX DIAGNOSTICS			1	100%	1
COMMONWEALTH OF MASSACHUSETTS			1	100%	1
NEW YORK STATE ELR - ERIE COUNTY PUBLIC HEALTH CLINICAL		1			1
DERMDX, DIV OF AURORA DIAGNOSTICS/BERNHARDT LAB		1			1
NEW YORK CITY DEPARTMENT OF HEALTH			1	100%	1
DOCTORS CLINICAL LABORATORY, INC			1	100%	1
CHARLOTTE CHD PORT CHARLOTTE		1			1
SHARP MEMORIAL HOSPITAL MICROBIOLOGY DEPT			1	100%	1
BEAUMONT HOSPITAL, GROSSE POINTE			1	100%	1

Data through Aug 2, 2020 verified as of Aug 3, 2020 at 09:25 AM

Data in this report are provisional and subject to change.

Reporting lab	Inconclusive	Negative	Positive	Percent positive	Total
NORTH CAROLINA STATE LABORATORY OF PUBLIC HEALTH, SPECTRUM LAB NETWORK			1	100%	1
REFERENCE LABORATORY			1	100%	1
RIVERSIDE METHODIST HOSPITAL LAB			1	100%	1
URGENT CARE WEST CLINIC			1	100%	1
APS-SUMMIT CARE PHARMACY, LLC DBA OMNICARE		1			1
CAROMONT HEALTH			1	100%	1
UNITED CLINICAL LABORATORIES			1	100%	1
UNITED LABORATORY SERVICE			1	100%	1
JRS LABORATORY			1	100%	1
PERDIDO URGENT CARE			1	100%	1
PRISMA HEALTH TUOMEY LABORATORY			1	100%	1
ACCESS HEALTH CARE			1	100%	1
PEDIATRIC HEALTHCARE ALLIANCE			1	100%	1
ACCESSLAB		1			1
ST FRANCIS			1	100%	1
FHMG LAKE MARY PEDS			1	100%	1
SPECTOR SCIENTIFIC LAB			1	100%	1
NORTH RIVER FAMILY HEALTH CENTER			1	100%	1
FHMG-FLORIDA HOSPITAL MEDICAL GROUP			1	100%	1
ECLRS			1	100%	1
TIEHH BIOTERRORISM RESPONSE LAB			1	100%	1
TRUMAN MEDICAL CENTER - HOSPITAL HILL			1	100%	- 1
THE HEART HOSPITAL BAYLOR PLANO			1	100%	1
State Lab Unspecifd			1	100%	- 1
TEXAS DEPARTMENT OF STATE HEALTH SERVICES			1	100%	1
ELMHURST MEMORIAL HOSPITAL			1	100%	1
TANNER MEDICAL CENTER EAST AL		1	_		1
LEGACY LABORATORY SERVICES		_	1	100%	1
PRIMARY CARE OF THE TREASURE COAST			1	100%	1
SMITH KLINE			1	100%	1
PROGENESIS INC			1	100%	1
MARION COUNTY HEALTH DEPARTMENT			1	100%	1
MARYLAND DEPARTMENT OF HEALTH AND MENTAL HYGIENE			1	100%	1
MD NOW URGENT CARE CENTER INC.			1	100%	1
OHIO STATE UNIVERSITY MEDICAL CENTER			1	100%	1
ONEIDA HEALTHCARE CENTER		1	-	10070	1
MARINA DEL REY HOSPITAL LAB		Ŧ	1	100%	1
SUNY UPSTATE MEDICAL UNIVERSITY			1	100%	1
SMITH NORTHVIEW HOSPITAL LAB				100%	1
			1		
SHANDS AT LAKE SHORE LAB			1	100%	1
		A	1	100%	1
THE CHILDREN'S HOSPITAL OF PHILADELPHIA		1	1	1000/	1
LAKEWOOD RANCH ER 24/7			1	100%	1
SPRING HILL REGIONAL HOSPITAL			1	100%	1
SONIC REFERENCE LABORATORY			1	100%	1
LINCOLN DIAGNOSTIC LAB		1			1
LEGACY LABORATORY			1	100%	1

Data through Aug 2, 2020 verified as of Aug 3, 2020 at 09:25 AM

Data in this report are provisional and subject to change.

QUEST LR11INTERMOUNTAIN MEDICAL LABORATORY, INC.11INDRIN RIVER CLINICAL LABORATORY, INC.11NORTH SHORE HEMATOLOGY ONCOLOGY ASSOCIATES, PC11LABCORP CR'STAL RIVER110%MEDONE UNCERT CARE110%HEALTH ALLIANDE110%EXPRESS GENE MOLECULAR DIAGNOSTICS LABORATORY110%PERMONT HOSPITAL LAB110%PERMONT HOSPITAL LABORATORIES110%GENETRATI LABORATORIES110%GENETRATI LABORATORIES110%MORTH JEDEN HOSPITAL DUITH1010%MORTHAUSE HOSPITAL DUITH1010%MORTHAUSE HOSPITAL DUITH10%1MORTHAUSE HOMOSPITAL HOMOSPITAL10%1MORTHAUSE HOMOSPITAL HOMOSPITAL10%1MORTHAUSE HOMOSPITAL HOMOSPITAL10%1MORTHAUSE HOMOSPITAL HOMOSPITAL10%1MORTHAUSE HOMOSPITAL HOMOSPITAL10%1MORTHAUSE HOMOSPITAL HOMOSPITAL10%1MORTHAUSE HOMONTONE<	1
INDIAN RIVER CLINICAL LABORATORY, INC.1NORTH SHORE HEMATOLOGY-ONCOLOGY ASSOCIATES, PC1LABCORP-CRYSTAL RIVER1NORTH SHORE HEMATOLOGY-ONCOLOGY ASSOCIATES, PC1NEDONE URGERGT CARE1EXPRESS GENE MOLECULAR DIAGNOSTICS LABORATORY1PLEA.TH ALLIANCE1EXPRESS GENE MOLECULAR DIAGNOSTICS LABORATORY1PLEMONT HOSPITAL LAB0PECHELATL HABORATORIES1GRAND VIEW HOSPITAL LAB1GRAND VIEW HOSPITAL LABORATORIES1GRAND VIEW HOSPITAL DORNTORIES1MERCY HEALTH-MUSKEGON1NORTHSIDE HOSPITAL UNIVERSITY MEDICAL CENTER1NORTHWEST FL, COMM HOSP1NORTHWESTERN MEMORIAL HOSPITAL100%LOURDE HOSPITAI100%NORTHWESTERN MEMORIAL HOSPITAL100%NORTHWESTERN MEMORIAL HOSPITAL100%LOURDER LELR - MONTEFIORE MEDICAL CENTER1NORTHWESTERN MEMORIAL HOSPITAL100%LOURDER METERNISE1LOURDER METERNISE1NORTHWESTERN MEMORIAL HOSPITAL1NORTHWESTERN MEMORIAL HOSPITAL1LOURDER METERNISE1LOURDER METERNISE1NORTHWESTERN MEMORIAL HOSPITAL1NORTHWESTERN MEMORIAL HOSPITAL1NORTHWESTERNISTICH HEALTH AND SENIOR SERVICES - STATE PH LAB1JOHN HOPKINS MEDICAL LABORATORIES1SCHIPPS CLINIC MEDICAL LABORATORIES1JOHN HOPKINS MEDICAL LABORATORIES1JOHN HOPKINS MEDICAL LABORATORIES1	
NORTH SHORE HEMATOLOGY-ONCOLOGY ASSOCIATES, PC11LABCORP CRYSTAL RIVER110%MEDONE URGENT CARE110%EXPRESS GENE MOLECULAR DIAGNOSTICS LABORATORY110%EXPRESS GENE MOLECULAR DIAGNOSTICS LABORATORY110%PEACHEALTH LABORATORIES110%GENAD VIEW HOSPITAL110%GENAD VIEW HOSPITAL110%GENETRAIT LABORATORIES110%GENETRAIT LABORATORIES110%NORTHSDE HOSPITAL DULUTH110%NORTHWESTERN MEMORIAL HOSPITAL110%NORTHWESTERN MEMORIAL HOSPITAL110%Lourdes Hospital110%NORTHWESTERN MEMORIAL HOSPITAL110%NEW YORK STATE ELR - MONTEFICE ALE CENTER110%MESOURI DEPARTMENT OF HEALTH AND SENIOR SERVICES - STATE PH LAB110%MISSOURI DEPARTMENT OF HEALTH AND SENIOR SERVICES - STATE PH LAB110%JOHN HOPKINS MEDICAL LABORATORIES110%1JOHN HOPKINS MEDICAL LABORATORIES110%1JOHN HOPKINS MEDICAL LABORATORIES110%1JOHN HOPKINS MEDICAL LABORATORIES110%1	1
LABCORP.CRYSTAL RIVER1100%MEDONE URGENT CARE1100%HEALTH ALLIANCE1100%EXPRESS GENE MOLECULAR DIAGNOSTICS LABORATORY1100%PIEDMONT HOSPITAL LAB1100%PEACHEALTH LABORATORIES1100%GENE MOLECULAR DIAGNOSTICS LABORATORY1100%PEACHEALTH LABORATORIES1100%CRAND VIEW HOSPITAL LAB1100%GENETRAIT LABORATORIES1100%NORTHSIDE HOSPITAL DULTH1100%MERCY HEALTH-MUSKEGON1100%NORTHWEST FL COMM HOSP1100%NORTHWEST FL COMM HOSP1100%NEDICAL CENTER INTERPRISE1100%MEDICAL CENTER ENTERPRISE1100%MISDURI DEPARTMENT OF HEALTH AND SENOR SERVICES - STATE PH LAB1ILBCORP LADY LABC1100%SACRED HEART MEDICAL LABORATORIES1100%SACRED HEART MEDICAL LABORATORIES1100%JOHN OFKINS MEDICAL LABORATORIES1100%<	1
MEDONE URGENT CARE1100%HEALTH ALLIANCE1100%EXPRESS GENE MOLECULUR DIAGNOSTICS LABORATORY1100%PIEDMONT HOSPITAL LAB1100%PECHELATI LABORATORIES1100%GRAND VIEW HOSPITAL LABORATORIES1100%GENETRAI LABORATORIES1100%GENETRAI LABORATORIES1100%NORTHUSSIDE HOSPITAL DULUTH1100%NORTHUSSIDE HOSPITAL DULUTH1100%NORTHUSSITE FL COMM HOSP1100%NORTHUSSTERN MEMORIAL HOSPITAL1100%NORTHUSSTERN MEMORIAL MOSP1100%NEW YORK STATE ELF. MONTEFIORE MEDICAL CENTER LABORATORIES - WEILER1100%NEW YORK STATE ELF. MONTEFIORE MEDICAL CENTER LABORATORIES - WEILER1100%MEDICAL CENTER ENTERPRISE1100%1MEDICAL CENTER ENTERPRISE1100%MISLOURI DEPARTMENT OF HEALTH AND SENIOR SERVICES - STATE PH LAB1100%JOHN HOPKINS MEDICAL LABORATORIES1100%JOHN HOPKINS MEDICAL LABORATORIES1100%JOHN HOPKINS MEDICAL LABORATORIES1100%JOHN HOPKINS MEDICAL LABORATORIES1100%<	1
HEALTH ALLIANCE110%EXPRESS GENE MOLECULAR DIAGNOSTICS LABORATORY110%PIEDMONT HOSPITAL LAB110%PEACHEALTH LABORATORIES110%GRAND VIEW HOSPITAL110%GENETRAIT LABORATORIES110%GENETRAIT LABORATORIES110%NORTHSDIE HOSPITAL DUILTH110%NORTHWEST FL COMM HOSP11NORTHWEST FLE COMM HOSPITAL110%NORTHWEST FLE NOMTFFIORE MEDICAL CENTER110%NORTHWEST FLE NOMTFFIORE MEDICAL CENTER110%NEW YORK STATE ELF. MONTFFIORE MEDICAL CENTER LABORATORIES - WEILER110%NUMDER STATE ELF. MONTFFIORE MEDICAL CENTER LABORATORIES - WEILER110%MEDICAL CENTER ENTERPRISE110%10%MISCURI DEPARTMENT OF HEALTH AND SENIOR SERVICES - STATE PH LAB11JOHN HOPKINS MEDICAL LABORATORIES1110%JOHN HOPKINS MEDICAL LABORATORIES1110%JUNIC CEOUNTY HEALTH HABS111JOHNS HOPKINS MEDICAL LABORATORIES1110%JUNIC MEDICAL LABORATORIES111SACRED HEART MEDICAL LABORATORIES111JUNIC CEOUNTY HEALTH HABS <td< td=""><td>1</td></td<>	1
EXPRESS GENE MOLECULAR DIAGNOSTICS LABORATORY 1 100% PIEDMONT HOSPITAL LAB 1 100% PEACHEALTH LABORATORIES 1 100% GRAND VIEW HOSPITAL 1 00% GENETRAIT LABORATORIES 1 100% GENETRAIT LABORATORIES 1 00% NORTHSIDE HOSPITAL 1 00% MERCY HEALTH-MUSKEGON 1 100% NORTHWEST FL COMM HOSP 1 100% Lourdes Hospital 1 100% Lourdes Hospital 1 100% Lourdes Hospital	1
PIEDMONT HOSPITAL LAB110%PEACHEALTH LABORATORIES1GRAND VIEW HOSPITAL110%GENETRAIT LABORATORIES110%GENETRAIT LABORATORIES110%MERCY HEALTH-MUSKEGON110%NORTHSUBE HOSPITAL DULUTH110%NORTHSUBE HOSPITAL DULUTH110%NORTHWEST FL COMM HOSP11NORTHWESTERN MEMORIAL HOSPITAL110%NORTHWESTERN MEMORIAL HOSPITAL110%MEMORIAL HEALTH UNIVERSITY MEDICAL CENTER110%NUM YORK STATE ELR - MONTEFIORE MEDICAL CENTER LABORATORIES - WEILER110%Lourdes Hospital110%110%MESOURI DEPARTMENT OF HEALTH AND SENIOR SERVICES - STATE PH LAB1110%MISSOURI DEPARTMENT OF HEALTH AND SENIOR SERVICES - STATE PH LAB1110%JOHN HOPKINS MEDICAL LABORATORIES110%110%JOHN HOPKINS MEDICAL LABORATORIES110%1110%JOHN HOPKINS MEDICAL LABORATORIES110%1110%JOHN HOPKINS MEDICAL LABORATORIES110%1	1
PEACHEALTH LABORATORIES1GRAND VIEW HOSPITAL1100%GENETRAIT LABORATORIES1100%NORTHSIDE HOSPITAL DULUTH1100%MERCY HEALTH-MUSKEGON1100%NORTHWESTERN MEMORIAL HOSPITAL1100%NORTHWESTERN MEMORIAL HOSPITAL1100%NORTHWESTERN MEMORIAL HOSPITAL1100%MEROY HEALTH UNIVERSITY MEDICAL CENTER11NOWY ORK STATE ELR - MONTEFIORE MEDICAL CENTER LABORATORIES - WEILER1100%Lourdes Hospital1100%100%MEDICAL CENTER ENTERPRISE1100%100%MEDICAL CENTER ENTERPRISE1100%100%MEDICAL CENTER ENTERPRISE1100%100%MEDICAL CENTER ENTERPRISE1100%100%MISSOURI DEPARTMENT OF HEALTH AND SENIOR SERVICES - STATE PH LAB1100%JOHN HOPKINS MEDICAL LABORATORIES1100%100%JOHN HOPKINS MEDICAL LABORATORIES1100%100%JOHN HOPKINS MEDICAL LABORATORIES1100%100%LABCORP - LADY LAKE1100%100%100%JOHN HOPKINS MEDICAL LABORATORIES1100%100%LIABCORP - DAYTONA BEACH1100%100%JOHNS HOPKINS MEDICAL LABORATORIES1100%10%LILINDIS DEPT OF PUBLIC HEALTH LABS1100%10%JOHNS HOPKINS MEDICAL LABORATORIES1100%10%JILINDIS DEPT OF PUBLIC HEALTH LABS110% <td< td=""><td>1</td></td<>	1
GRAND VIEW HOSPITAL 1 10% GENETRAIT LABORATORIES 1 10% NORTHISIDE HOSPITAL DULUTH 1 10% MERCY HEALTH-MUSKEGON 1 10% NORTHWEST FL COMM HOSP 1 10% NORTHWEST FL COMM HOSP 1 10% NORTHWEST FL COMM HOSP 1 10% NORTHWEST FL COMM HOSPITAL 10% 10% NEWORIAL HEALTH UNIVERSITY MEDICAL CENTER 1 10% Lourdes Hospital 1 10% 10% NEW YORK STATE ELR - MONTEFIORE MEDICAL CENTER LABORATORIES - WEILER 1 10% Lourdes Hospital 1 10% 10% MEDICAL CENTER ENTERPRISE 1 10% 10% MISLAB 1 10% 10% 10% JOHN HOPKINS MEDICAL LABORATORIES 1 10% 10% 10% SACRED F LADY LAKE 1 10% <td< td=""><td>1</td></td<>	1
GENETRAIT LABORATORIES 1 00% NORTHSIDE HOSPITAL DULUTH 1 00% MERCY HEALTH-MUSKEGON 1 10% NORTHWEST FL COMM HOSP 1 00% NORTHWESTERN MEMORIAL HOSPITAL 1 00% NORTHWESTERN MEMORIAL HOSPITAL 1 00% MEMORIAL HEALTH UNIVERSITY MEDICAL CENTER 1 00% Lourdes Hospital 1 00% NORTHWESTER ENREPRISE 1 00% Lourdes Hospital 1 00% MESOURI DEPARTMENT OF HEALTH AND SENIOR SERVICES - STATE PH LAB 1 00% MISSOURI DEPARTMENT OF HEALTH AND SENIOR SERVICES - STATE PH LAB 1 00% JOHN HOPKINS MEDICAL LABORATORIES 1 00% SCRIPPS CLINIC MEDICAL LABORATORIES 1 00% JOHN HOPKINS MEDICAL LABORATORIES 1 00% JOHNS HOPKINS MEDICAL LABORATORIES 1	1
NORTHSIDE HOSPITAL DULUTH 1 100% MERCY HEALTH-MUSKEGON 1 100% NORTHWEST FL COMM HOSP 1 100% NORTHWESTERN MEMORIAL HOSPITAL 1 100% MEMORIAL HEALTH UNIVERSITY MEDICAL CENTER 1 100% NEW YORK STATE ELR - MONTEFIORE MEDICAL CENTER LABORATORIES - WEILER 1 100% Lourdes Hospital 1 100% NEW YORK STATE ELR - MONTEFIORE MEDICAL CENTER LABORATORIES - WEILER 1 100% Lourdes Hospital 1 100% 1 100% MEDICAL CENTER ENTERPRISE 1 100% 1 100% 1 100% MISSOURI DEPARTIMENT OF HEALTH AND SENIOR SERVICES - STATE PH LAB 1 1 100% 1 <	1
MERCY HEALTH-MUSKEGON1110%NORTHWEST FL COMM HOSP1100%NORTHWESTERN MEMORIAL HOSPITAL1100%MEMORIAL HEALTH UNIVERSITY MEDICAL CENTER1100%NEW YORK STATE ELR - MONTEFIORE MEDICAL CENTER LABORATORIES - WEILER1100%Lourdes Hospital1100%1100%MEDICAL CENTER RIPRISE1100%11100%MEDICAL CENTER RIPRISE1100%111 </td <td>1</td>	1
NORTHWEST FL COMM HOSP 1 100% NORTHWESTERN MEMORIAL HOSPITAL 1 100% MEMORIAL HEALTH UNIVERSITY MEDICAL CENTER 1 100% NEW YORK STATE ELR - MONTEFIORE MEDICAL CENTER LABORATORIES - WEILER 1 100% Lourdes Hospital 1 100% MEDICAL CENTER ENTERPRISE 1 100% MCH PHYSICIANS GROUP 1 100% MISSOURI DEPARTMENT OF HEALTH AND SENIOR SERVICES - STATE PH LAB 1 1 MISSOURI DEPARTMENT OF HEALTH AND SENIOR SERVICES - STATE PH LAB 1 1 MISSOURI DEPARTMENT OF HEALTH AND SENIOR SERVICES - STATE PH LAB 1 1 JOHN HOPKINS MEDICAL LABORATORIES 1 100% JOHN HOPKINS MEDICAL LABORATORIES 1 100% SACRED HEART MEDICAL LABORATORIES 1 100% JOHNS HOPKINS MEDICAL LABORATORIES 1 100% JOHNS HOPKINS MEDICAL LABORATORIES 1 100% JOHNS HOPKINS MEDICAL LABORATORIES 1 100% JULINO'S DEPT OF PUBLIC HEALTH LABS 1 100% ST. LUCKE ONDY HEALTH LABS 1 100% ST. LUCKE ONDY HEALTH DEPARTMENT 1 <td>1</td>	1
NORTHWESTERN MEMORIAL HOSPITAL 1 100% MEMORIAL HEALTH UNIVERSITY MEDICAL CENTER 1 100% NEW YORK STATE ELR - MONTEFIORE MEDICAL CENTER LABORATORIES - WEILER 1 100% Lourdes Hospital 1 100% MEDICAL CENTER ENTERPRISE 1 100% MCH PHYSICIANS GROUP 1 100% MISSOURI DEPARTMENT OF HEALTH AND SENIOR SERVICES - STATE PH LAB 1 1 MHS LAB 1 1 100% JOHN HOPKINS MEDICAL LABORATORIES 1 100% 1 SCRIPPS CLINIC MEDICAL LABORATORIES 1 100% 1 100% JOHN HOPKINS MEDICAL LABORATORIES 1 100% 1 100% SACRED HEART MEDICAL LABORATORIES 1 100% 1 100% JOHN HOPKINS MEDICAL LABORATORIES 1 100% 1 100% SACRED HEART MEDICAL LABORATORIES 1 100% 1 100% ILLINOIS DEPT OF PUBLIC HEALTH LABS 1 100% 1 100% 1 100% 1 100% 1 100% 1 100% 1 10% 1	1
MEMORIAL HEALTH UNIVERSITY MEDICAL CENTER 1 100% NEW YORK STATE ELR - MONTEFIORE MEDICAL CENTER LABORATORIES - WEILER 1 100% Lourdes Hospital 1 100% MEDICAL CENTER ENTERPRISE 1 100% MCH PHYSICIANS GROUP 1 100% MISSOURI DEPARTMENT OF HEALTH AND SENIOR SERVICES - STATE PH LAB 1	1
NEW YORK STATE ELR - MONTEFIORE MEDICAL CENTER LABORATORIES - WEILER 1 100% Lourdes Hospital 1 100% MEDICAL CENTER ENTERPRISE 1 100% MCH PHYSICIANS GROUP 1 100% MISSOURI DEPARTMENT OF HEALTH AND SENIOR SERVICES - STATE PH LAB 1	1
Lourdes Hospital 1 100% MEDICAL CENTER ENTERPRISE 1 100% MCH PHYSICIANS GROUP 1 100% MISSOURI DEPARTMENT OF HEALTH AND SENIOR SERVICES - STATE PH LAB 1 1 MHS LAB 1 100% JOHN HOPKINS MEDICAL LABORATORIES 1 100% JOHN HOPKINS MEDICAL LABORATORIES 1 100% SCRIPPS CLINIC MEDICAL CABORATORIES 1 100% SACRED HEART MEDICAL LABORATORIES 1 100% SACRED HEART MEDICAL LABORATORIES 1 100% ILBCORP - DAYTONA BEACH 1 100% JOHNS HOPKINS MEDICAL LABORATORIES 1 100% ILLINOIS DEPT OF PUBLIC HEALTH LABS 1 100% ST. LUCIE COUNTY HEALTH DEPARTMENT 1 100% ST. LUKE'S HOSPITAL - BETHLEHEM CAMPUS 1 100% FLORIDA DEPARTMENT OF HEALTH IN MIAMI DADE COUNTY 1 100% HARTFORD HOSPITAL ANCILLARY LAB 1 100%	1
MEDICAL CENTER ENTERPRISE 1 100% MCH PHYSICIANS GROUP 1 100% MISSOURI DEPARTMENT OF HEALTH AND SENIOR SERVICES - STATE PH LAB 1 1 MHS LAB 1 1 100% LABCORP - LADY LAKE 1 100% 1 100% JOHN HOPKINS MEDICAL LABORATORIES 1 100% 1 100% SCRIPPS CLINIC MEDICAL CABORATORIES 1 100% 1 100% SACRED HEART MEDICAL GROUP 1 1 100% 1 100% LABCORP - DAYTONA BEACH 1 1 100% 1 100% 1 100% 1 100% 1 100% 1 100% 1 100% 1 100% 1 100% 1 100% 1 100% 1 100% 1 100% 1 100% 1 100% 1 10% 1 10% 1 10% 1 10% 1 10% 1 10% 1 10% 1 10% 1 10% 1 10% 1 10% 1 10% <td>1</td>	1
MCH PHYSICIANS GROUP 1 100% MISSOURI DEPARTMENT OF HEALTH AND SENIOR SERVICES - STATE PH LAB 1	1
MISSOURI DEPARTMENT OF HEALTH AND SENIOR SERVICES - STATE PH LAB1MHS LAB1LABCORP - LADY LAKE1JOHN HOPKINS MEDICAL LABORATORIES1SCRIPPS CLINIC MEDICAL1SCRIPPS CLINIC MEDICAL GROUP1LABCORP - DAYTONA BEACH1JOHNS HOPKINS MEDICAL LABORATORIES1JOHNS HOPKINS MEDICAL LABORATORIES1ILLINOIS DEPT OF PUBLIC HEALTH LABS1ST. LUCIE COUNTY HEALTH DEPARTMENT1ST. LUKE'S HOSPITAL - BETHLEHEM CAMPUS1FLORIDA DEPARTMENT OF HEALTH IN MIAMI DADE COUNTY1HARTFORD HOSPITAL ANCILLARY LAB1GENETIC ASSAYS INC1MISSOURI CASSAYS INC1MISSOURI DEPARTMENT1MISSOURI CASSAYS INC1MISSOURI CASSAYS INC1MISSOURI CASSAYS INC1MISSOURI CASSAYS INC1	1
MHS LAB 1 LABCORP - LADY LAKE 1 JOHN HOPKINS MEDICAL LABORATORIES 1 SCRIPPS CLINIC MEDICAL 1 SCRIPPS CLINIC MEDICAL GROUP 1 SACRED HEART MEDICAL GROUP 1 LABCORP - DAYTONA BEACH 1 JOHNS HOPKINS MEDICAL LABORATORIES 1 JOHNS HOPKINS MEDICAL LABORATORIES 1 JOHNS HOPKINS MEDICAL LABORATORIES 1 JULINOIS DEPT OF PUBLIC HEALTH LABS 1 ST. LUCIE COUNTY HEALTH DEPARTMENT 1 ST. LUCIE COUNTY HEALTH DEPARTMENT 1 ST. LUKE'S HOSPITAL - BETHLEHEM CAMPUS 1 FLORIDA DEPARTMENT OF HEALTH IN MIAMI DADE COUNTY 1 1 HARTFORD HOSPITAL ANCILLARY LAB 1 100%	1
LABCORP - LADY LAKE1100%JOHN HOPKINS MEDICAL LABORATORIES11SCRIPPS CLINIC MEDICAL1100%SACRED HEART MEDICAL GROUP1100%LABCORP - DAYTONA BEACH1100%JOHNS HOPKINS MEDICAL LABORATORIES1100%ILLINOIS DEPT OF PUBLIC HEALTH LABS1100%ST. LUCIE COUNTY HEALTH DEPARTMENT1100%ST. LUKE'S HOSPITAL - BETHLEHEM CAMPUS1100%HARTFORD HOSPITAL ANCILLARY LAB1100%GENETIC ASSAYS INC1100%	1
JOHN HOPKINS MEDICAL LABORATORIES1SCRIPPS CLINIC MEDICAL1100%SACRED HEART MEDICAL GROUP1100%LABCORP - DAYTONA BEACH1100%JOHNS HOPKINS MEDICAL LABORATORIES1100%ILLINOIS DEPT OF PUBLIC HEALTH LABS1100%ST. LUCIE COUNTY HEALTH DEPARTMENT1*********************************	1
SCRIPPS CLINIC MEDICAL1100%SACRED HEART MEDICAL GROUP1100%LABCORP - DAYTONA BEACH1100%JOHNS HOPKINS MEDICAL LABORATORIES1100%ILLINOIS DEPT OF PUBLIC HEALTH LABS1100%ST. LUCIE COUNTY HEALTH DEPARTMENT1100%ST. LUKE'S HOSPITAL - BETHLEHEM CAMPUS1	1
SACRED HEART MEDICAL GROUP1100%LABCORP - DAYTONA BEACH1100%JOHNS HOPKINS MEDICAL LABORATORIES1100%ILLINOIS DEPT OF PUBLIC HEALTH LABS1100%ST. LUCIE COUNTY HEALTH DEPARTMENT1	1
LABCORP - DAYTONA BEACH1100%JOHNS HOPKINS MEDICAL LABORATORIES1100%ILLINOIS DEPT OF PUBLIC HEALTH LABS1100%ST. LUCIE COUNTY HEALTH DEPARTMENT1	1
JOHNS HOPKINS MEDICAL LABORATORIES1100%ILLINOIS DEPT OF PUBLIC HEALTH LABS1100%ST. LUCIE COUNTY HEALTH DEPARTMENT1	1
ILLINOIS DEPT OF PUBLIC HEALTH LABS1100%ST. LUCIE COUNTY HEALTH DEPARTMENT11ST. LUKE'S HOSPITAL - BETHLEHEM CAMPUS11FLORIDA DEPARTMENT OF HEALTH IN MIAMI DADE COUNTY1100%HARTFORD HOSPITAL ANCILLARY LAB1100%GENETIC ASSAYS INC1100%	1
ST. LUCIE COUNTY HEALTH DEPARTMENT1ST. LUKE'S HOSPITAL - BETHLEHEM CAMPUS1FLORIDA DEPARTMENT OF HEALTH IN MIAMI DADE COUNTY1HARTFORD HOSPITAL ANCILLARY LAB1GENETIC ASSAYS INC1	1
ST. LUKE'S HOSPITAL - BETHLEHEM CAMPUS1FLORIDA DEPARTMENT OF HEALTH IN MIAMI DADE COUNTY1HARTFORD HOSPITAL ANCILLARY LAB1GENETIC ASSAYS INC1100%	1
FLORIDA DEPARTMENT OF HEALTH IN MIAMI DADE COUNTY1100%HARTFORD HOSPITAL ANCILLARY LAB11GENETIC ASSAYS INC1100%	1
HARTFORD HOSPITAL ANCILLARY LAB1GENETIC ASSAYS INC1100%	1
GENETIC ASSAYS INC 1 100%	1
	1
PALM BEACH COUNTY HEALTH DEPARTMENT LABORATORY	1
	1
PARKWAY REGIONAL MEDICAL CENTER LAB 1 100%	1
RIVERVIEW REGIONAL MEDICAL CENTER 1	1
SKY RIDGE MEDICAL CENTER - MICRO 1 100%	1
OHIO DEPARTMENT OF HEALTH 1 100%	1
AFC URGENT CARE 1 100%	1
LABCORP LAFAYETTE 1	1
LABCORP - HOLLYWOOD 1 100%	1
LABCORP SOUTH CHARLESTON 1 100%	1
UNKNOWN - MI 100%	1
ACCESS HEALTH CARE PHYSICIANS 1 100%	1
BERKSHIRE MEDICAL CENTER 1 100%	1

Data through Aug 2, 2020 verified as of Aug 3, 2020 at 09:25 AM

Data in this report are provisional and subject to change.

Reporting lab	Inconclusive	Negative	Positive	Percent positive	Total
AMD			1	100%	1
TUFTS MEDICAL CENTER			1	100%	1
TPCA CLINICAL LABORATORIES		1			1
BMC/JACSONVILLE		1			1
WILLIAM A HINTON STATE LABORATORY INSTITUTE			1	100%	1
LABCORP-PORT ST.LUCIE		1			1
INTERMOUNTAIN CENTRAL LAB			1	100%	1
LAB CORP PHOENIX			1	100%	1
RIVIERA BEACH HEALTH CENTER LAB			1	100%	1
LABCORP - ORLANDO		1			1
FALMOUTH BY THE SEA			1	100%	1
DUKE HEALTH REGIONAL HOSPITAL			1	100%	1
WOLFSON (USE BAPTIST)			1	100%	1
SUNY AT STONY BROOK			1	100%	1
UW HOSPITAL AND CLINICS			1	100%	1
YORK HOSPITAL - LABORATORY			1	100%	1
ROBERT WOOD JOHNSON HOSPITAL			1	100%	1
ST VINCENT'S CHILTON		1			1
CENTRA CARE – LAKE NONA			1	100%	1
DHEC - S.C PUBLIC HEALTH LAB			1	100%	1
CLEVELAND CLINIC OHIO LABORATORIES			1	100%	1
ST. MARY MEDICAL CENTER		1			1
DOCTOR'S WALK-IN CLINIC / QUEST DIAGNOSTICS			1	100%	1
DALLAS MEDICAL CENTER			1	100%	1
SOUTHWEST REGIONAL PCR LABORATORY			1	100%	1
SEMINOLE COUNTY HEALTH DEPARTMENT			1	100%	1
MEDICAL ARTS LABORATORY			1	100%	1
LOYOLA UNIVERSITY MEDICAL CENTER LABORATORY			1	100%	1
ORMC-ARDEN/EOI			1	100%	1
LEESBURG FAMILY MEDICINE		1			1
BIODORON LABORATORIES			1	100%	1
CHATSWORTH ASSISTED LIVING COMMUNITY AT PGA NATIONAL			1	100%	1
ONSLOW MEMORIAL HOSPITAL LABORATORY		1			1
KENTUCKY CABINET FOR HEALTH AND FAMILY SERVICES			1	100%	1
JEFFERSON COUNTY HEALTH DEPARTMENT-MONTICELLO		1			1
KETTERING MEDICAL CENTER			1	100%	1
Mt Sinai Aventura			1	100%	1
MID FLORIDA CLINICAL LABORATORY			1	100%	1
MONTANA DEPARTMENT OF PUBLIC HEALTH & HUMAN SERVICES			1	100%	1
QUEST - HOUSTON LAB			1	100%	1
NEBRASKA MEDICAL CENTER			1	100%	1
HANCOCK REGIONAL HOSPITAL		1			1
MINUTECLINIC DIAGNOSTIC OF TEXAS, LLC		1			1
NAVAL HOSPITAL OF JACKSONVILLE			1	100%	1
BLOUNT MEMORIAL HOSPITAL		1			1
BLOOD SYSTEMS LABORATORIES			1	100%	1

Data through Aug 2, 2020 verified as of Aug 3, 2020 at 09:25 AM

Data in this report are provisional and subject to change.

Reporting lab	Inconclusive	Negative	Positive	Percent positive	Total
CONEY ISLAND HOSPITAL		1			1
CITRUS PARK			1	100%	1
MINUTECLINIC DIAGNOSTIC OF RHODE ISLAND, LLC #1544		1			1
BAYCARE OUTREACH LAB			1	100%	1
BAYCARE ALLIANT HOSPITAL			1	100%	1
BAYLOR COLLEGE OF MEDICINE			1	100%	1
BEEBE MEDICAL CENTER LABORATORY		1			1
BAYLOR ESOTERIC AND MOLECULAR LAB			1	100%	1
LabCorp L#09258090 M#09258105			1	100%	1
JOHNS HOPKINS MEDICAL LABS			1	100%	1
ACL LABORATORIES INDUSTRIAL TOXICOLOGY			1	100%	1
AIM LABORATORIES			1	100%	1
ADVANCED MEDICAL LABORATORIES (AML)			1	100%	1
GIFFORD MEMORIAL HOSPITAL		1			1
DELAWARE DIAGNOSTICS LABS			1	100%	1
SOUTHEAST GEORGIA HEALTH SYSTEM			1	100%	1
FLORIDA CLINICAL LABORATORY - BIOREFERENCE LABORATORIES			1	100%	1
FLORIDA HOSPITAL LAB			1	100%	1
FLORIDA DEPARTMENT OF HEALTH PALM BEACH COUNTY			1	100%	1
Total	22,078	4,263,794	622,594	13%	4,908,466